REVISIONS							
REV	DESCRIPTION	DATE	APPROVED				

NOTES:

- 1) THE PRODUCT SHOWN HEREIN IS DESIGNED AND MANUFACTURED TO COMPLY WITH REQUIREMENTS OF THE 2006 IBC AND THE 2006 IRC WITH STATE OF TEXAS MODIFICATIONS AND WITH THE 2009 IBC, 2009 IRC, 2012 IBC, 2012 IRC, 2015 IBC AND 2015 IRC.
- 2) WOOD FRAMING TO BE DESIGNED AND ANCHORED TO PROPERLY TRANSFER ALL LOADS TO STRUCTURE. FRAMING IS THE RESPONSIBILITY OF THE ARCHITECT OR ENGINEER OF RECORD.
- 3) ALLOWABLE STRESS INCREASE OF 1/3 WAS NOT USED IN THE DESIGN OF THE PRODUCT SHOWN HEREIN. WIND LOAD DURATION FACTOR Cd=1.6 WAS USED FOR WOOD ANCHOR CALCULATIONS.
- 4) APPROVED IMPACT PROTECTIVE SYSTEM IS NOT REQUIRED FOR THIS PRODUCT IN WIND BORNE DEBRIS REGIONS UP TO WIND ZONE 3.
- 5) DESIGN PRESSURE AND INSTALLATION DETAILS SHOWN IN THIS DOCUMENT APPLY ONLY TO MULLION. WINDOWS MUST BE APPROVED UNDER SEPARATE APPROVAL.
- 6) SINGLE WINDOWS TO BE MULLED ARE NOT LIMITED TO THOSE SHOWN IN THIS DRAWING. WINDOWS MUST BE MANUFACTURED BY MI WINDOWS AND DOORS, INC.
- 7) DESIGN PRESSURE OF MULLED UNIT SHALL BE CONTROLLED BY THE LESSER DESIGN PRESSURE OF THE MULLION OR THE INDIVIDUAL WINDOW OR DOOR UNIT.
- 8) UNITS MAY BE MULLED TOGETHER INDEFINITELY AS LONG AS SINGLE UNIT WIDTH AND HEIGHT ARE NOT EXCEEDED AND MULLION IS ANCHORED AS SHOWN HEREIN.
- 9) MULLION VERTICAL INSTALLATION IS SHOWN, MULLION MAY BE USED IN HORIZONTAL APPLICATIONS AS LONG AS DIMENSIONS INDICATED HEREIN ARE NOT EXCEEDED AND MULLION IS ANCHORED ACCORDING TO THIS DOCUMENT.

DESIGN PRESSURE TABLE INSTRUCTIONS:

- 1) DEFINE REQUIRED DESIGN LOAD PER TEXAS BUILDING CODE CHAPTER 16.
- 2) DETERMINE TRIBUTARY WIDTH AND MULLION SPAN BASED ON PRODUCT TO BE INSTALLED. SEE FORMULA FOR TRIBUTARY WIDTH.
- 3) LOCATE MULLION SPAN (UNIT HEIGHT) AND TRIBUTARY WIDTH. AT THE INTERSECTION OF ROW AND COLUMN CONTAINING THE MULLION SPAN AND TRIBUTARY WIDTH RESPECTIVELY IS THE MULLION RATING FOR PRODUCT IN STEP 2.

 MULLION RATING MUST BE EQUAL OR GREATER THAN REQUIRED DESIGN PRESSURE OBTAINED IN STEP 1.

TRIBUTARY WIDTH =
$$\frac{W1 + W2}{2}$$

ANCHORING NOTES:

- 1) FOR ANCHORING INTO WOOD FRAMING OR 2X BUCK USE #10 WOOD SCREW WITH SUFFICIENT LENGTH TO ACHIEVE A 1 3/8" MINIMUM EMBEDMENT. LOCATE ANCHORS AS SHOWN IN INSTALLATION DETAILS SHEET 3.
- 2) FOR ANCHORING INTO CONCRETE USE 1/4" ELCO ULTRACON TAPCON WITH SUFFICIENT LENGTH TO ACHIEVE A 1 1/4" MINIMUM EMBEDMENT WITH 1" MINIMUM EDGE DISTANCE. LOCATE ANCHORS AS SHOWN IN INSTALLATION DETAILS SHEET 4.
- 3) FOR ANCHORING INTO METAL FRAMING USE #10 SMS OR SELF DRILLING SCREW WITH SUFFICIENT LENGTH TO ACHIEVE A 3 THREADS MINIMUM BEYOND STRUCTURE INTERIOR WALL. LOCATE ANCHORS AS SHOWN IN ELEVATIONS AND INSTALLATION DETAILS.
- 4) ALL FASTENERS TO BE CORROSION RESISTANT.
- 5) INSTALLATION ANCHORS SHALL BE INSTALLED IN ACCORDANCE WITH ANCHOR MANUFACTURER'S INSTALLATION INSTRUCTIONS, AND ANCHORS SHALL NOT BE USED IN SUBSTRATES WITH STRENGTHS LESS THAN THE MINIMUM STRENGTH SPECIFIED BELOW:

 A. WOOD MINIMUM SPECIFIC GRAVITY OF G=0.42

 B. CONCRETE MINIMUM COMPRESSIVE STRENGTH OF 3,200 PSI.

 C. MASONRY STRENGTH CONFORMANCE TO ASTM C-90, GRADE N, TYPE 1 (OR GREATER).
 - D. METAL STRUCTURE STEEL 18GA (.048") FY=33KSI/FU=52KSI OR ALUMINUM 6063-T5 FU=30KSI .062" THICK MINIMUM.
- 6) FOR ATTACHING WINDOW UNITS TO MULLION USE #10 SELF TAPPING SCREWS WITH SUFFICIENT LENGTH TO ACHIEVE A MINIMUM EMBEDMENT OF THREE THREADS PAST THE MULLION WALL. LOCATE SCREWS 6" FROM EACH MULLION END AND 12" MAX. O.C. THEREAFTER. STAGGER SCREWS AT EACH WINDOW.

SIGNED: 05/01/2019

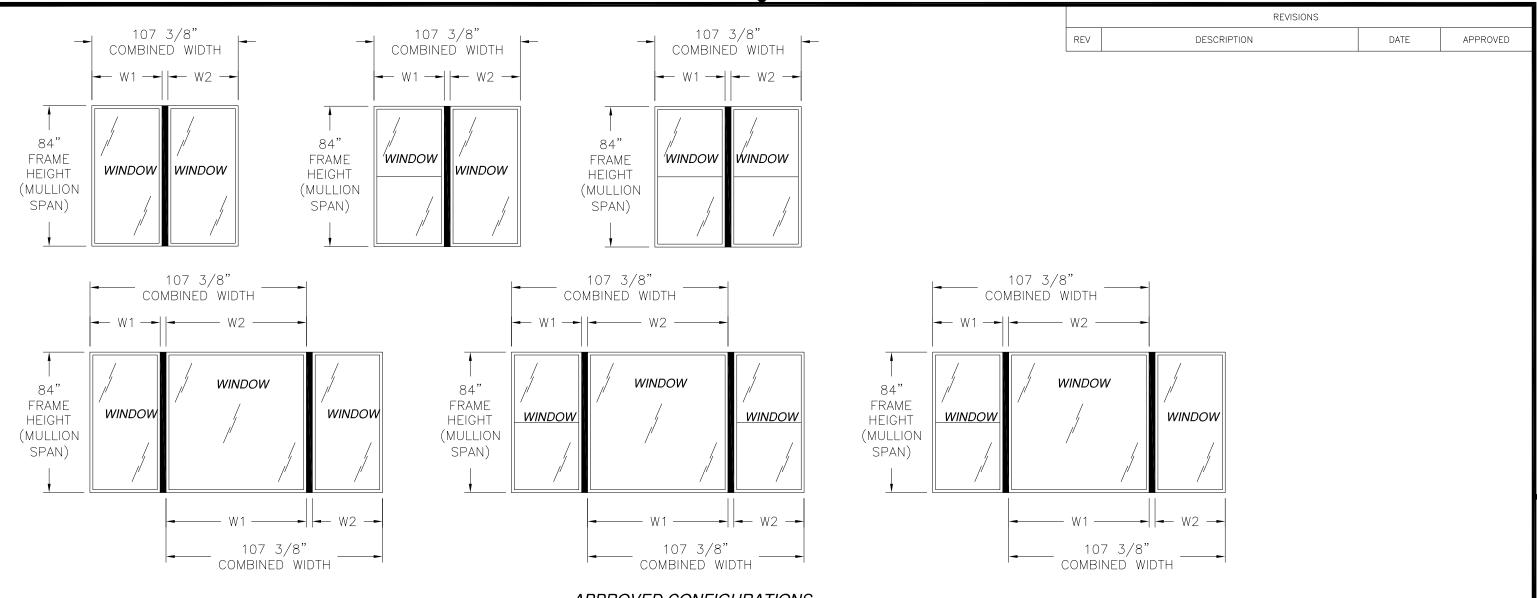
MI WINDOWS AND DOORS, LLC 650 WEST MARKET STREET GRATZ, PA 17030-0370

> CM-18533 VERTICAL MULLION 83" MULLION SPAN GENERAL NOTES

				GENERAL NO	TES	
	TABLE OF CONTENTS	DRAWN:		DWG NO.		REV
SHEET NO.	DESCRIPTION	A.R.		08-03421		-
1	NOTES	SCALE NTS	DATE 04	4/15/19	SHEET 1 OF 3	
2	CONFIGURATIONS AND DP CHART	L. ROBERTO LOMAS P.E. 1432 WOODFORD RD LEWISVILLE, NC 27023 434-688-0609 rllomas@irlomaspe.com				
3	INSTALLATION DETAILS					



Luis R. Lomas P.E. TX No.: 101889



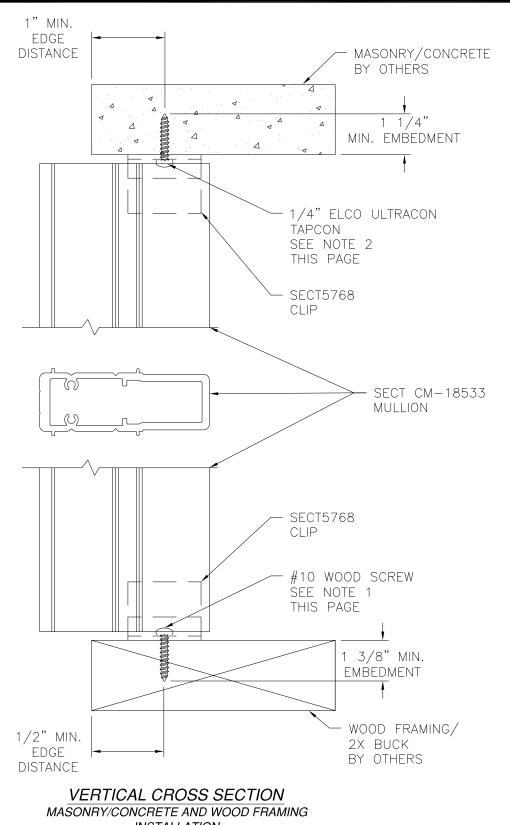
APPROVED CONFIGURATIONS MULTIPLE UNITS MAYBE MULLED TOGETHER AS LONG AS COMBINED WIDTH DOES NOT EXCEED 107 3/8" AS SHOWN HEREIN.

Design pressure rating (psf)							
Units anchored into wood and metal framing							
Mullion	Tributary width (in)						
span (in)	18.13	25.50	36.00	42.00	48.00	52.13	
25.00	120.0	120.0	120.0	120.0	120.0	120.0	
37.38	120.0	120.0	120.0	120.0	120.0	120.0	
49.63	120.0	120.0	120.0	120.0	120.0	120.0	
62.00	120.0	120.0	116.7	107.4	101.4	98.7	
65.63	120.0	120.0	107.8	98.7	92.5	89.7	
72.00	120.0	120.0	95.1	86.3	80.3	77.2	
84.00	120.0	101.8	77.8	69.9	63.7	60.1	

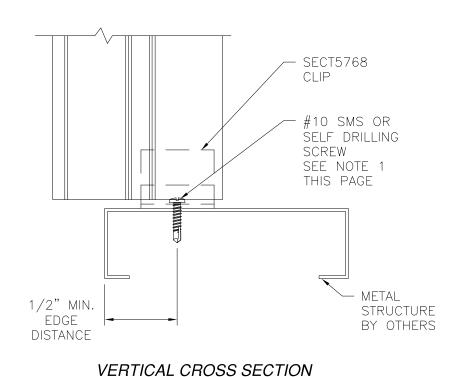
Design pressure rating (psf) Units anchored into masonry/concrete							
Mullion	Tributary width (in)						
span (in)	18.13	25.50	36.00	42.00	48.00	52.13	
25.00	120.0	120.0	120.0	120.0	120.0	120.0	
37.38	120.0	120.0	120.0	120.0	120.0	120.0	
49.63	120.0	120.0	113.8	107.8	105.4	105.3	
62.00	120.0	103.2	81.8	75.3	71.1	69.2	
65.63	120.0	96.1	75.6	69.1	64.9	62.8	
72.00	113.6	85.8	66.7	60.5	56.3	54.1	
84.00	95.4	71.3	54.5	49.0	45.0	42.9	

LARGE AND SMALL MISSILE IMPACT, LEVEL D, WIND ZONE 3 DIMENSIONS IN CHART ARE FRAME DIMENSIONS AND DO NOT INCLUDE FLANGE

				SIGNED: 05/01/2019
MI	WINDOWS AND 650 WEST MARK GRATZ, PA 170	OF THE OF THE PARTY OF THE PART		
	CM-18533 VERTIO 83" MULLION ONFIGURATIONS AN	101889 101889		
DRAWN:	DWG NO.		REV	USSONAL ENGE
A.R.		_		
SCALE NTS	DATE 04/15/19	SHEET 2 OF 3		
7	L. ROBERTO LO 1432 WOODFORD RD LEW 434-688-0609 rllomas	Luis R. Lomas P.E. TX No.: 101889		
-				



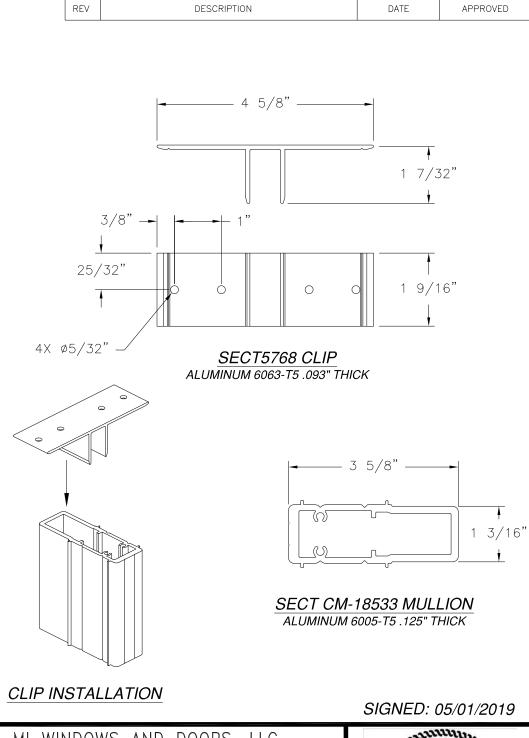
INSTALLATION



METAL STRUCTURE INSTALLATION

NOTES:

- 1) FOR FRAMING INSTALLATION USE ALL FOUR HOLES IN INSTALLATION CLIP.
- 2) FOR MASONRY/CONCRETE INSTALLATION USE HOLES AT EACH END OF INSTALLATION CLIP. INSTALL TWO TAPCONS PER CLIP.



REVISIONS

MI WINDOWS AND DOORS, LLC 650 WEST MARKET STREET GRATZ, PA 17030-0370 CM-18533 VERTICAL MULLION 83" MULLION SPAN INSTALLATION DETAILS DRAWN: DWG NO. A.R. 08-03421 SCALE NTS DATE 04/15/19 SHEET 3 OF 3 L. ROBERTO LOMAS P.E.

1432 WOODFORD RD LEWISVILLE, NC 27023

434-688-0609 rllomas@lrlomaspe.com



Luis R. Lomas P.E. TX No.: 101889

