

OFFICE USE ONLY

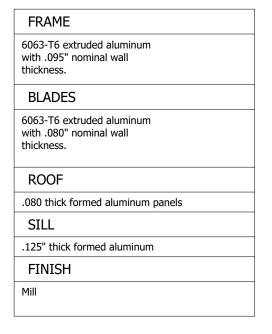
NOTE: REF SHEET 6 FOR DESCRIPTION OF LINE ITEMS

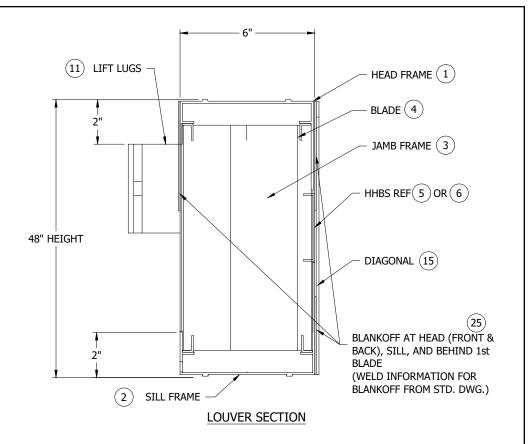
NOTES: A

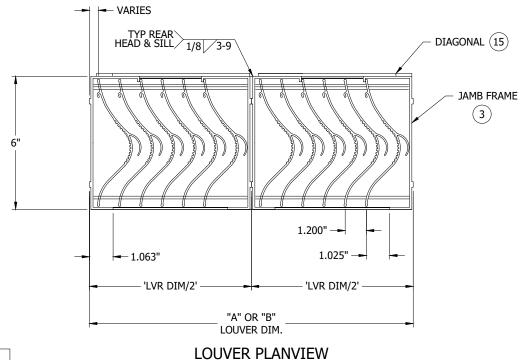
1) THE PHB6625D COMPLIES WITH THE REQUIREMENTS OF THE 2018 IBC. THE PHB6625D HAS BEEN TESTED IN ACCORDANCE WITH FLORIDA PROTOCOLS TAS-201, 202 & 203 FOR LARGE MISSILE IMPACT, UNIFORM PRESSURE AND CYCLIC WIND PRESSURE.

PENTHOUSE ISOMETRIC

- 2) THIS PENTHOUSE SYSTEM IS APPROVED FOR APPLICATIONS WITH DESIGN PRESSURES OF +/- 110 PSF OR LESS.
- 3) IT SHALL BE THE RESPONSIBILITY OF THE PERMIT HOLDER/BUILDING DESIGN ENGINEER OF RECORD TO VERIFY THE STRUCTURAL INTEGRITY OF THE ROOF CURB/STRUCTURE TO SUPPORT THE LOADS IMPOSED BY THIS PENTHOUSE SYSTEM.
- 4) 'A'+12" AND 'B'+12" ARE THE OUTSIDE DIMENSIONS OF THE PENTHOUSE SIDES. 'A' AND 'B' ARE THE INSIDE DIMENSIONS OF THE CURB.
- 5) THE MAXIMUM OUTSIDE DIMENSIONS OF THE PENTHOUSE ARE 96"X108"X48" TALL AS INDICATED ON THESE DRAWINGS. THE MINIMUM OUTSIDE DIMENSIONS OF THE PENTHOUSE ARE 24"X24"X12" TALL.
- 6) SEALING REQUIREMENTS AROUND THE PENTHOUSE SHALL COMPLY WITH THE PROVISIONS OF CHAPTER 15 OF THE FLORIDA BUILDING CODE.
- 7) ALL FASTENERS SHALL BE CORROSION RESISTANT.









6/26/6

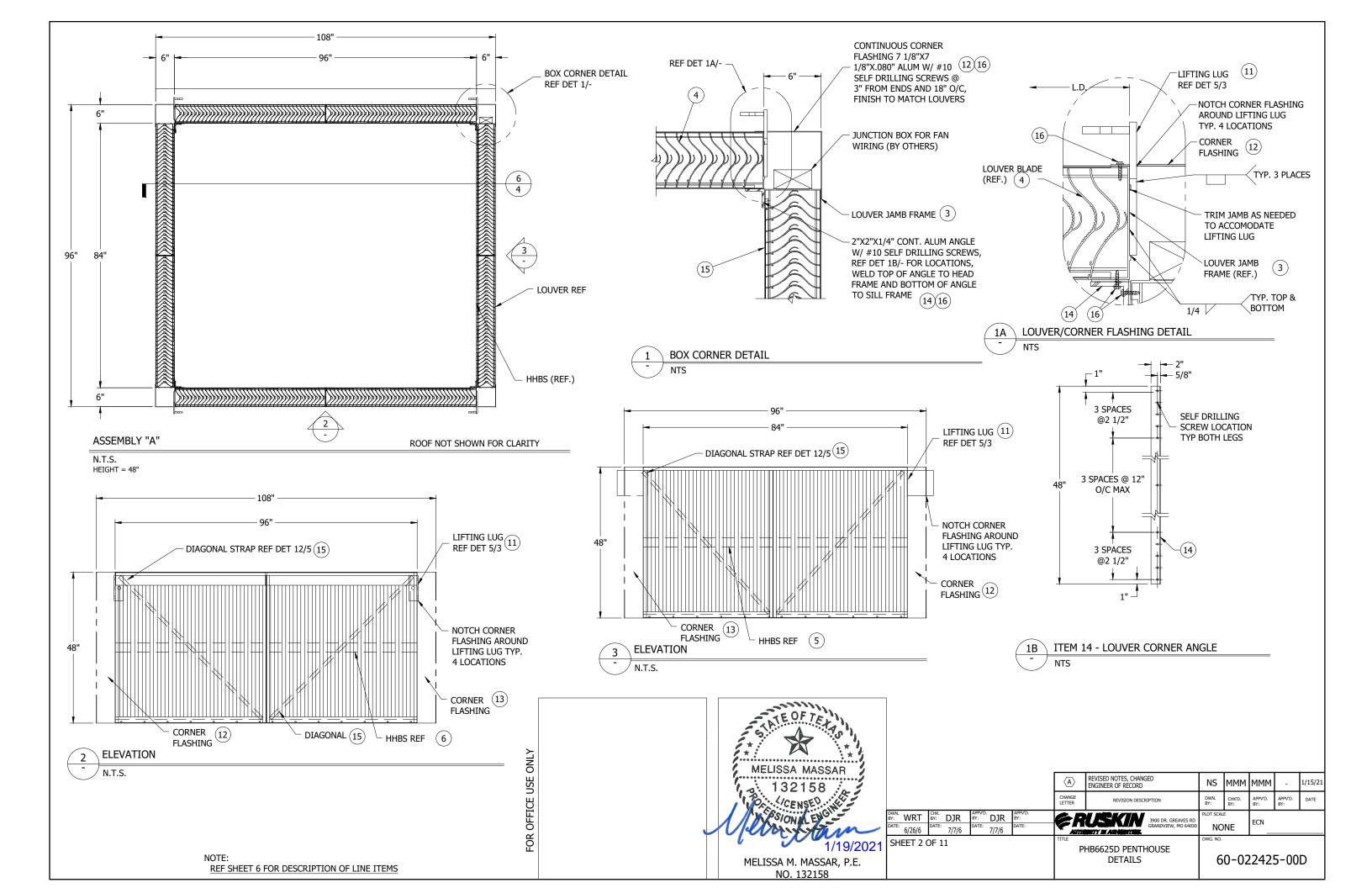
REVISED NOTES, CHANGED ENGINEER OF RECORD NS MMM MMM 1/15/21 **ERUSKIN** 3900 DR. GREAVES RE GRANDVIEW, MO 6403 WRT BY: DJR DJR NONE 7/7/6 SHEET 1 OF 11 PHB6625D PENTHOUSE

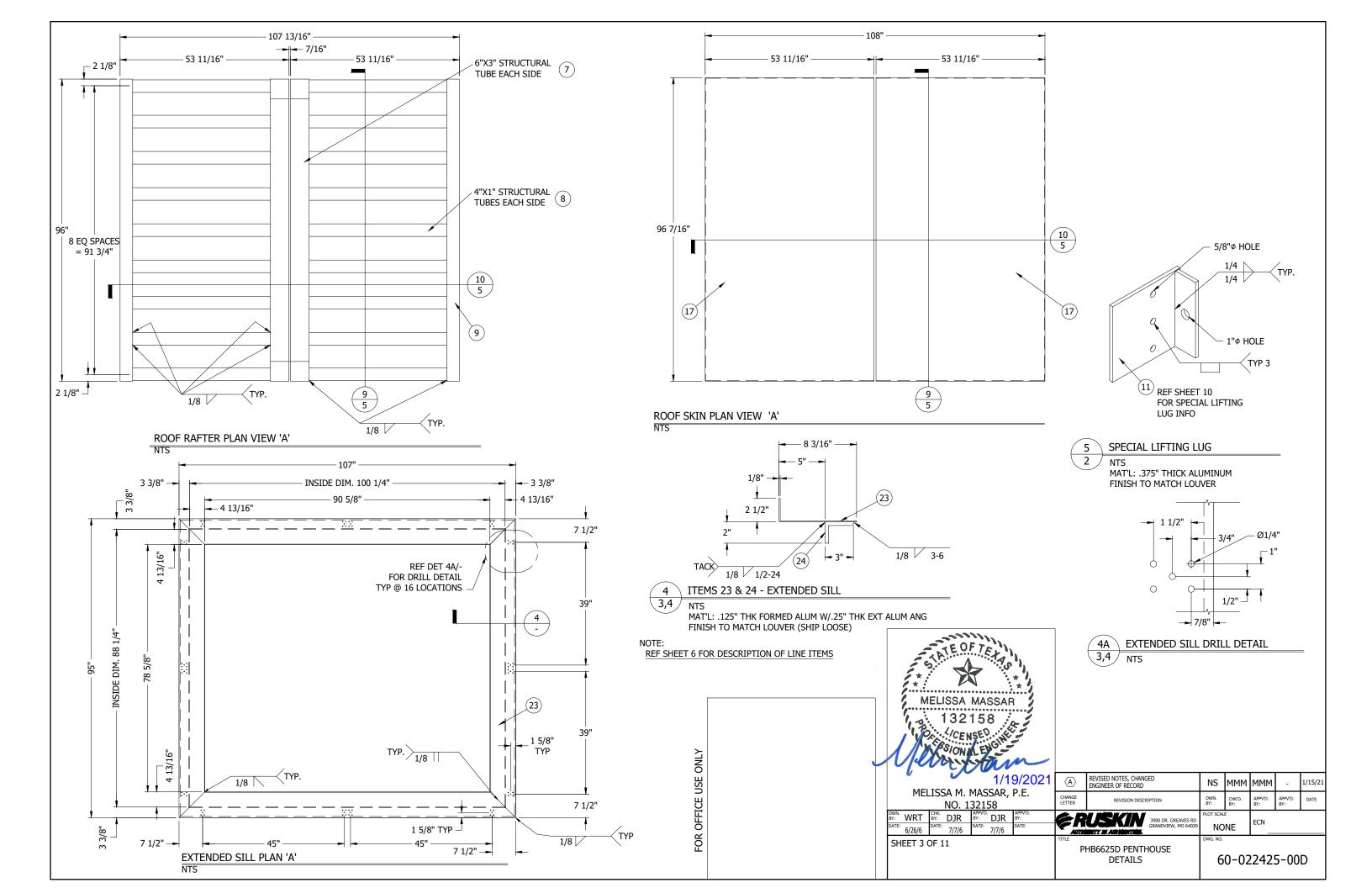
SPECS, NOTES

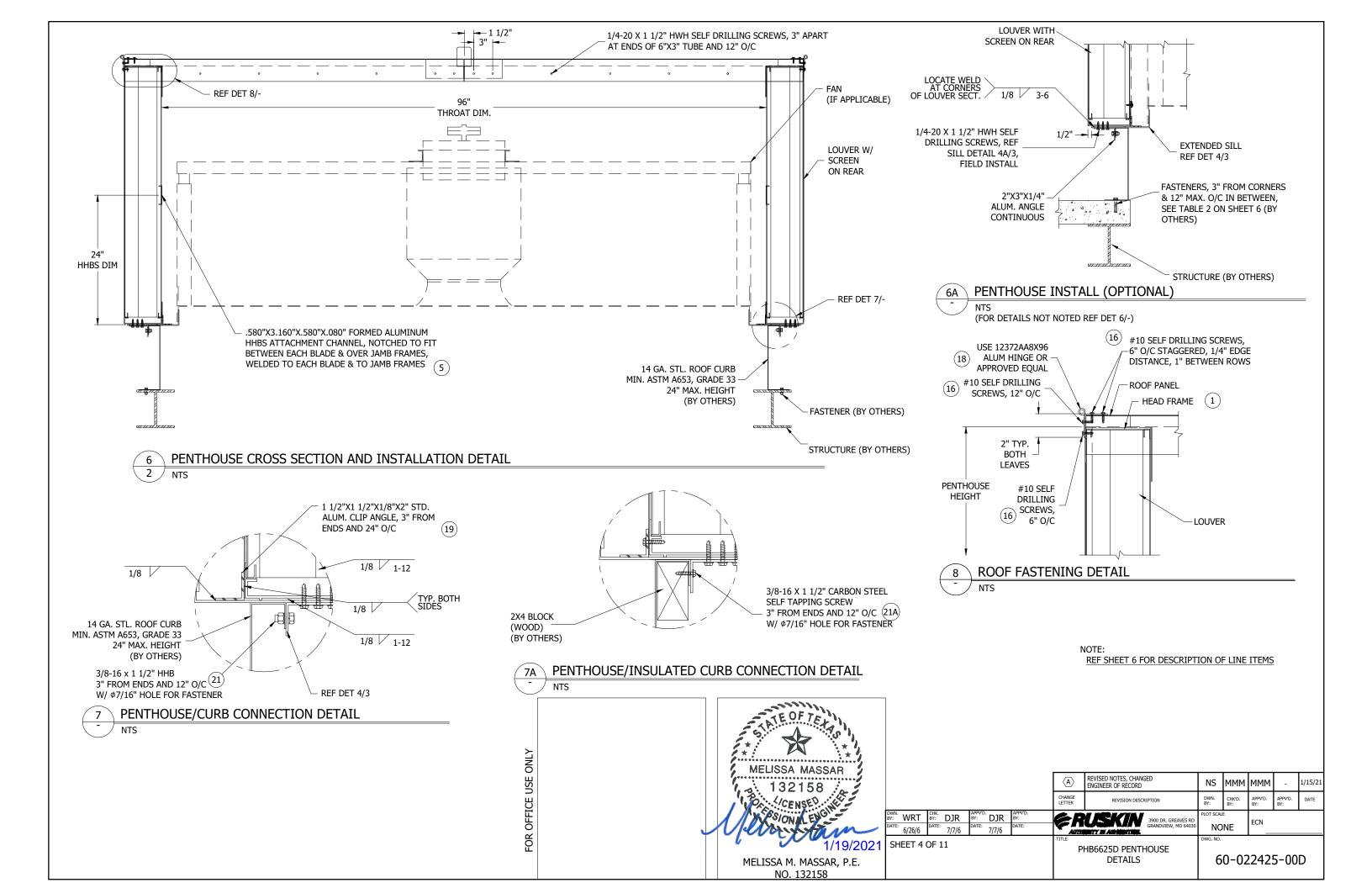
AND DETAILS

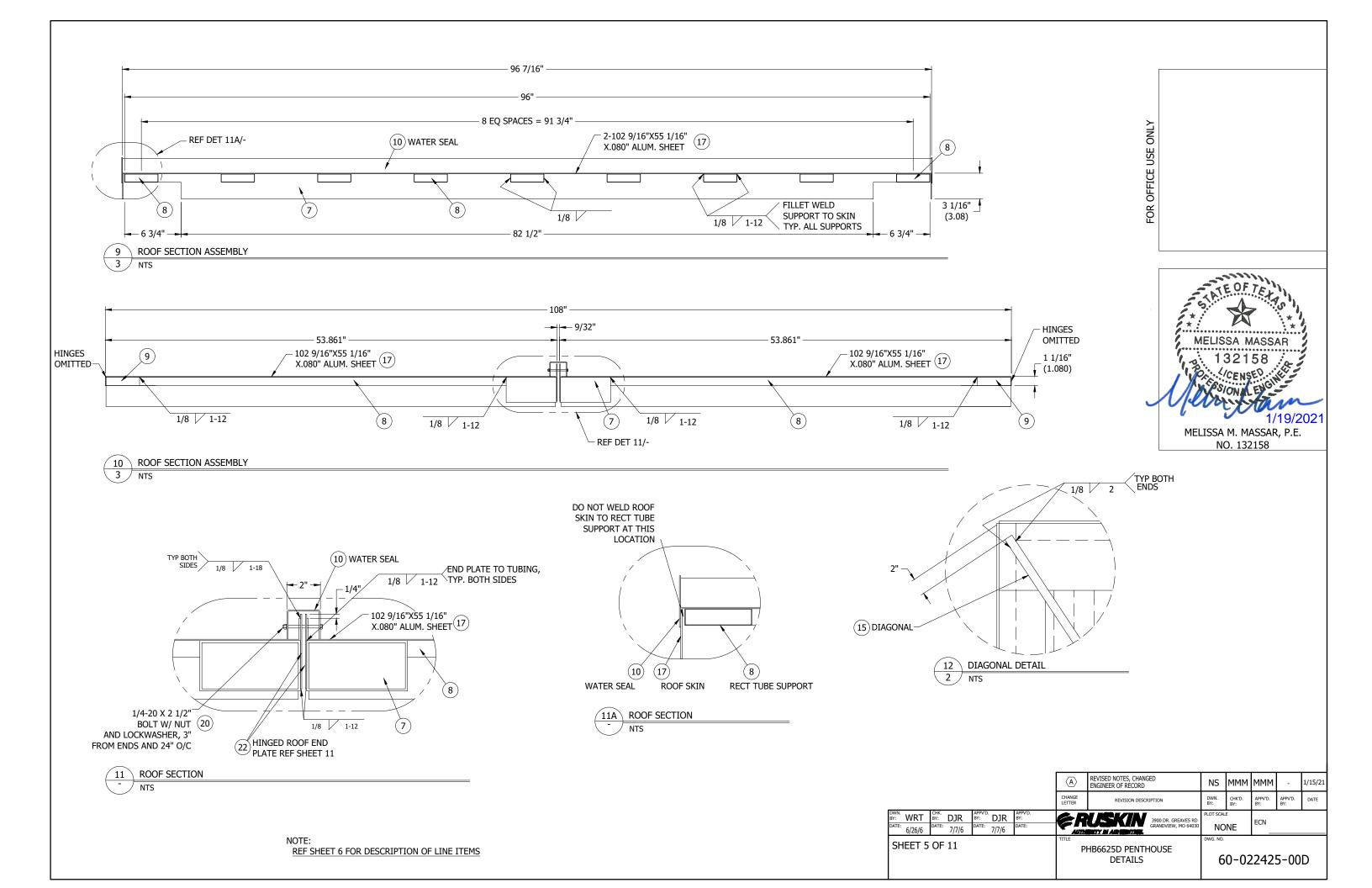
60-022425-00D

MELISSA M. MASSAR, P.E. NO. 132158










LINE ITEM	SHEET NUMBER	MATERIAL	DESCRIPTION	RUSKIN NUMBER
1	7	6063-T6 ALUM	LOUVER HEAD FRAME	70-021995-00B
2	7	6063-T6 ALUM	LOUVER SILL FRAME	70-022627-00B
3	7	6063-T6 ALUM	LOUVER JAMB FRAME	70-022227-00B
4	7	6063-T6 ALUM	LOUVER BLADE	70-020748-00B
5	8	6063-T5 ALUM	.580"X3.160"X.580"X.080"X84" HHBS	RSM7001
6	8	6063-T5 ALUM	.580"X3.160"X.580"X.080"X96" HHBS	RSM7001
7	8	6063-T5 1/8" ALUM	6"X3" RECT. TUBE ROOF SUPPORT	-
8	8	6063-T6 1/8" ALUM	4"X1" RECT. TUBE SUPPORT (SHORT)	-
9	9	6063-T6 1/8" ALUM	4"X1" RECT. TUBE SUPPORT (LONG)	-
10	9	5005-H34 1/8" ALUM	WATER SEAL	-
11	9	3003-H14 3/8" ALUM	SPECIAL LIFTING LUG	-
12	10	5005-H34 .080" ALUM	LEFT HAND CORNER FLASHING	-
13	10	5005-H34 .080" ALUM	RIGHT HAND CORNER FLASHING	-
14	2	6063-T6 ALUM	2"X2"X1/4"X48" ANGLE	-
15	-	6063-T5 ALUM	DIAGONAL 1"X1/8" THK. BAR	-
16	-	CARBON STEEL, ZC	#10-16 X 1" SELF DRILLING SCREW	-
17	10	5005-H34 .080" ALUM	PENTHOUSE ROOF SKIN	-
18	11	5052 ALUM	12372AA8X96 HINGE-1/8" THK., 3/8" PIN, 2" KNUCKLE	-
19	10	5005-H34 ALUM	1 1/2"X1 1/2"X1/8"X2" CLIP ANGLE	85-020366-00B
20	-	CARBON STEEL, ZC	1/4-20 X 2 1/2" HHB W/ LOCKWASHER & HEX NUT	-
21	-	CARBON STEEL, ZC	3/8-16 X 1 1/2" HHB W/ WASHER, LOCKWASHER & HEX NUT	-
21A	-	CARBON STEEL, ZC	3/8-16 X 1 1/2" CARBON STEEL SELF TAPPING SCREW	-
22	11	5005-H34 ALUM	4 7/16"X95 7/8"X.080" HINGED DOOR END PLATE	-
23	3	5005-H34 ALUM	EXTENDED SILL .125" THK. FORMED	-
24	3	6063-T6 ALUM	EXTENDED SILL 2"X3"X1/4" ANGLE	-
25	-	-	BLANKOFF X" X Y" ALUM. SHEET	-

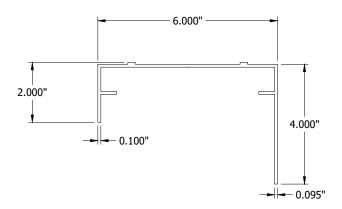
CURB SUBSTRATE FASTENER TABLE 2 (BY OTHERS)									
SUBSTRATE TYPE	MIN. SUBSTRATE REQUIREMENTS	FASTENER TYPE	MIN. EMBEDMENT	MIN. EDGE DISTANCE					
WOOD	0.42 SPECIFIC GRAVITY	3/8" DIA. LAG SCREW	3"	1 1/2"					
STEEL	12 GA, 45 KSI TENSILE STRENGTH, 33 KSI YIELD STRENGTH	1/4" DIA. SELF TAPPING SCREW	3 THREADS BEYOND SUB.	3/8"					
CONCRETE	2500 PSI COMP. STRENGTH	3/8" DIA. HILTI KWIK BOLT 3, CARBON STEEL	2 1/2"	2 1/2"					

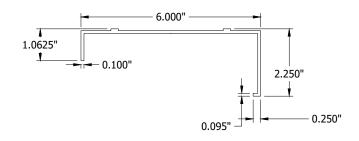


FOR OFFICE USE ONLY

					REVISED NOTES, CHANGED ENGINEER OF RECORD	NS	MMM	MMM	•	1/15/21	
				CHANGE LETTER	REVISION DESCRIPTION	DWN. BY:	CHK'D. BY:	APPV'D. BY:	APPV'D. BY:	DATE	
BY: WRT	DATE: 7/7/6	BY: DJR	APPV'D. BY: DATE:	₽ R	3900 DR. GREAVES RD GRANDVIEW, MO 64030	PLOT SCAL		ECN_			
SHEET 6 OF	11			PHB6625D PENTHOUSE ITEM LIST AND APPROVED			60 - 022425 - 00D				

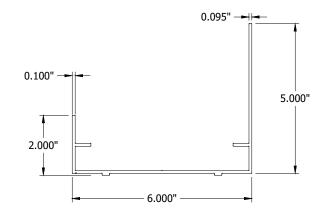
© ATTACHMENTS TABLE





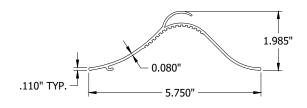
ITEM 1 - LOUVER HEAD FRAME

NTS



ITEM 3 - LOUVER JAMB FRAME

NT9



_ITEM 4 - LOUVER BLADE


NTS

NOTES:

1. REF. SHEET 6 FOR MATERIAL.

ITEM 2 - LOUVER SILL FRAME

NTS



REVISED NOTES, CHANGED ENGINEER OF RECORD

CHANGE LETTER

REVISION DESCRIPTION

DWN. GHKD. BY: BY: DJR BY: BY: DJR BY: BY: DATE:

CHANGE LETTER

REVISION DESCRIPTION

DWN. BY: BY: BY: DATE: BY: DATE: GRAND/IEW, MO 64030

NONE

CHANGE LETTER

REVISION DESCRIPTION


DWN. BY: BY: DATE: DATE: DATE: DATE: DATE: DATE: DWG. NO.


TITLE

PHB6625D PENTHOUSE

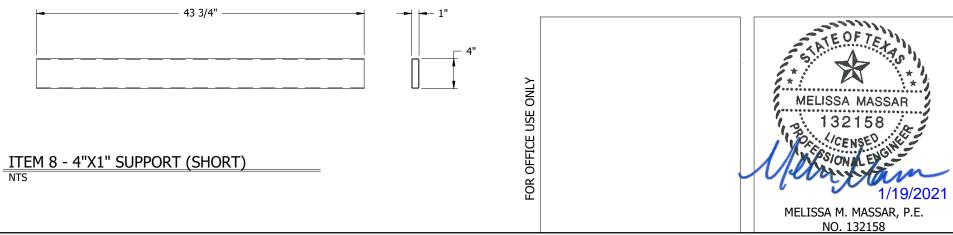
PART DETAILS

60-022425-00D



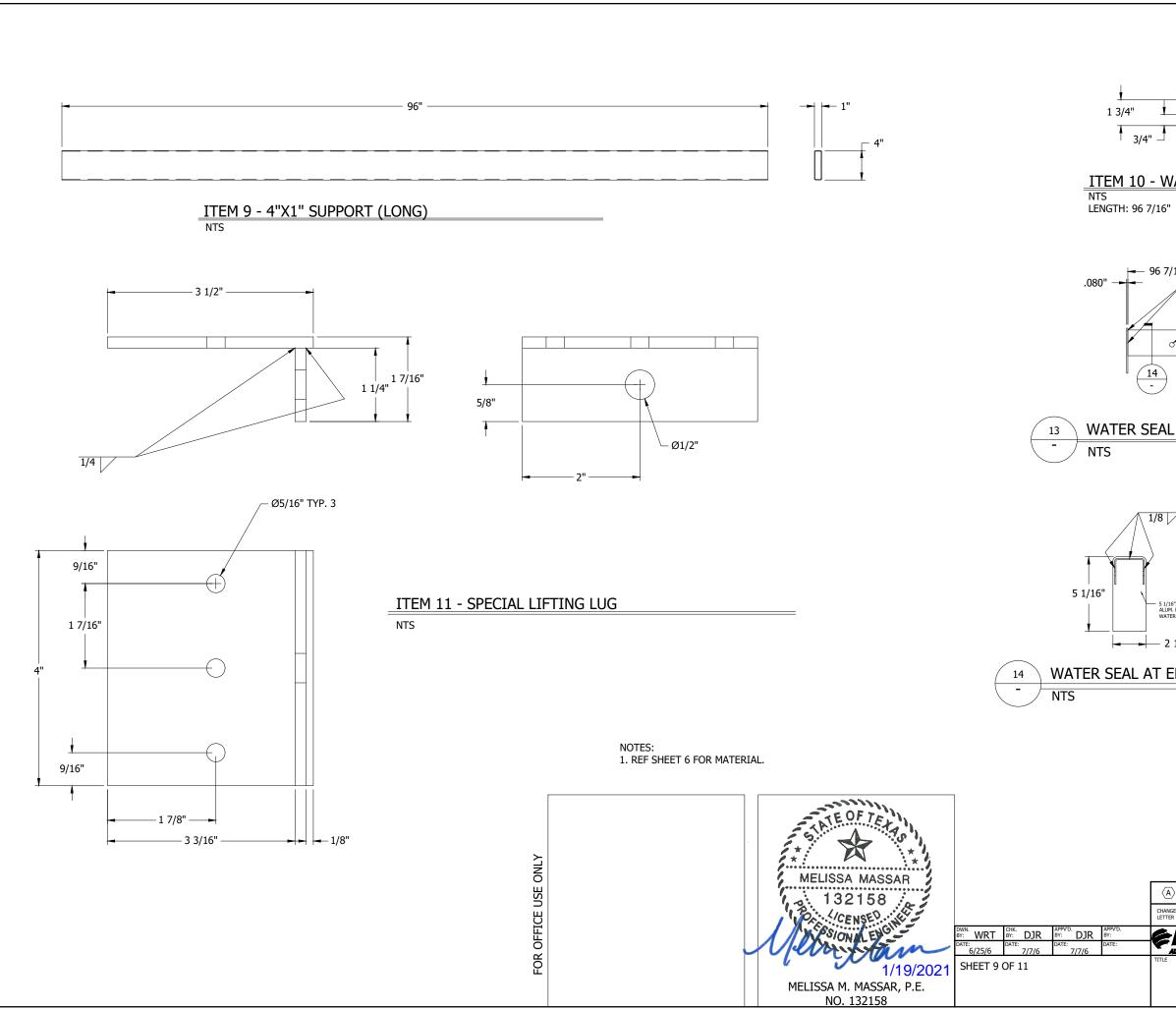


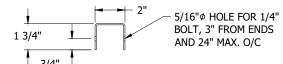




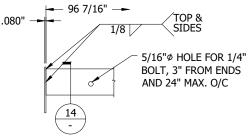
NOTES: 1. REF. SHEET 6 FOR MATERIAL.

					A	REVISED NOTES, CHANGED ENGINEER OF RECORD	NS	MMM	MMM	-	1/15/21
					CHANGE LETTER	REVISION DESCRIPTION	DWN. BY:	CHK'D. BY:	APPV'D. BY:	APPV'D. BY:	DATE
	DWN. BY: WRT DATE: 6/26/6	CHK. BY: DJR DATE: 7/7/6	DATE:	APPV'D. BY: DATE:	₽R	3900 DR. GREAVES RD GRANDVIEW, MO 64030	PLOT SCAL		ECN		
1				PHB6625D PART DETAILS			DWG. NO. 60 - 022425 - 00D				
				ı		l					

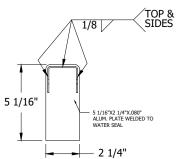




ITEM 10 - WATER SEAL



WATER SEAL AT END

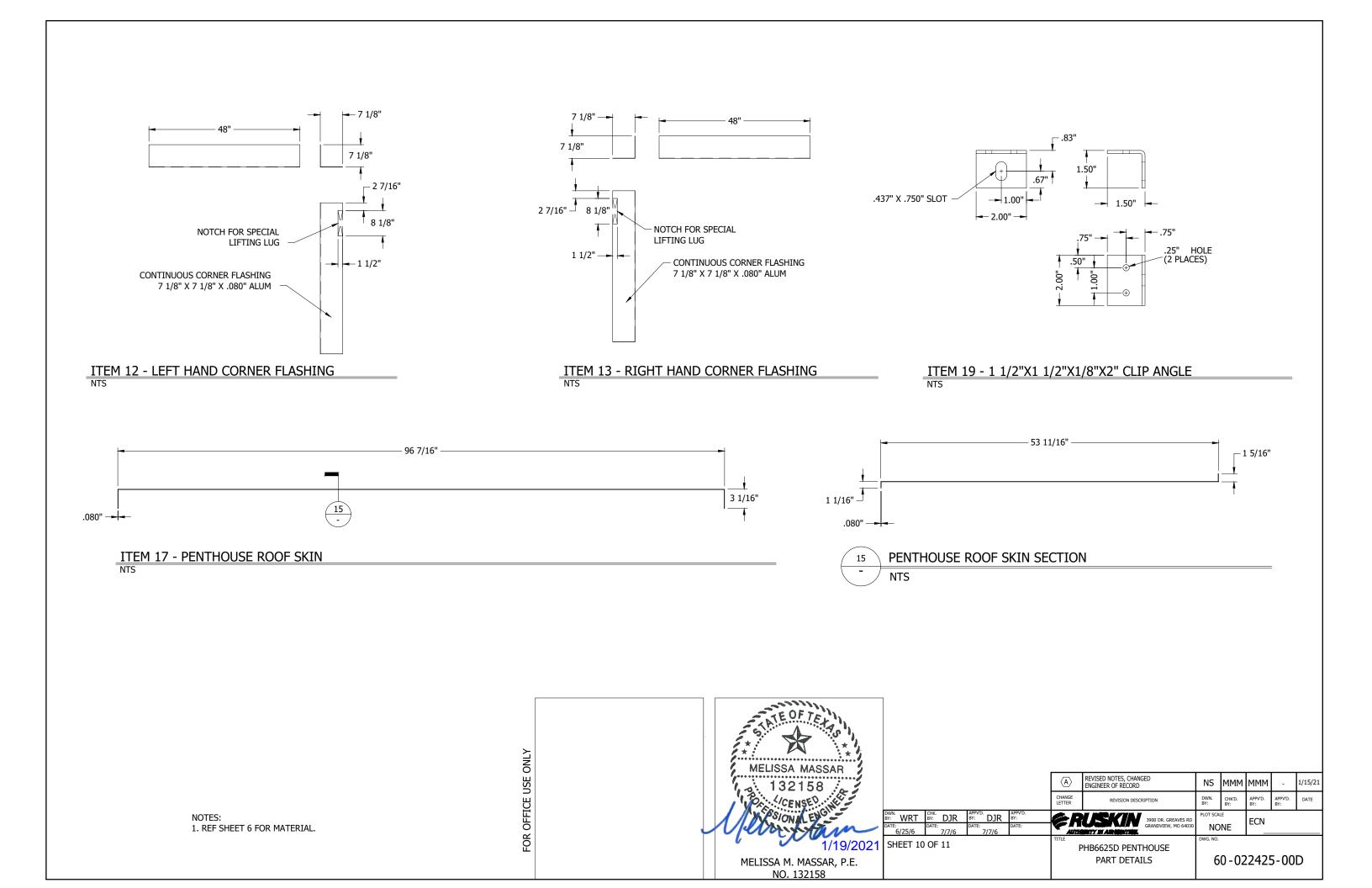


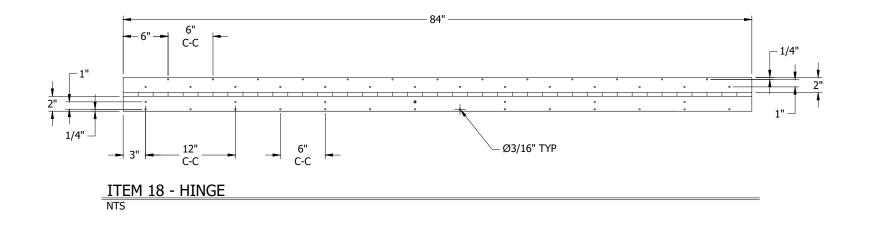
WATER SEAL AT END DETAIL

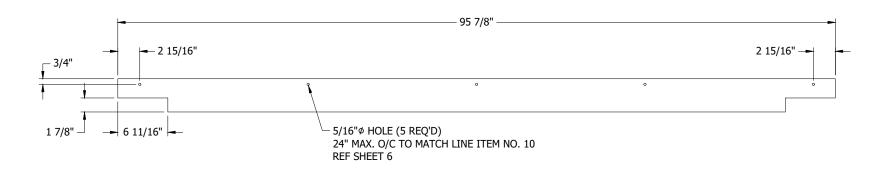
			REVISED NOTES, CHANGED ENGINEER OF RECORD	NS	MMM	MMM		1/15/21			
				CHANGE LETTER	REVISION DESCRIPTION	DWN. BY:	CHK'D. BY:	APPV'D. BY:	APPV'D. BY:	DATE	
WRT		אכם	APPV'D. BY:	€R	3900 DR. GREAVES RD	PLOT SCAL	.E	ECN			
TE: 6/25/6	DATE: 7/7/6	DATE: 7/7/6	DATE:	AUTH	GRANDVIEW, MO 64030	NO	NE				
SHEET 9 OF 11			TITLE				DWG. NO.				
JILLI J OI II			PHB6625D PENTHOUSE								

PART DETAILS

60-022425-00D







ITEM 22 - 4 7/16"X95 7/8"X.080" HINGED DOOR END PLATE

NTS

FOR OFFICE USE ONLY

NOTES: 1. REF SHEET 6 FOR MATERIAL.



4 7/16"

REVISED NOTES, CHANGED ENGINEER OF RECORD N. WRT BY: DJR FRUSKIN 3900 DR. GREAVES RI GRANDVIEW, MO 6403 ECN NONE SHEET 11 OF 11 PHB6625D PENTHOUSE

PART DETAILS

60-022425-00D