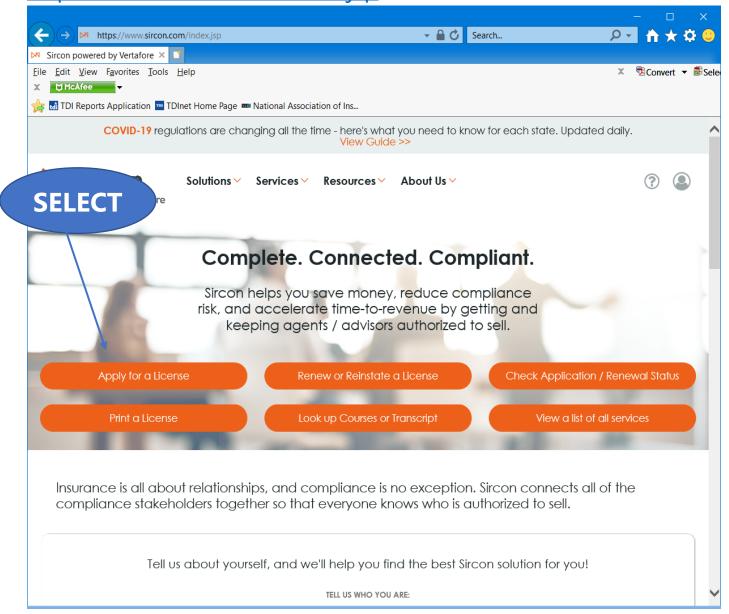
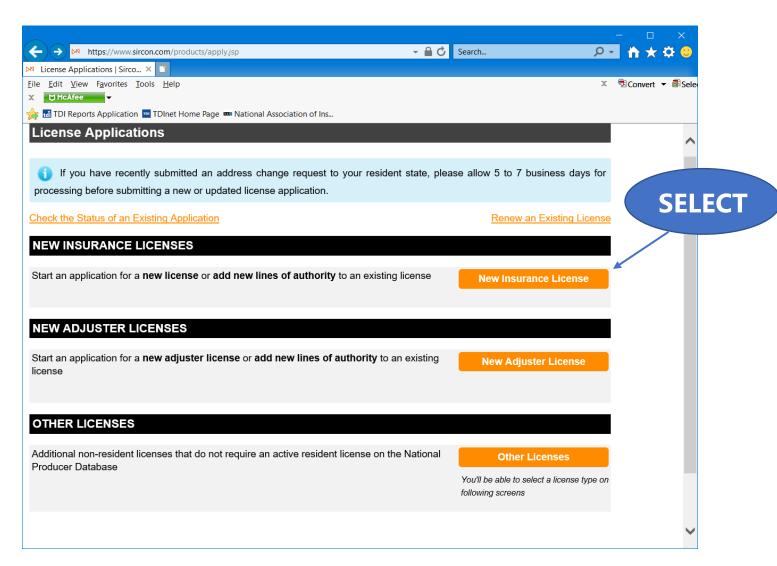
For Non-Resident applications qualifying by Reciprocity

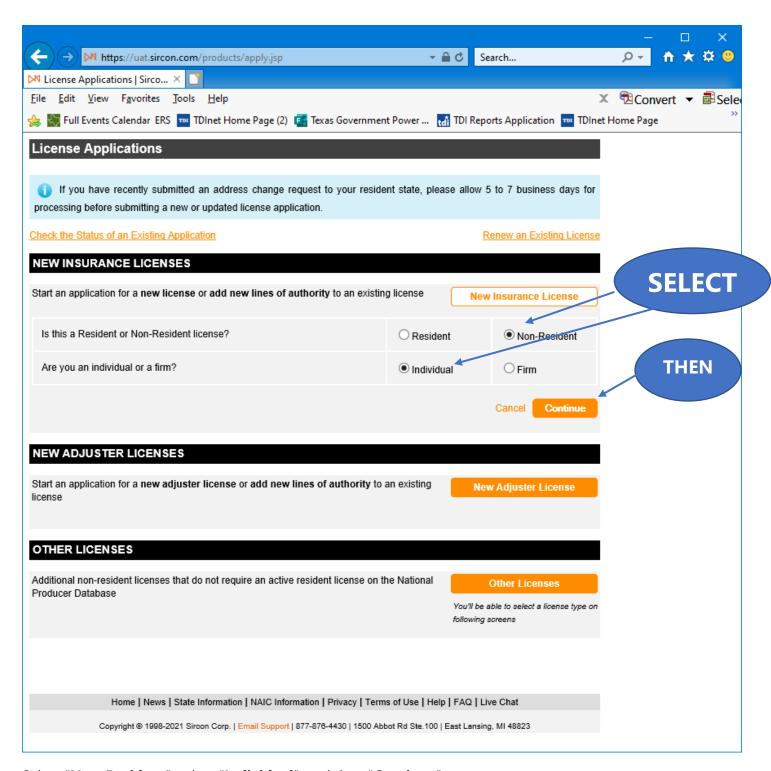
https://www.sircon.com/index.jsp



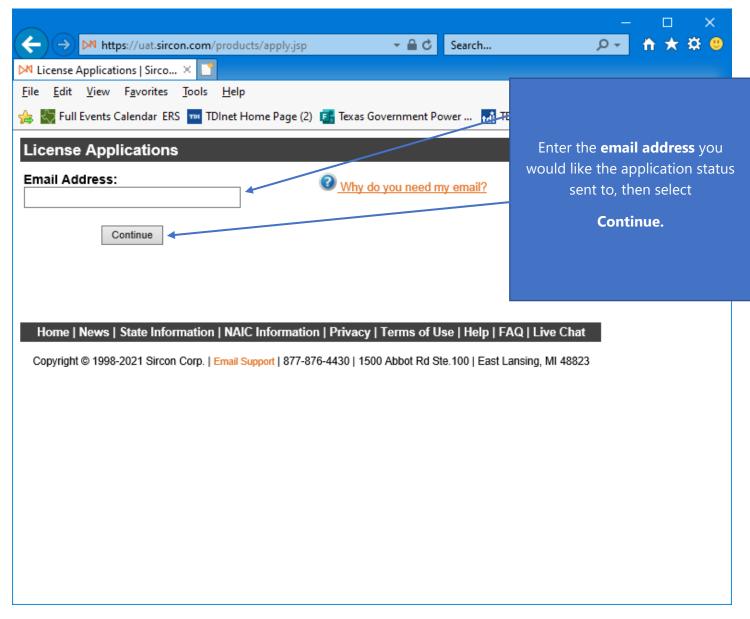
Select "Apply for a License"



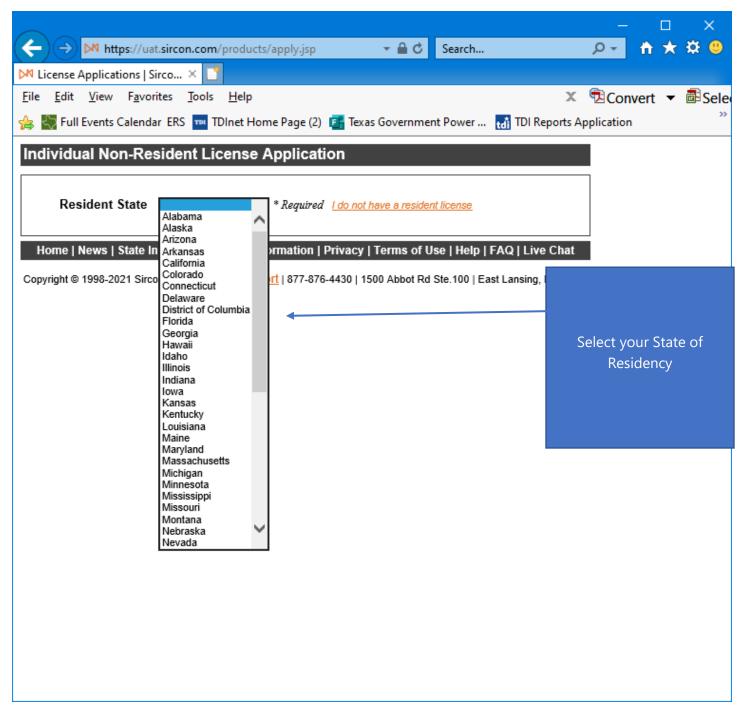
Select "New Insurance License"



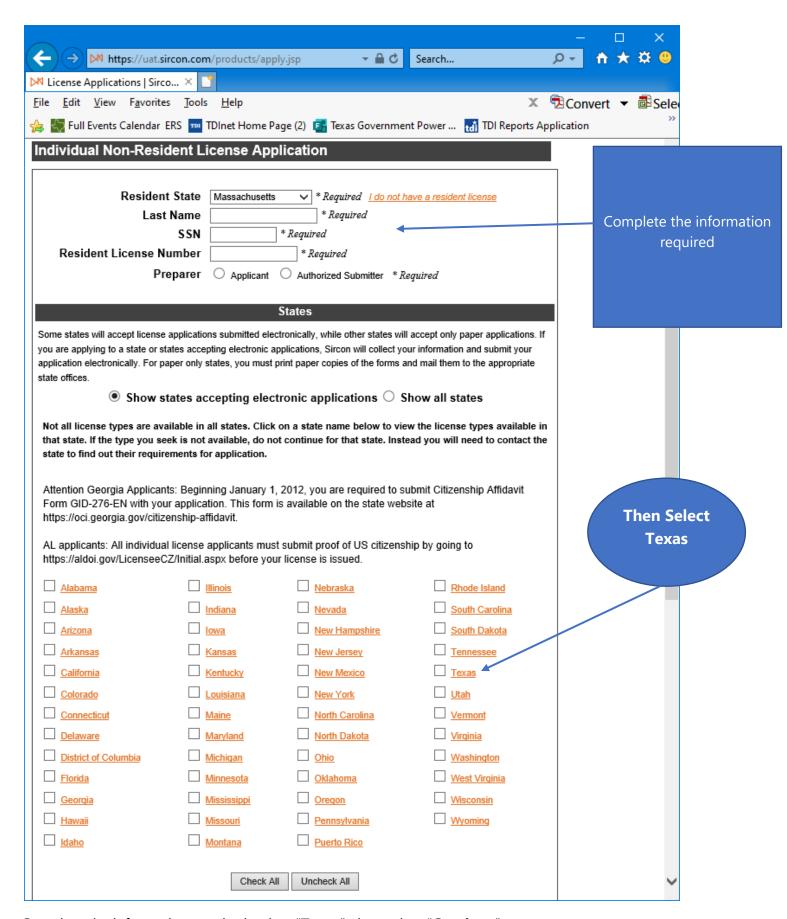
Select "Non-Resident", select "Individual", and then "Continue".



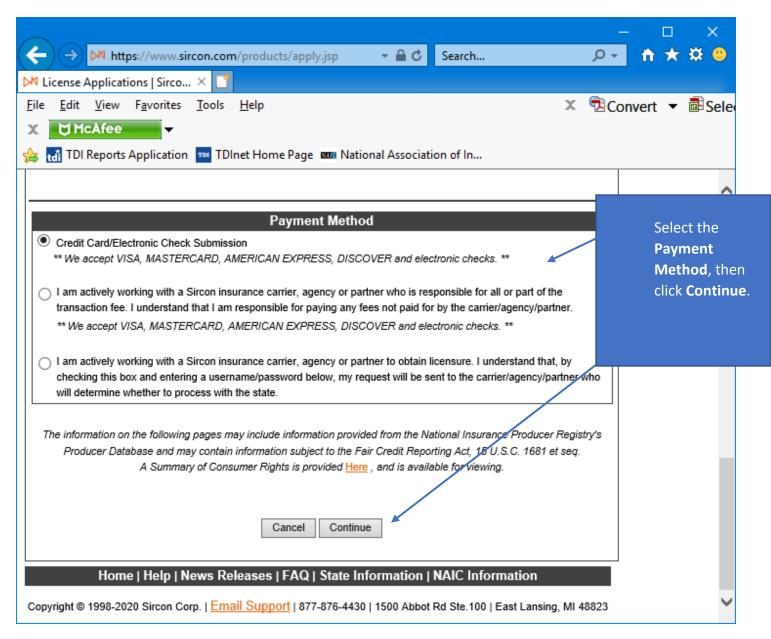
Enter the "Email Address" that you would like the status of this application sent to.



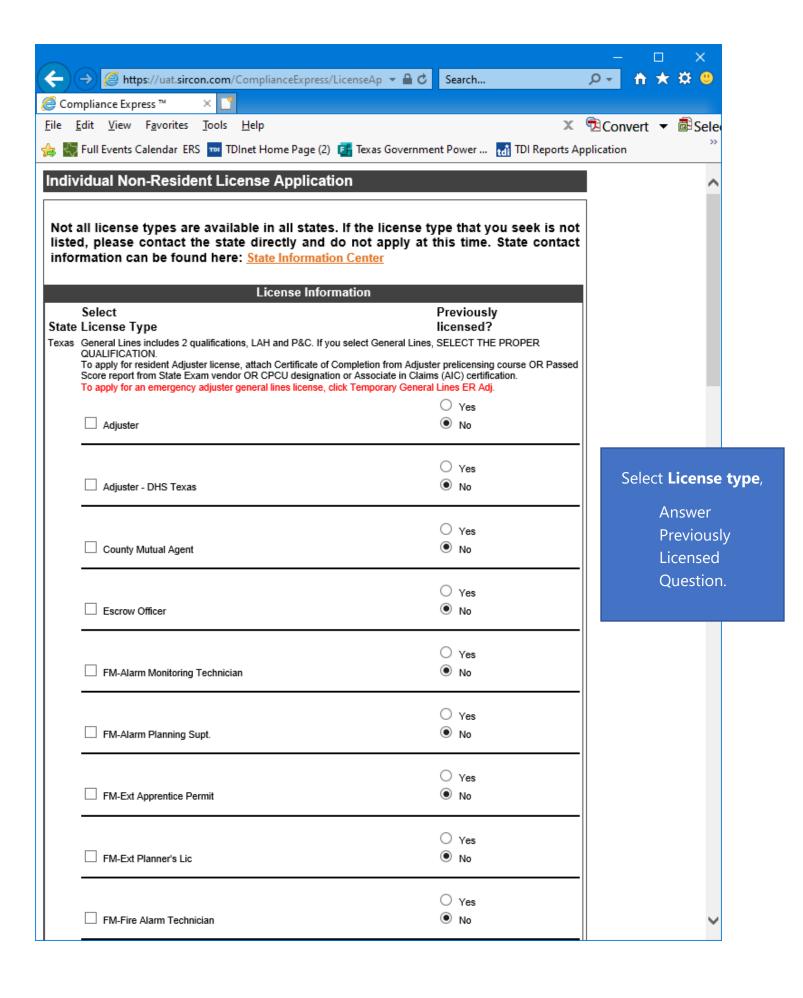
Select your State of Residency.

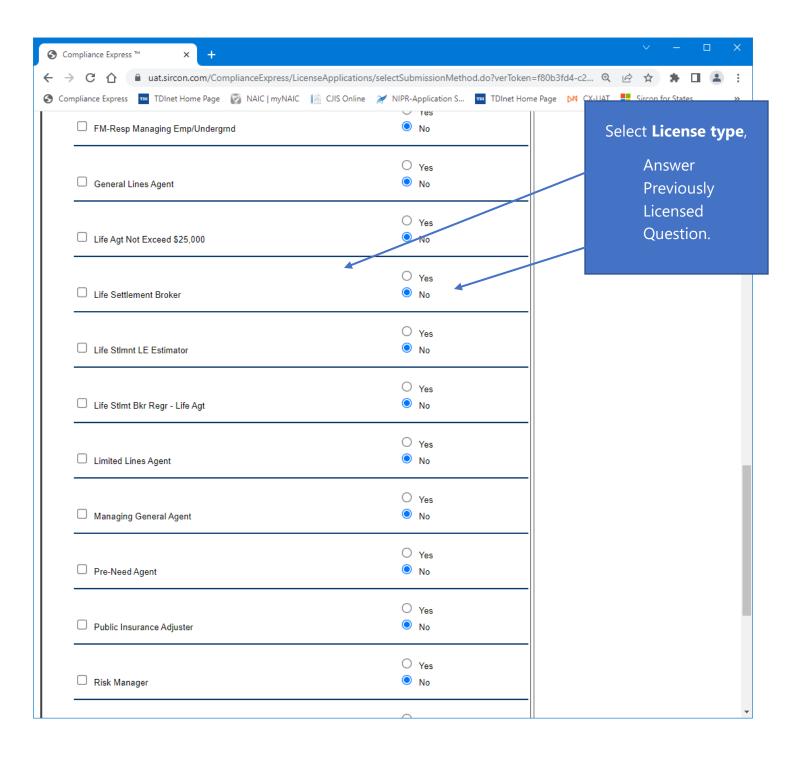


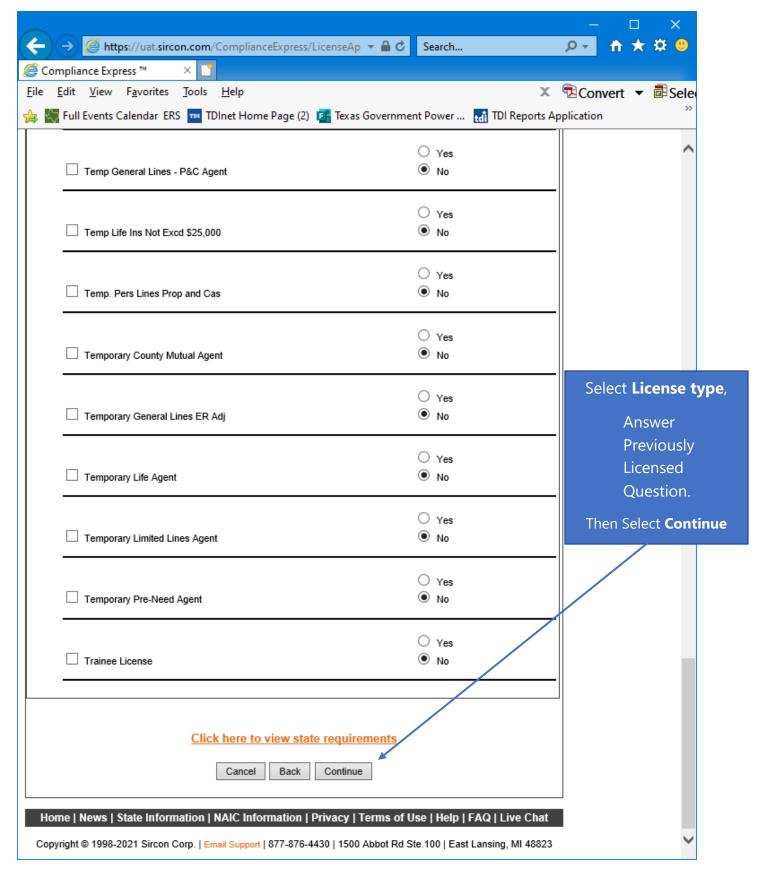
Complete the information required, select "Texas", then select "Continue".



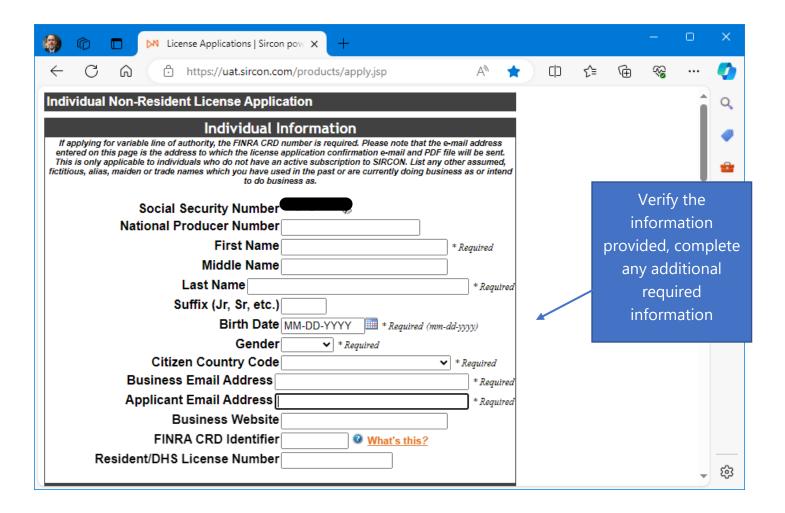
Select the **Payment Method**, then click **Continue**.

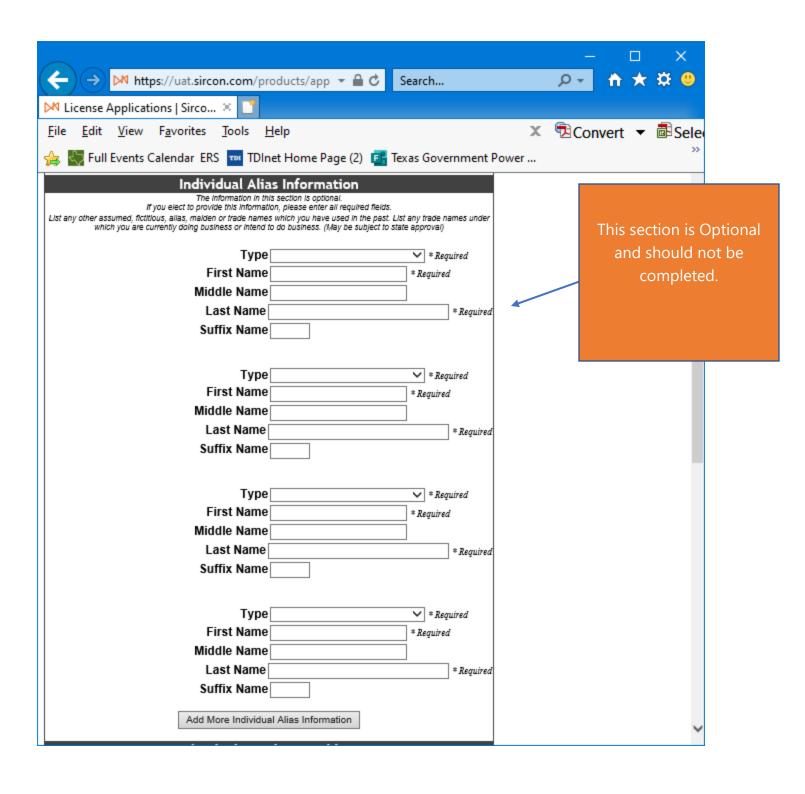


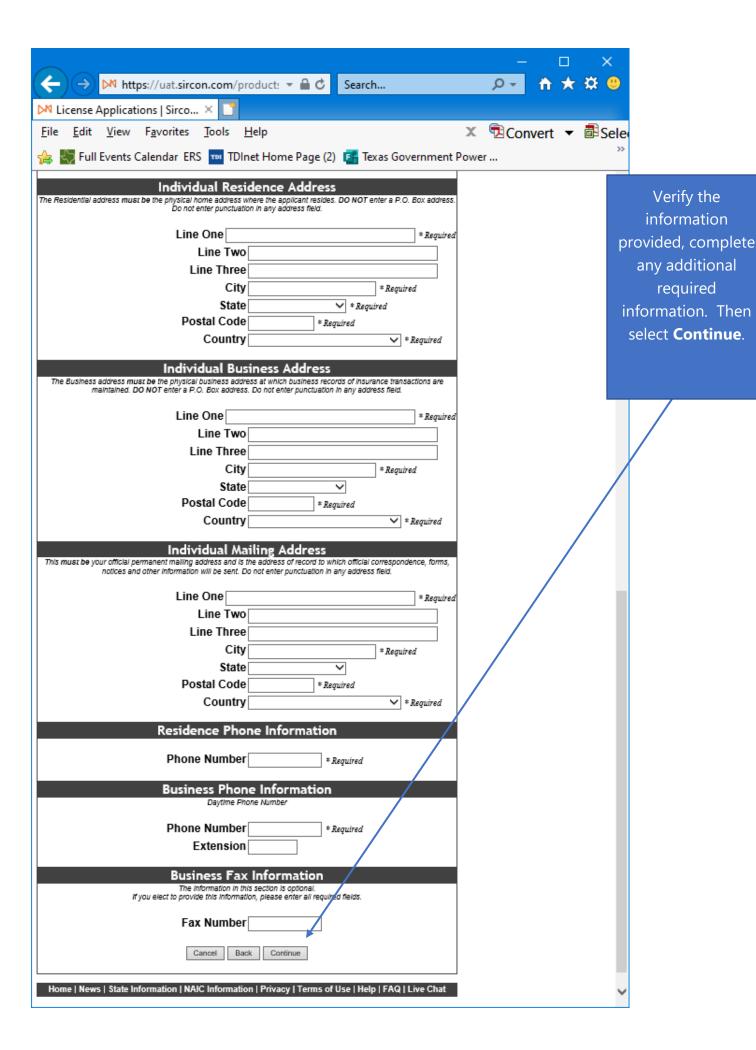


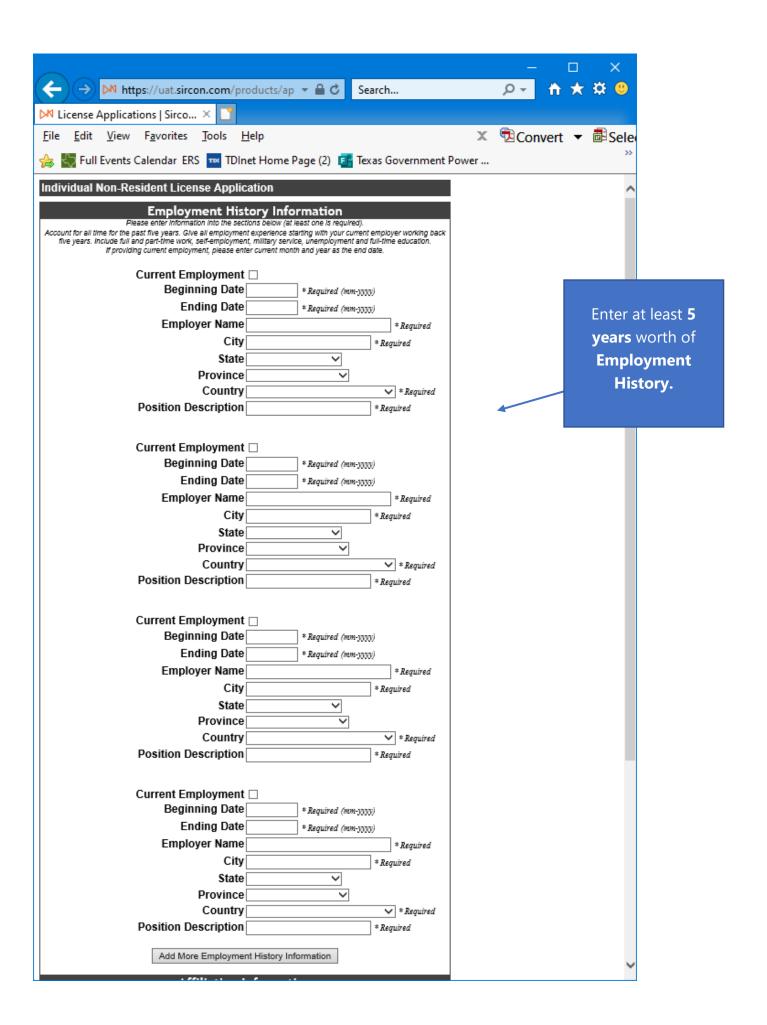


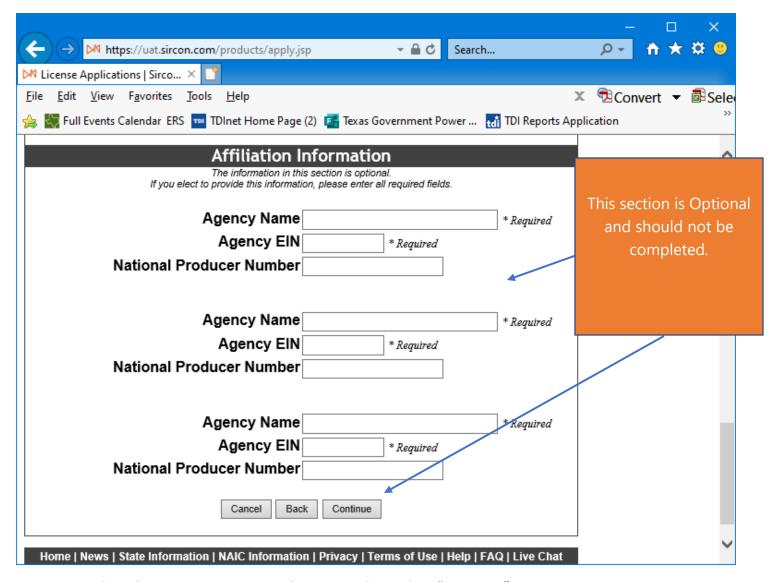
Select the "License Type", answer the Previously Licensed question, then select "Continue".







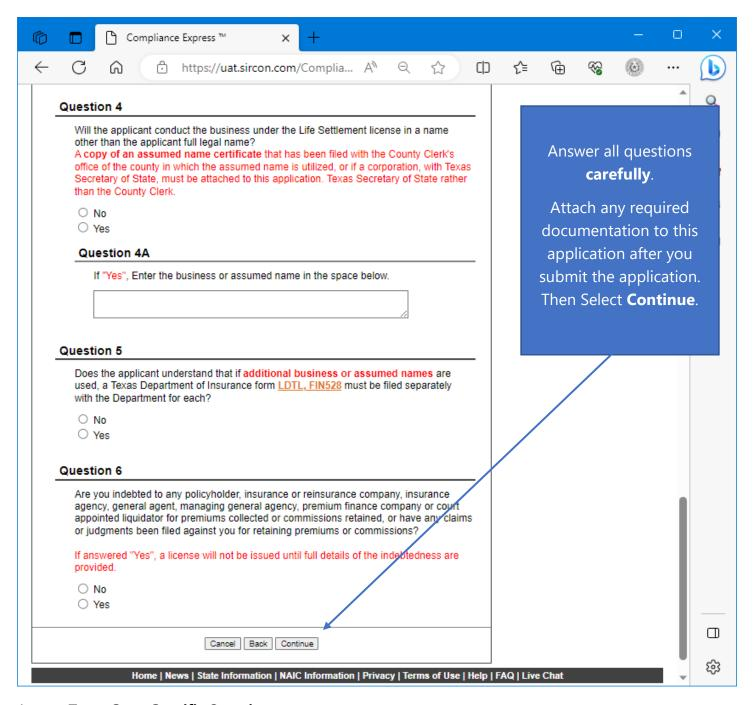




Do not Complete this Section, it is optional anyway. Then select "Continue".

☐ Compliance Express ™ × +						_	0	
C ♠ https://uat.sircon.com/Complia A	Q ☆	C(D	₹`≣	æ	€	(4)	•••	
dual Non-Resident License Application								C
s Individual Non-Resident Life Settlement License Questions							-1	
All questions are required unless otherwise specified use answer the following Texas Individual Non-Resident Life Settlement Licen	se						-1	_
estions							-1	
Question 1							-1	
I am a nonresident of Texas, and I meet the background information requirement follows:	ent as						-1	Ġ
I hold an active license in good standing in my resident state as reflected on the National Association of Insurance Commissioner's Producer Database.	•						-1	-
O No O Yes							-1	
Question 1A							-1	
Fingerprints will be used to check criminal history records of the Texas Department of Publ and the Federal Bureau of Investigation in accordance with applicable statutes.	ic Safety							
Are you claiming exemption from the requirement to submit a fingerprint re based on being an individual applicant with an active TX license and have	ceipt already							
submitted fingerprints to TDI with another license application? No				Answ	er all	quest	ions	
○ Yes					caref	ully.		
Question 1B				Attac	h any	/ requi	ired	
If Yes, please enter the following information TDI License Number:			(docun	nenta	tion to	this	
						after 		
Question 1C			S	ubmit	t the a	applica	ation.	
IdentoGo Receipt TCN # or UE ID:								
4								
Question 1D City Location:								
City Edication.								
Oversier 45								
Question 1E Date listed on fingerprint receipt (must be in mm-dd-yyyy format):								
Question 1F								
Please attach the required document once you submit the application. Fingerprint receipt will be attached to this application.								_
O No O Yes								
∪ res								ξ

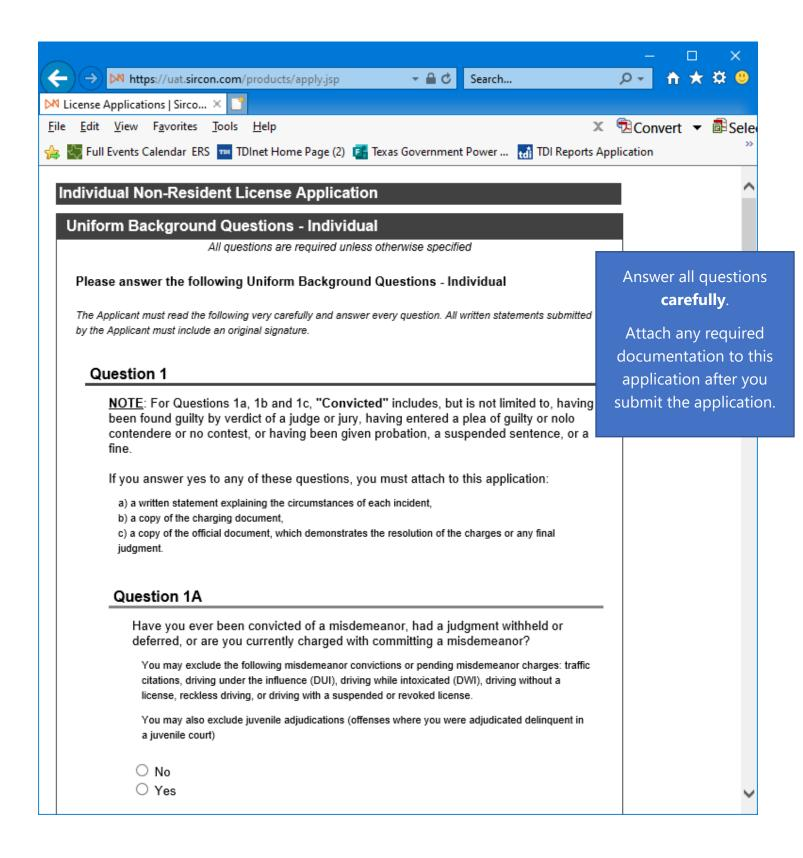
ĺ	ð 🗖	Co.	mplianc	e Express	тм	×	+									0	×
4	← C	6	Ô	https:/	/uat.sirco	n.com/	Complia.	A [®]	Q	$\stackrel{\wedge}{\Box}$		₹]	(H)	€	(4)		b
	Ques	tion 2									_					_	Q
	Do you qualify for Military processing? - If yes, attach DD214 supporting documentation. No Yes Question 2A Select how you qualify? A. Military service member: A person who is currently serving in (1) the armed forces of the United States, (2) a reserve component of the armed forces, including the National Guard, or (3) a state military service of any state. B. Military spouse: A person who is married to a military service member who is								g		A do	c a ttach cume	areful any re	all questions refully. any required atation to this ion after you			
	Doe may	Marine Co one of those tion 3 es the appli y be comme	tary vet rps, or se bran	eran: A p Coast Gu ches of th	ard of the e armed s	United Stervices.	t any actio) in an a	uxiliary s	plicant			suk	omit t	:he ap	plicat	ion.
	Q	Yes uestion 3 Agent for Se appointment as required i Enter the r	rvice of F including n the Tex name of	the name as Insuranc	and address se Code, Sed	of their ag c. 1111A.00	ent for servic 13.										
	Qı	uestion 3									_						
		Enter the 1 State, and			of the Ag	ent for S	ervice of P	rocess: (includin	g City,							
									_/,							~	(3)

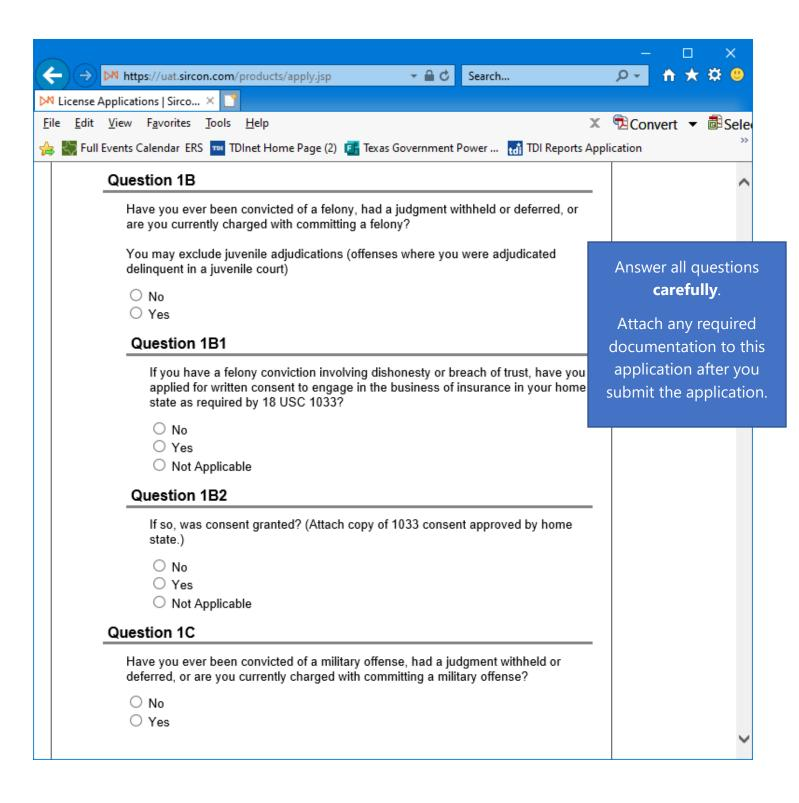


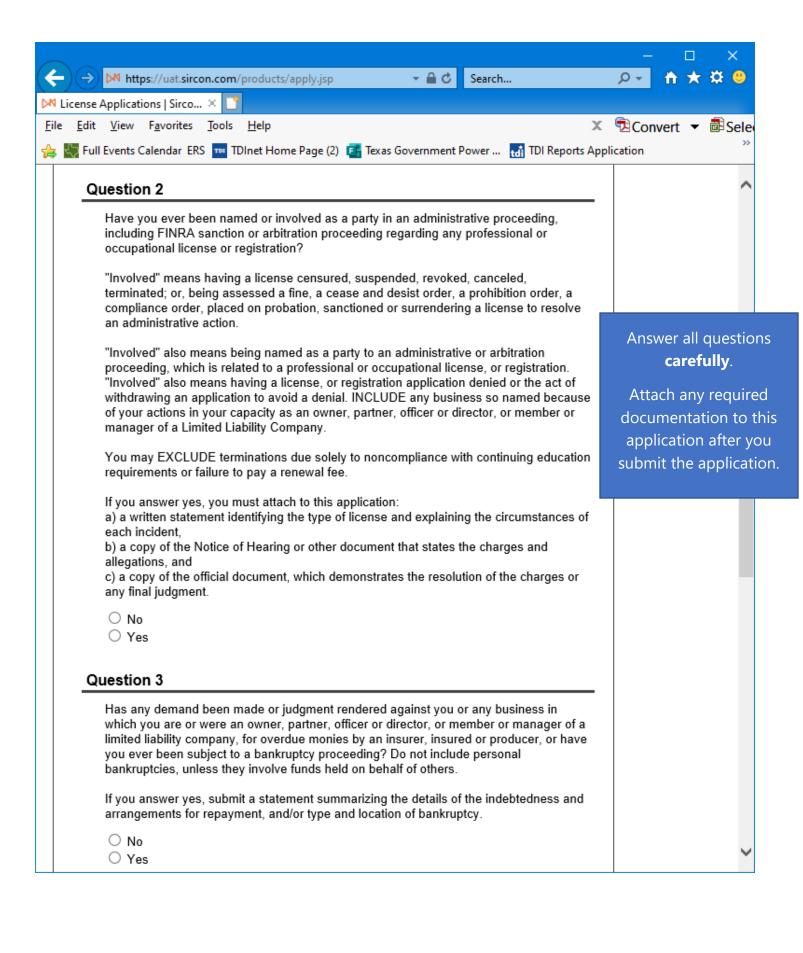
Answer **Texas State Specific Questions**.

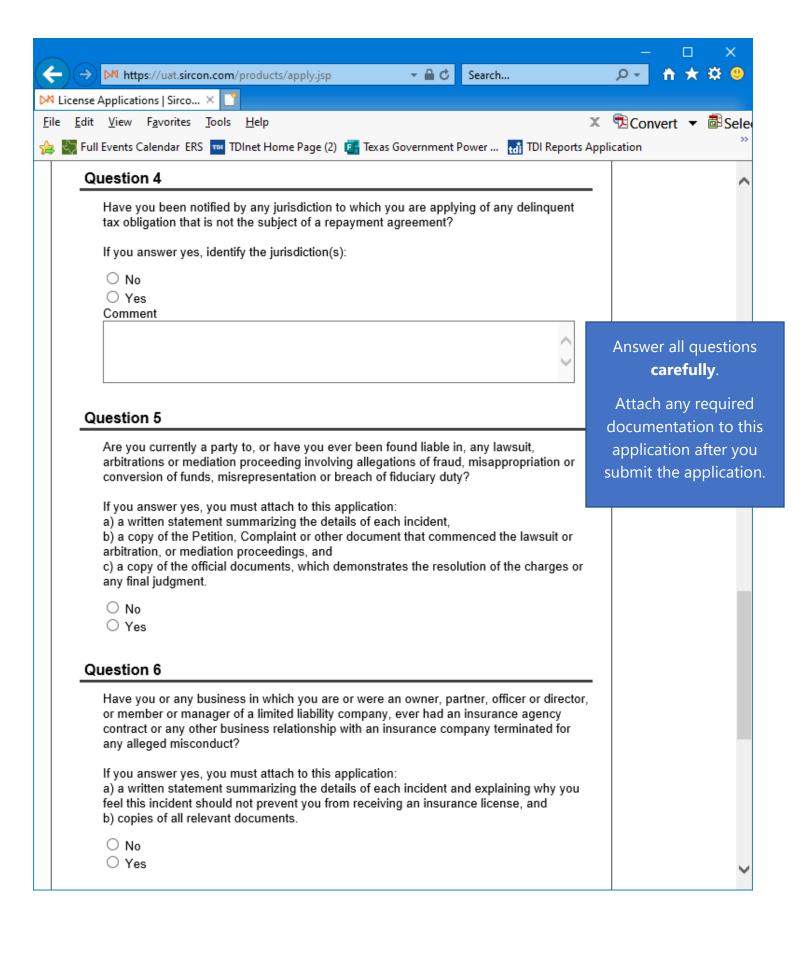
Select "Continue".

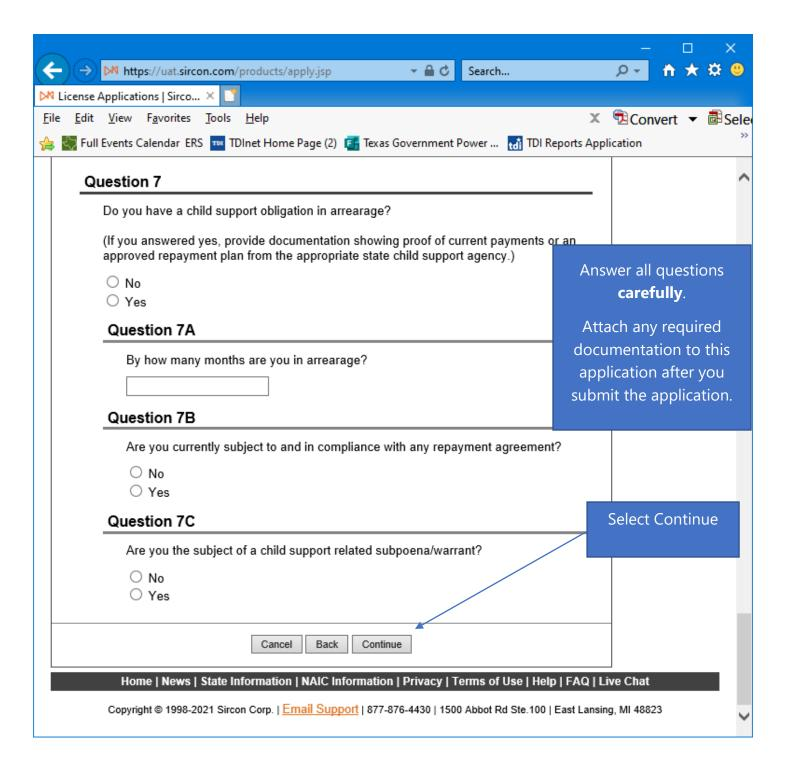
Answer all the **Universal Background** questions.

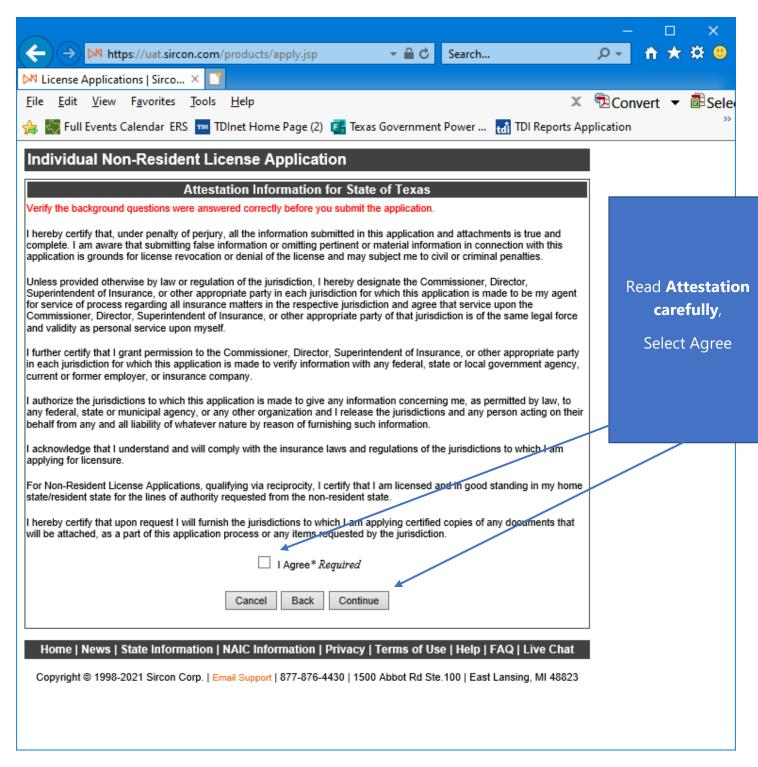




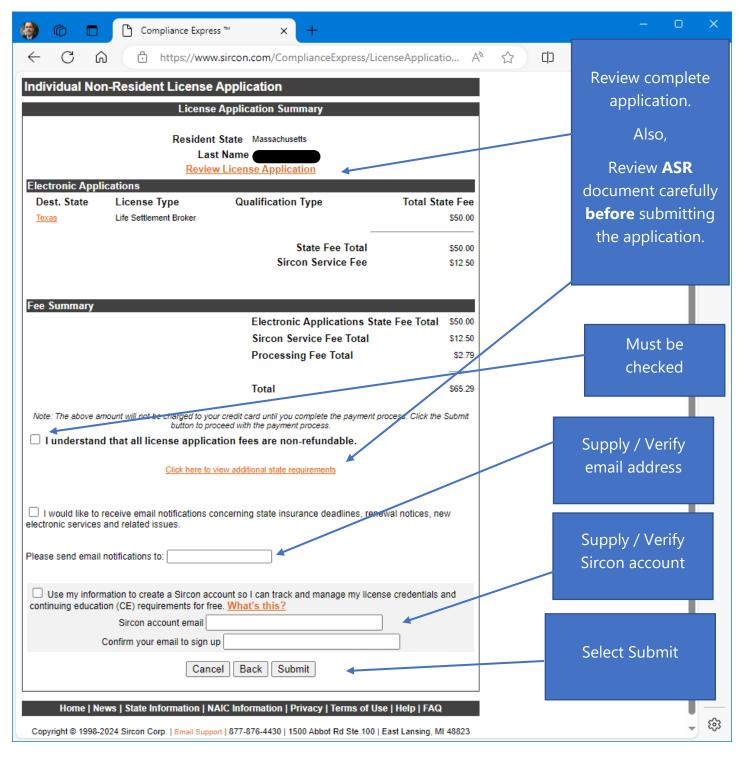








Read the Attestation carefully, then select "I Agree", then select "Continue".



The applicant must check the box next to "I understand that all license renewal fees are non-refundable."

Individual Non-Resident License Application

License Application Additional State Requirements

Texas - Life Settlement Broker

- Before Submitting Your Application Verify the License Type/Qualification selected is the correct License Type/Qualification.
- . To ensure proper processing of application, please note the following:
 - Enter all data for the application in Capital Letters only.
 - Do not enter a P.O. Box address in the Business address field.
 - Do not enter punctuation in any address field.
 - Verify the background questions were answered correctly before the application is submitted.
- Method of Submitting: After submitting your license application electronically to the Texas Department of Insul print a copy of the license application to retain for your own records; DO NOT mail it to the state.
- All required attachments including documentation required in response to a "Yes" answer on a background que
 or other requirements should be submitted to the state as follows:
 - (1) On the License Application Confirmation page or the License Application Activity Inquiry, the applicant will be offered the Attach Supporting Documents button (paperclip icon) in the Action column.
- (2) Click the button to open the Attach Supporting Documents page.
- (3) There you can browse for the electronic document on your computer system, provide a description to give c for the reviewer, and
- (4) upload the document(s) to the license application.
- If you do not have scan capability, send all the required documents along with a cover letter to the address liste below:
- Texas Department of Insurance

Agents Licensing Division PO Box 12030, MC-CO-AAL Austin, TX 78711-2030

Phone: (512) 676-6500

- Authorized submitters are allowed to enter license applications on behalf of the producer.
- The Fingerprint Receipt requirement may be waived if one of the following applies:
 - The Fingerprint Requirement is waived if the applicant holds an active resident license that is similar to the license requested on this application.
 - The individual holds an active TDI license and has already submitted fingerprints to TDI with another license application, or
 - The non-resident individual holds a current similar license in good standing in the individual's home state as
 reflected on the National Association of Insurance Commissioner's Producer Database.
- Fingerprinting

The fingerprint requirement is authorized in Texas Insurance Code 801.056 and amended 28 TAC 1.501 and 1.503-1.509. The complete text of the rule may be accessed at www.tdi.texas.gov/rules/2006/1003e-059.html.

The Texas Department of Insurance strongly encourages all resident applicants to utilize electronic fingerprinting through approved vendors as authorized under the rule.

Electronic fingerprinting is fast and accurate, and in most cases will avoid potential delays in the processing of your submission.

· Electronic Fingerprinting

View the Electronic Fingerprinting instructions at the following location:

https://www.tdi.texas.gov/agent/fingerprint-instructions.html.

(Fingerprints provided for an application will be used to check criminal history records of the Texas Department of Public Safety (DPS) and the Federal Bureau of Investigation (FBI), in accordance with applicable statutes).

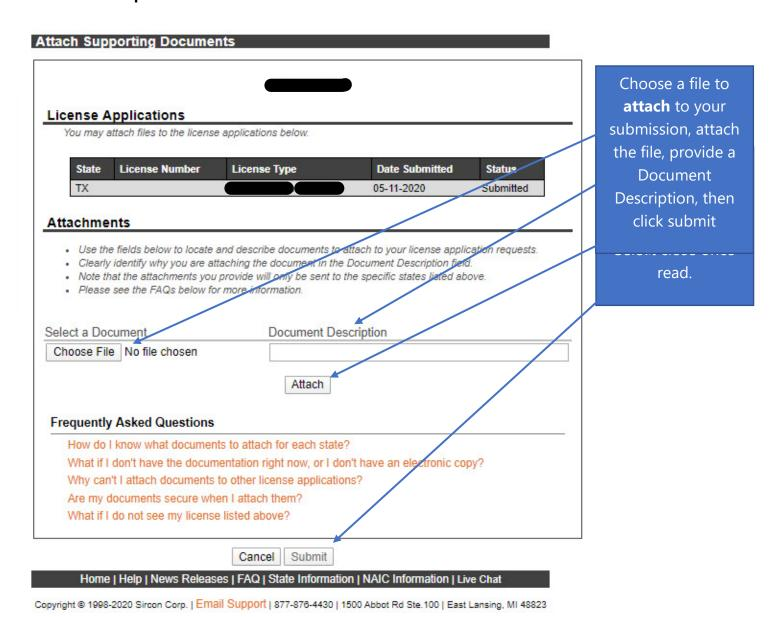
- Additional attachments required:
- Location of Books and Records and
 - Provide the address of the applicant's home office where all records are maintained
 - All branches operating in and out of Texas
 - The location of any single storage facility where books or records pertaining to the business of the captioned company applicant are, or will be stored
- Anti-Fraud Plan
 - Provide an anti-fraud plan as required by the <u>Texas Insurance Code Section 1111A.022</u>
- To check on the status of your application, please use the following steps:
 - In your web browser, go to www.sircon.com\Texas
 - Click on the "Check License Application Status" link in the left-hand column
 - . Enter your confirmation ID number, EIN and Producer Type
 - Click the Submit button
- Once your license application or renewal is approved, it may be printed at www.sircon.com\Texas. There will be no fee for printing your license for 30 days from the date the license application was approved.
- Once 30 days have passed since your license was approved, a processing fee will be charged to print your license.
- If you obtain a Sircon account (available at no cost), there is no fee for printing your license from your Sircon account
 at any time. Refer to www.sircon.com\Texas for information on Sircon accounts.

Close This Window

Review ASR document carefully.

Select close once read.

This is a **sample** of what you will see after you submit your application. This screen will provide you the opportunity to attach required documentation with your application submission. Be sure to provide a **Document Description** to each attached file.



Be sure to add a Document Description to each attached file.