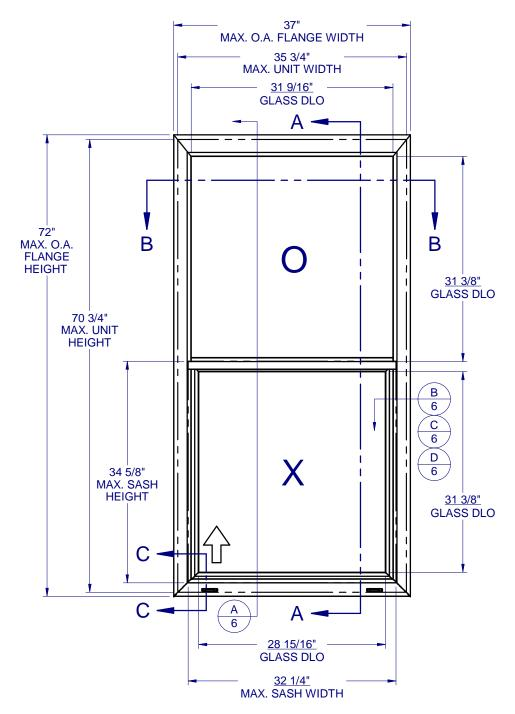
MODEL 8100 SYSTEMS 7 AND 9 SINGLE HUNG - LARGE MISSILE IMPACT



SYSTEM 7 (CAR 138-532/138-1092) SYSTEM 9 (CAR 138-533/138-1092)

TABLE OF CONTENTS

GENERAL NOTES & ELEVATIONS GLAZING DETAILS	
SECTION VIEWS & ALT. FRAME	
EXTRUSIONS & B.O.M	4
ANCHOR SCHEDULE & NOTES	5
INSTALLATION DETAILS	6

GENERAL NOTES:

- 1. THE PRODUCT SHOWN HEREIN IS DESIGNED AND MANUFACTURED TO COMPLY WITH THE REQUIREMENTS OF THE INTERNATIONAL BUILDING CODE (IBC) AND INTERNATIONAL RESIDENTIAL CODE (IRC), WITH TEXAS REVISIONS EFFECTIVE JANUARY 1, 2008.
- 2. GLAZING OPTIONS: (SEE SHEET 2)
- 3. CONFIGURATIONS: "O/X".
- 4. ANCHORAGE: THE 33 1/3% STRESS INCREASE HAS NOT BEEN USED IN THE DESIGN OF THIS PRODUCT. SEE SHEET 6 FOR ANCHOR DETAILS. WINDLOAD DURATION FACTOR Cd=1.6 WAS USED FOR WOOD ANCHOR CALCULATIONS.
- 5. PRODUCT APPROVED FOR IMPACT RESISTANCE. SHUTTERS ARE NOT REQUIRED.
- 6. ALL FRAMES AND VENTS FULLY WELDED. SMALL JOINT SEAM SEALANT USED AT FIXED MEETING RAIL AND JAMB.
- 7. SERIES / MODEL DESIGNATION SH-8100.
- 8. THE DESIGNATION X AND O STAND FOR THE FOLLOWING: X = OPERABLE SASH, O = FIXED SASH
- 9. SECTION CALLOUTS APPLY TO ALL ELEVATIONS IN A SIMILAR LOCATION.
- 10. WEEP SLOTS = 1/4" x 1-1/4" LOCATED 4" FROM BOTH ENDS.



1900 SW 44TH AVE. OCALA, FLORIDA 34474 WWW.CWS.CC

8100 PVC SINGLE HUNG IMPACT


DATE:

ВХ:

DESCRIPTION

9

REVISIONS





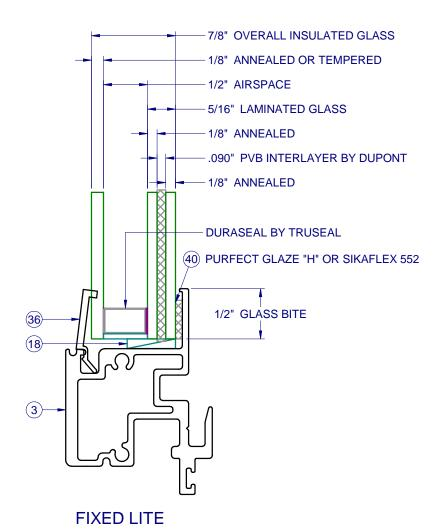
72 9/29/2016

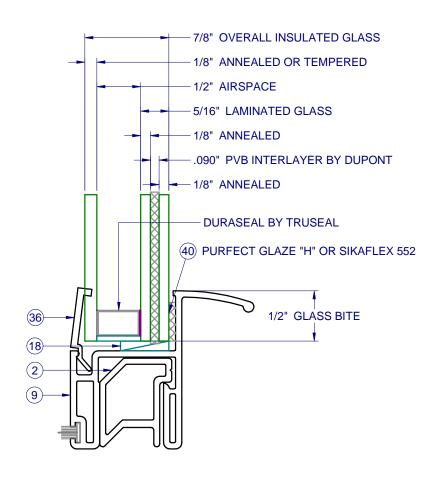
LUCAS A. TURNER, P.E. TX PE # 115094 1239 JABARA AVE. NORTH PORT, FL 34288 PH. 941-380-1574

SHEET DESCRIPTION:

GENERAL NOTES AND ELEVATIONS

DRAWN BY:	DATE:
EMK	11/12/15
DWG #:	REV.:
TDI-958	-
SCALE:	SHEET
1:15	1 OF 6






SASH LITE



1900 SW 44TH AVE. OCALA, FLORIDA 34474 WWW.CWS.CC

8100 PVC SINGLE HUNG IMPACT





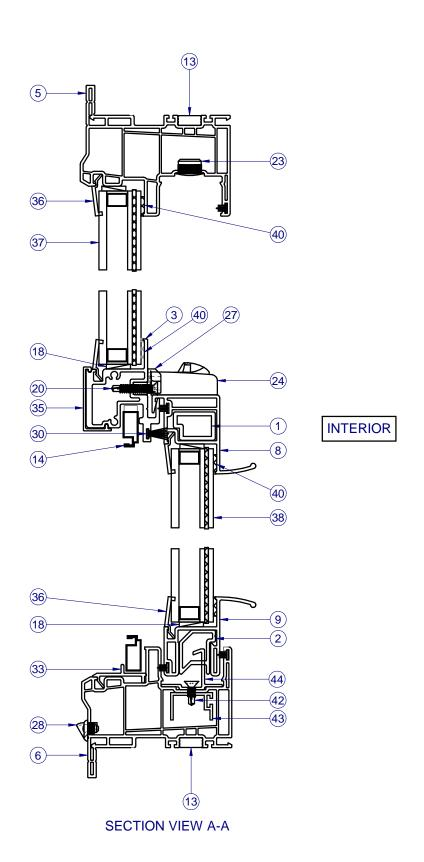
9/29/2016

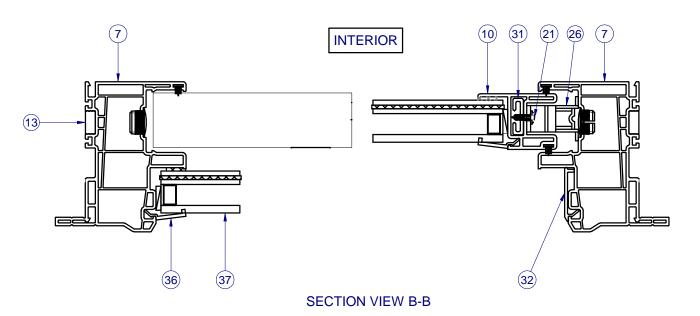
LUCAS A. TURNER, P.E. TX PE # 115094 1239 JABARA AVE. NORTH PORT, FL 34288 PH. 941-380-1574

SHEET DESCRIPTION:

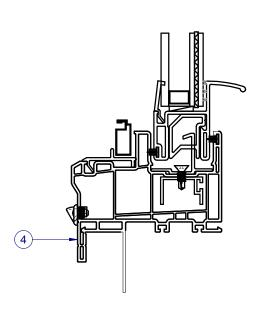
GLAZING DETAILS

DD AMAIN DV	DATE
DRAWN BY:	DATE:
EMK	11/12/15
DWG #:	REV.:
TDI-958	-
SCALE:	SHEET
1:1	2 OF 6





NOTE: LEFT SIDE SHOWS FIXED SECTION VIEW, RIGHT SIDE SHOWS SASH SECTION VIEW.



SECTION VIEW C-C ALTERNATE FIN FRAME





1900 SW 44TH AVE. OCALA, FLORIDA 34474 WWW.CWS.CC

8100 PVC **SINGLE HUNG IMPACT**

DATE:

ВҮ:







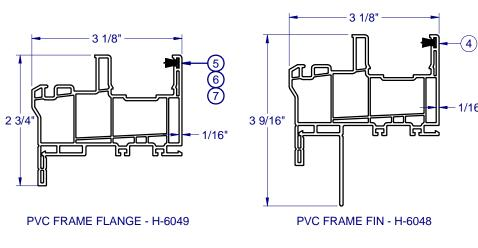
LUCAS A. TURNER, P.E. TX PE # 115094 1239 JABARA AVE. NORTH PORT, FL 34288 PH. 941-380-1574

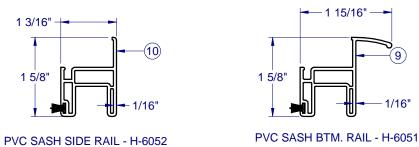
SHEET DESCRIPTION:

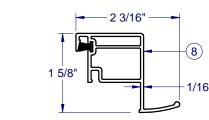
SECTION VIEWS

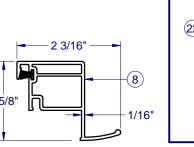
DRAWN BY:	DATE:
EMK	11/12/15
DWG #:	REV.:
TDI-958	-
SCALE:	SHEET
1:2	3 OF 6

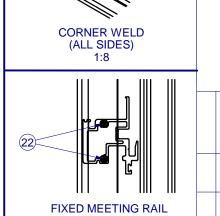
PARTS LIST				
ITEM	PART#	DESCRIPTION	MATERIAL	VENDOR
1	H-1497	Reinforcement for STR	ALUMINUM	KEYMARK
2	H-1699	Reinforcement for SBR	ALUMINUM	KEYMARK
3	H-1836	Alum. Fixed Meet. Rail	ALUMINUM	KEYMARK
4	H-6048	Main Frame, Fin, Single Hung	PVC	MIKRON
5	H-6049	Frame Head, Flg, Single Hung	PVC	MIKRON
6	H-6049	Frame Sill, Flg, Single Hung	PVC	MIKRON
7	H-6049	Frame Jamb, Flg, Single Hung	PVC	MIKRON
8	H-6050	Sash Top Rail	PVC	MIKRON
9	H-6051	Sash Bottom Rail	PVC	MIKRON
10	H-6052	Sash Side Rail	PVC	MIKRON
11	P-3029	Screen Pull tab	STEEL	HURLEY
12	P-3033	Screen Spring	STEEL	FLASCREEN
13	P-3113	Screw Support	RUBBER	TEAM PLASTIC
14	P-3218	Screen Frame	ALUMINUM	FLASCREEN
15	P-3228	Spline	VINYL FOAM	DAPA
16	P-3321	Screen Corner Key	NYLON	FLASCREEN
17	P-3342	Seam Sealer		SCHNEE
18	P-3352	Setting Block	RUBBER	FRANK LOWE
19	P-3429	Wstp., 0.270 x 0.187 back FinSea	NYLON	ULTRAFAB
20	P-3539	#8 x 3/4" Ph PH TEK	STEEL	FASTENAL
21	P-3541	#8 x 3/8 Pan Phil Tek	STEEL	FASTENAL
22	P-3581	Screen Cloth	VINYL	WIER
23	P-3752	Hole Plug, 1/2"	NYLON	M&M
24	P-3783	Lock, Impact		INTERLOCK
25	P-4051	#8 x 1 1/4" Ph Fh TEK, Wht.	STEEL	FASTENAL
26	P-4056	Sash Cam	NYLON	M&M
27	P-4069	Keeper, Impact	ZAMAC	SULLIVAN
28	P-4479	Weep Housing & Flap Assm.	PVC	M&M
29	P-4638	#8 x 2 1/2 Phil Truss SMS	STEEL	FASTENAL
30	P-4959	Wstp., 0.420 x 0.187 back FinSea	NYLON	ULTRAFAB
31	S-1498	Reinforcement for SSR	ALUMINUM	KEYMARK
32	S-6013	Screen Support	PVC	MIKRON
33	S-6014	Screen Adaptor	PVC	MIKRON
34	S-6025	Sash Stop	PVC	MIKRON
35	S-6063	Fixed Rail Cover	PVC	MIKRON
36	S-6064	Glazing Bead	PVC	MIKRON
37	FIXED	SEE SHEET 2	GLASS	CARDINAL
38	SASH	SEE SHEET 2	GLASS	CARDINAL
39		Block & Tackle Balance	STEEL	BSI
40		Purfect Glaze "H" or Sikaflex 552	SILICONE	HENKEL / SIKA
41		#10 x 2" Pan Phil sms	STEEL	FASTENAL
42	P-4657	#8 x 1 1/2" Phil Flat TEK	STEEL	FASTENAL
43	S-1112	Reinforcement, Hook	ALUMINUM	KEYMARK
44	S-1577	Frame Hook	ALUMINUM	KEYMARK








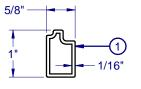


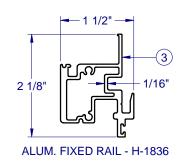


FRAME CORNER CONSTRUCTION

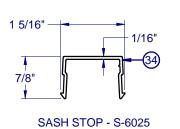


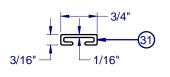






PVC SASH TOP RAIL - H-6050



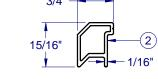


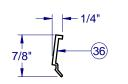
REINF. S.B.R./S.S.R. - S-1498

1 3/16" -

1 5/8"

1 1/8"

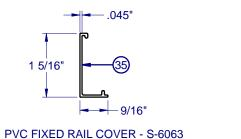




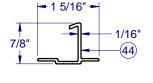
REINF. BTM RAIL - H-1699

PVC GLAZING BEAD - S-6064

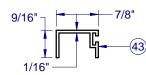
PVC SCREEN ADAPTOR - S-6014



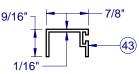




ALUM. FRAME HOOK - S-1577



ALUM. REINF. HOOK - S-1112



1900 SW 44TH AVE. OCALA, FLORIDA 34474 WWW.CWS.CC

WINDOW SYSTEMS

8100 PVC **SINGLE HUNG IMPACT**





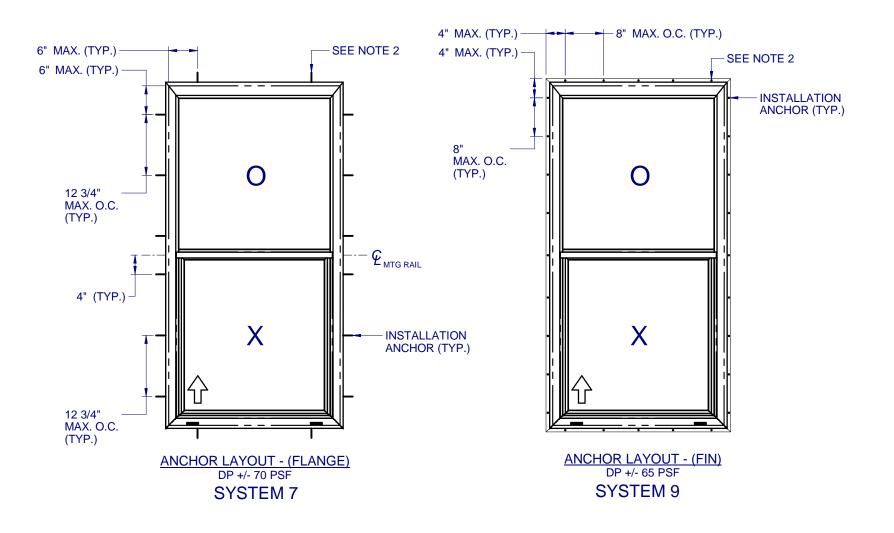


LUCAS A. TURNER, P.E. TX PE # 115094 1239 JABARA AVE. NORTH PORT, FL 34288 PH. 941-380-1574

SHEET DESCRIPTION:

BOM AND EXTRUSIONS

DRAWN BY:	DATE:
EMK	11/12/15
DWG #:	REV.:
TDI-958	-
SCALE:	SHEET
1:2	4 OF 6




NOTES:

- 1. INSTALL ONE ANCHOR AT EACH INSTALLATION LOCATION. SILL ANCHOR SPACING SAME AS HEAD.
- 2. SHIM AS REQ AT EACH INSTALLATION ANCHOR USING LOAD BEARING SHIMS. MAX. ALLOWABLE SHIM STACK TO BE 1/4". USE SHIMS WHERE SPACE GREATER THAN 1/16" IS PRESENT. LOAD BEARING SHIMS SHALL BE CONSTRUCTED OF HIGH DENSITY PLASTIC OR BETTER. WOOD SHIMS ARE NOT ALLOWED.
- 3. ANCHOR TYPE, SIZE, SPACING AND EMBEDMENT SHALL BE AS SPECIFIED IN THESE DRAWINGS, SEE TABLE 1, SHEET 6.
- 4. ALL INSTALLATION ANCHORS MUST BE MADE OF OR PROTECTED WITH A CORROSION RESISTANT MATERIAL OR COATING. DISSIMILAR METALS OR MATERIALS IN CONTACT WITH PRESSURE TREATED WOOD MUST BE PROTECTED TO PREVENT REACTION.
- 5. INSTALLATION ANCHORS SHALL BE IN ACCORDANCE WITH ANCHOR MANUFACTURER'S INSTALLATION INSTRUCTIONS, AND ANCHORS SHALL NOT BE USED IN SUBSTRATES WITH STRENGTHS LESS THAN THE MINIMUM SPECIFIED IN TABLE 1, SHEET 6.
- 6. ANCHOR EMBEDMENT TO SUBSTRATE SHALL BE BEYOND WALL DRESSING OR STUCCO. FOR CONCRETE/CMU OPENINGS, EMBEDMENT SHALL BE BEYOND WOOD BUCKS, IF USED, INTO SUBSTRATE. INSTALLATIONS TO SOLID CONCRETE OR GROUT-FILLED CMU MAY INCLUDE BUT DO NOT REQUIRE 1X WOOD BUCKS BETWEEN THE PRODUCT AND THE SUBSTRATE. INSTALLATIONS TO HOLLOW CMU REQUIRE THE USE OF 1X BUCKS BETWEEN THE PRODUCT AND SUBSTRATE.
- 7. A MINIMUM CENTER-TO-CENTER SPACING SHALL BE MAINTAINED BETWEEN ALL FASTENERS: 3" FOR MASONRY, 1" FOR WOOD AND METAL.
- 8. WOOD OR MASONRY OPENINGS, BUCKS AND BUCK FASTENERS SHALL BE PROPERLY DESIGNED BY THE ARCHITECT OR ENGINEER OF RECORD AND INSTALLED TO TRANSFER WIND LOADS TO THE STRUCTURE. SUBSTRATES SHALL MEET THE MINIMUM STRENGTH REQUIREMENTS AS SHOWN IN TABLE1, SHEET 6. CONCRETE AND MASONRY SUBSTRATES MAY NOT BE CRACKED.
- 9. SEALING AND FLASHING STRATEGIES FOR OVERALL WATER RESISTANCE OF INSTALLATION SHALL BE DONE BY OTHERS FOLLOWING THE CURRENT VERSION OF THE REFERENCE DOCUMENTS: FMA/AAMA 100(FIN WINDOWS), FMA/AAMA 200(FLANGE WINDOWS), FMA/WDMA 250(BOX WINDOWS), FMA/AAMA/WDMA 300(EXTERIOR DOORS)



1900 SW 44TH AVE. OCALA, FLORIDA 34474 WWW.CWS.CC

8100 PVC SINGLE HUNG IMPACT





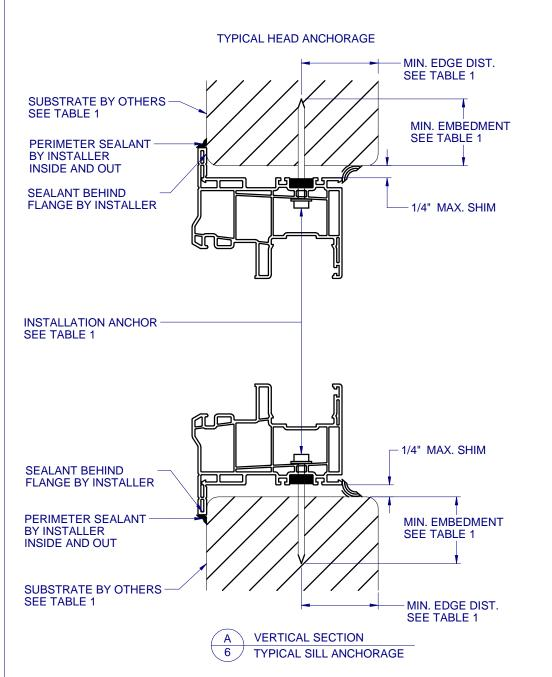


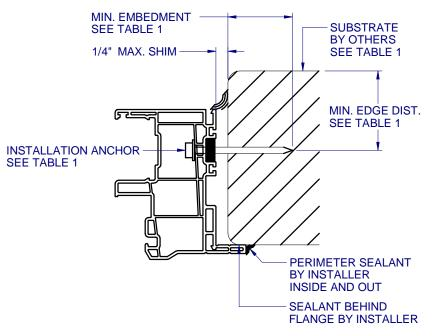
LUCAS A. TURNER, P.E. TX PE # 115094 1239 JABARA AVE. NORTH PORT, FL 34288 PH. 941-380-1574

SHEET DESCRIPTION:

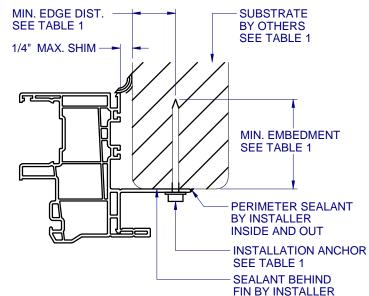
ANCHOR SCHEDULE AND NOTES

DRAWN BY:	DATE:
EMK	11/12/15
DWG #:	REV.:
TDI-958	-
SCALE:	SHEET
1:20	5 OF 6





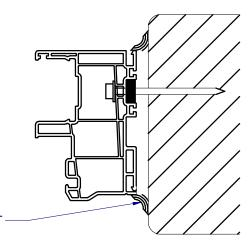
B HORIZONTAL SECTION
6 TYPICAL JAMB ANCHORAGE



C HORIZONTAL SECTION

6 TYPICAL FIN ANCHORAGE

HEAD AND SILL SIMILAR FOR FIN INSTALLATION



PERIMETER SEALANT BY INSTALLER INSIDE AND OUT

D HORIZONTAL SECTION

6 BOX FRAME INSTALLATION
HEAD AND SILL SIMILAR FOR BOX INSTALLATION


FLANGE REMOVAL NOTE: PARTIALLY OR FULLY REMOVING THE FLANGE, UP TO AND INCLUDING A BOX-FRAME APPLICATION IS ACCEPTABLE PROVIDED

- MIN. 1/4" FILLET OF CONSTRUCTION-GRADE ADHESIVE CAULK IS APPLIED INSIDE AND OUT, FULL PERIMETER, BY INSTALLER.
- PRODUCT ANCHORAGE IS IN ACCORDANCE WITH REQUIREMENTS AS SHOWN FOR FLANGE WINDOWS.



1900 SW 44TH AVE. OCALA, FLORIDA 34474 WWW.CWS.CC

8100 PVC SINGLE HUNG IMPACT





ZZ 9/29/2016

LUCAS A. TURNER, P.E. TX PE # 115094 1239 JABARA AVE. NORTH PORT, FL 34288 PH. 941-380-1574

SHEET DESCRIPTION:

INSTALLATION DETAILS

):	DRAWN BY:	DATE:
	EMK	11/12/15
	DWG #:	REV.:
	TDI-958	-
	SCALE:	SHEET
	1:2	6 OF 6

