

ASTM A1008 TYPE B STEEL GALVANIZED IN ACCORDANCE WITH

ASTM A123, G90 ZINC COATING

OR TYPE 304 STAINLESS STEEL OR

TYPE 316 STAINLESS STEEL

ORIGINAL ISSUE TJE 1677 09/02/15 HOOD SUPPORT UPDATE; 2018 IBC MAN 03/09/20 2028

GENERAL NOTES:

REVISION

1. THESE PRODUCT EVALUATION DOCUMENTS REPRESENT A ROLL-UP DOOR ASSEMBLY DESIGNED AND TESTED IN ACCORDANCE WITH THE STANDARD BUILDING CODE, THE 2018 INTERNATIONAL BUILDING CODE, AND

THE FLORIDA BUILDING CODE.

2. THIS ROLL-UP DOOR HAS BEEN TESTED FOR UNIFORM STATIC PRESSURE, IMPACT AND FATIGUE RESISTANCE IN ACCORDANCE WITH THE FBC TEST PROTOCOLS FOR HIGH VELOCITY HURRICANE ZONES TAS 201, TAS 202, AND

3. ANALYSIS OF FASTENERS AND COMPONENTS IS BASED ON A MAXIMUM 40 PSF DESIGN WIND PRESSURE AND APPLICABLE TESTED LOADING CONDITIONS, AS NOTED.

4. A 33% INCREASE IN ALLOWABLE STRESS HAS NOT BEEN USED IN THE DESIGN OF THIS PRODUCT.

5. DETERMINE THE POSITIVE AND NEGATIVE DESIGN LOADS TO USE WHEN REFERENCING THESE DOCUMENTS IN ACCORDANCE WITH THE GOVERNING CODE AND GOVERNING WIND VELOCITY.

6. THESE PRODUCT EVALUATION DOCUMENTS ARE PREPARED BY THE PRODUCT ENGINEER AND ARE GENERIC. THEY DO NOT INCLUDE INFORMATION PREPARED FOR A SPECIFIC SITE.

7. THESE PRODUCT EVALUATION DOCUMENTS ARE NOT VALID FOR PERMIT WITHOUT ORIGINAL SIGNATURE, DATE AND EMBOSSED SEAL ON EACH PERMIT COPY, WHETHER OR NOT A MASTER APPROVAL DOCUMENT IS ON FILE WITH A MUNICIPALITY OR OTHER GOVERNING AGENCY.

8. THESE PRODUCT EVALUATION DOCUMENTS ARE SUITABLE TO BE

APPLIED BY THE CONTRACTOR PROVIDED THE CONTRACTOR DOES NOT DEVIATE FROM THE CONDITIONS DETAILED HEREIN AND THE CONTRACTOR VERIFIES THE EXISTING STRUCTURE IS CAPABLE OF SUPPORTING THE SUPERIMPOSED LOADS Vx & Vy ON THE JAMBS OF THE DOOR.

9. ALTERATIONS OR ADDITIONS TO THIS DOCUMENT ARE NOT PERMITTED. 10. WHEN THE SITE CONDITIONS DEVIATE FROM THESE PRODUCT EVALUATION DOCUMENTS, SITE SPECIFIC DOCUMENTS SHALL BE PREPARED BY A DULY LICENSED AND REGISTERED ENGINEER OR

11. IF THE DEVIATING SITE SPECIFIC DOCUMENTS ARE PREPARED BY A DELEGATED REGISTERED ENGINEER OR ARCHITECT, SAID DOCUMENTS SHALL BEAR THE DATE, SIGNATURE, AND EMBOSSED SEAL OF THE DELEGATED ENGINEER OR ARCHITECT AND SHALL BE SUBMITTED TO THE

PROJECT ENGINEER FOR REVIEW. 12. ALL BOLTS AND WASHERS SHALL BE GALVANIZED STEEL OR STAINLESS STEEL WITH A MINIMUM TENSILE STRENGTH OF 60 K.S.I.

13. ALL WINDLOCK RIVETS SHALL BE 1/8" RIVETS IFI GRADE 30, 50, or 51

WITH A MINIMUM TENSILE STRENGTH OF 425 Lbs.. AND SHEAR STRENGTH OF 295 Lbs., U.O.N.. RIVETS TO BE INSTALLED IN ALL WINDLOCK HOLES 14. ALL WELDING SHALL BE PERFORMED BY QUALIFIED WELDERS IN ACCORDANCE WITH A.W.S. SPECIFICATIONS, LATEST EDITION. ALL WELDING ELECTRODES SHALL CONFORM TO A.W.S. A5.1 GRADE E-70. MINIMUM WELDING PROCESSES SHALL BE ARC WELDING A.W.S. E7014 OR MIG

WELDING A.W.S. ER70S-6. 15. ANCHOR NOTES:

P: 800.503.3667

A. EMBEDMENT LENGTH DOES NOT INCLUDE STUCCO FINISH.
B. ANCHORS SHALL BE INSTALLED IN ACCORDANCE WITH MANUFACTURERS SPECIFICATIONS.

16. DOOR MAY BE INSTALLED ON THE INSIDE OR OUTSIDE OF AN EXTERIOR



AWN PATOICK KELLE

ENTREMATIC 165 CARRIAGE COURT WINSTON SALEM, NC 27105

0.000 = +/-0.031FRACTIONAL = +/- 1/32

Unless otherwise specified,

dimensions are in inches &

tolerances are:

BY

DATE

E.C.O.

W: AMARR.COM E: ASK.AMARR@ENTREMATIC.COM DRAWN BY:

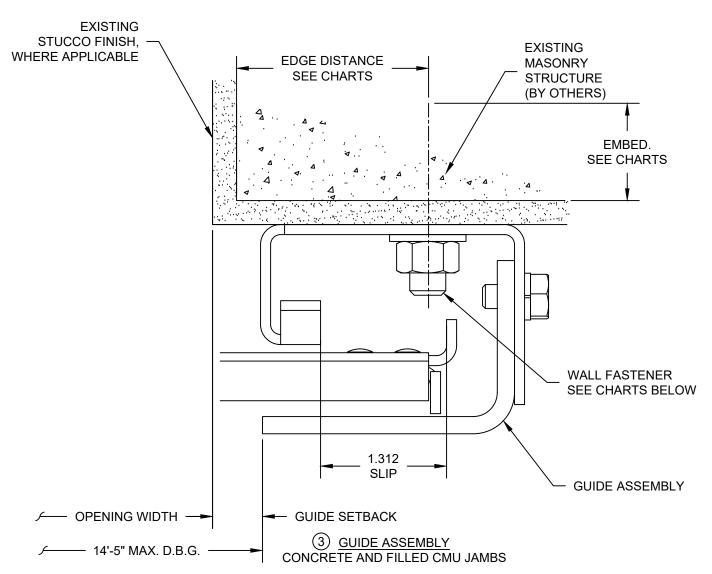
ANGLES = +/- 1/2 DEG SIZE: SCALE: SHEET: 2/5

1:1

WIND LOAD CONFIGURATION **ROLLING STEEL COUNTER DOOR** CP0005 SLAT IMPACT RATED

TJE DWG NO:

ES-16-76-AMARR

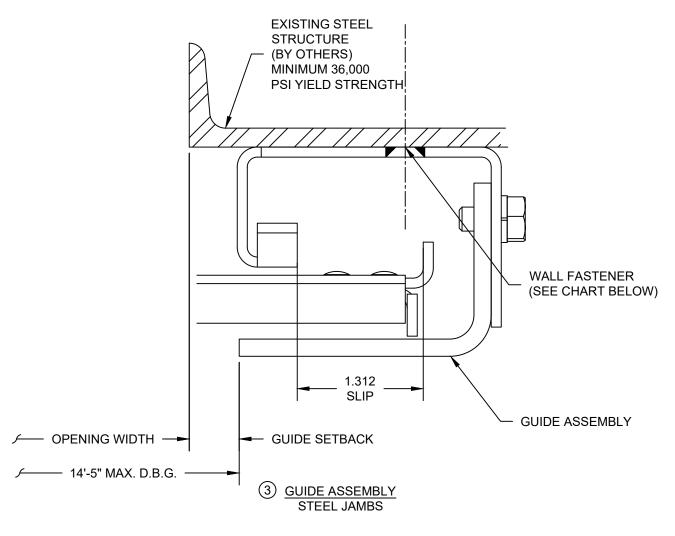


MAXIMUM CONCRETE FASTENER SPACING						
MIN. CONCRETE	SIMPSON WEDGE ALL (2 5/8 MIN EMBED)		HILTI KWIK BOLT 3 (2 3/8 MIN. EMBED)		ITW REDHEAD TRUBOLT (3 MIN. EMBED)	
STRENGTH (psi)	1 3/4 MIN.	2 1/4 MIN.	1 3/4 MIN.	2 1/4 MIN.	2 1/4 MIN.	
	EDGE DISTANCE	EDGE DISTANCE	EDGE DISTANCE	EDGE DISTANCE	EDGE DISTANCE	
2000	10 (9 1/2)	12 (11)	12	12	11	
3000	11 (11)	12 (12)	12	12	12	

NOTE: ALL SPACINGS ARE BASED ON CARBON STEEL ANCHORS. STAINLESS STEEL SIMPSON ANCHORS MAY BE PROVIDED WITH THE SPACING LISTED IN THE PARENTHESIS (). STAINLESS STEEL HILTI ANCHORS ARE NOT AVAILABLE UNDER THIS APPROVAL. STAINLESS STEEL ITW REDHEAD ANCHORS MAY BE PROVIDED WITH THE LISTED SPACING.

MAXIMUM FILLED CMU FASTENER SPACING				
MIN. JAMB	4 MIN. EDGE DISTANCE			
STRENGTH (psi)	HILTI KWIK BOLT 3 (2 1/2 MIN. EMBED)	SIMPSON STRONG BOLT 2 (2 5/8 MIN. EMBED)		
1500	8	8		
NOTE: ALL SPACINGS ARE BASED ON CARBON STEEL ANCHORS. STAINLESS STEEL ANCHORS ARE NOT AVAILABLE UNDER THIS APPROVAL.				

L'TR	REVISION	DATE	BY	E.C.O.
*	ORIGINAL ISSUE	09/02/15	TJE	1677
Α	HOOD SUPPORT UPDATE; 2018 IBC	03/09/20	MAN	2028



FASTENER	FASTENER 3/8-16 SCREW (THROUGH BOLTED)		SCREW & TAPPED)	1/8" FILLET WELD FULLY AROUND SLOT	
MIN. JAMB MAT. THICK.	1/8	1/8	3/16	1/8	
SPACING	12	8	12	12	



ENTREMATIC 165 CARRIAGE COURT WINSTON SALEM, NC 27105

P: 800.503.3667 W: AMARR.COM E: ASK.AMARR@ENTREMATIC.COM Unless otherwise specified, dimensions are in inches & tolerances are:

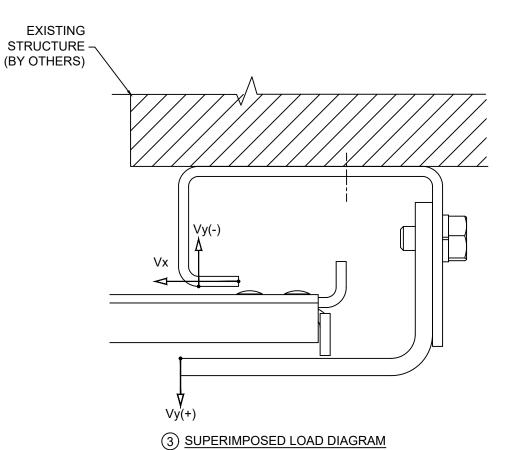
0.000 = +/- 0.031FRACTIONAL = +/- 1/32 ANGLES = +/- 1/2 DEG

3/5

WIND LOAD CONFIGURATION **ROLLING STEEL COUNTER DOOR** CP0005 SLAT IMPACT RATED

SCALE: SHEET: DRAWN BY: SIZE: TJE 1:1

DWG NO: ES-16-76-AMARR



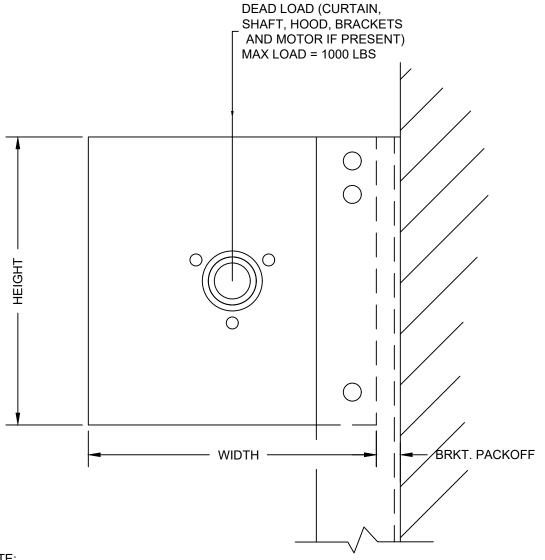
NOTE:

Vx & Vy ARE IN-PLANE AND OUT-OF-PLANE COMPONENTS OF THE REACTION, RESPECTIVELY, RESULTING FROM WIND LOADS ON THE ROLL-UP DOOR. THE EXISTING STRUCTURE SHALL BE CAPABLE OF RESISTING Vx & Vy FORCES SHOWN AND THE CORRESPONDING REACTIONS DUE TO THE ECCENTRICITIES OF THESE FORCES.

DESIGN AND/OR ANALYSIS OF EXISTING STRUCTURE(S) SHALL BE THE RESPONSIBILITY OF OTHERS.

UNREDUCED WIND FORCES				
ON BUILDING STRUCTURE				
(LBS/ FOOT OF HEIGHT)				
POSI	TIVE	NEGATIVE		
Vx	521	Vx	523	
Vy	287	Vy	287	

L'TR	REVISION	DATE	BY	E.C.O.
*	ORIGINAL ISSUE	09/02/15	TJE	1677
Α	HOOD SUPPORT UPDATE; 2018 IBC	03/09/20	MAN	2028



NOTE:
BRACKET HEIGHT AND WIDTH DIMENSION ARE TYPICALLY EQUAL TO COIL DIMENSION (14" MAXIMUM) ACUTAL DIMENSION MAY INCREASE BASED ON OPERATION METHOD OF DOOR.





ENTREMATIC 165 CARRIAGE COURT WINSTON SALEM, NC 27105

P: 800.503.3667 W: AMARR.COM E: ASK.AMARR@ENTREMATIC.COM Unless otherwise specified, dimensions are in inches & tolerances are:

0.000 = +/- 0.031 FRACTIONAL = +/- 1/32 ANGLES = +/- 1/2 DEG

SCALE: SHEET:

NTS 4/5

E: WIND LOAD CONFIGURATION ROLLING STEEL COUNTER DOOR CP0005 SLAT IMPACT RATED

TJE DWG NO:

DRAWN BY:

DWG NO: ES-16-76-AMARR

SIZE:

