REVISIONS				
REV	DESCRIPTION	DATE	APPROVED	
А	REVISED PER NEW CODE	02/09/2021	R.L.	

### NOTES:

- 1. THE PRODUCT SHOWN HEREIN IS DESIGNED AND MANUFACTURED TO COMPLY WITH REQUIREMENTS OF THE 2018 IBC AND 2018 IRC.
- 2. WOOD FRAMING AND MASONRY OPENING TO BE DESIGNED AND ANCHORED TO PROPERLY TRANSFER ALL LOADS TO STRUCTURE. FRAMING AND MASONRY OPENING IS THE RESPONSIBILITY OF THE ARCHITECT OR ENGINEER OF RECORD.
- 3. 1X BUCK OVER MASONRY/CONCRETE IS OPTIONAL.
- 4. WHERE SHIM OR BUCK THICKNESS IS LESS THAN 1-1/2" WINDOW UNITS MUST BE ANCHORED THROUGH THE FRAME IN ACCORDANCE WITH MANUFACTURER'S PUBLISHED INSTALLATION INSTRUCTIONS. ANCHORS SHALL BE SECURELY FASTENED DIRECTLY INTO MASONRY, CONCRETE OR OTHER STRUCTURAL SUBSTRATE MATERIAL.
- 5. WHERE WOOD BUCK THICKNESS IS 1-1/2" OR GREATER, BUCK SHALL BE SECURELY FASTENED TO MASONRY, CONCRETE OR OTHER STRUCTURAL SUBSTRATE. WINDOW UNITS MAY BE ANCHORED THROUGH FRAME TO SECURED WOOD BUCK IN ACCORDANCE WITH MANUFACTURER'S PUBLISHED INSTALLATION INSTRUCTIONS.
- 6. WHERE 1X BUCK IS NOT USED DISSIMILAR MATERIALS MUST BE SEPARATED WITH APPROVED COATING OR MEMBRANE. SELECTION OF COATING OR MEMBRANE IS THE RESPONSIBILITY OF THE ARCHITECT OR ENGINEER OF RECORD.
- 7. BUCKS SHALL EXTEND BEYOND WINDOW INTERIOR FACE SO THAT FULL FRAME SUPPORT IS PROVIDED.
- 8. SHIM AS REQUIRED AT EACH ANCHOR LOCATION WITH LOAD BEARING SHIM. SHIM WHERE SPACE OF 1/16" OR GREATER OCCURS. MAXIMUM ALLOWABLE SHIM STACK TO BE 1/4".
- 9. SHIMS SHALL BE LOCATED, APPLIED AND MADE FROM MATERIALS AND THICKNESS CAPABLE OF SUSTAINING APPLICABLE LOADS.
- 10. WIND LOAD DURATION FACTOR Cd=1.6 WAS USED FOR WOOD ANCHOR CALCULATIONS.
- 11. FRAME MATERIAL: FOAM PVC CO-EX.
- 12. UNITS MUST BE GLAZED PER ASTM E1300 WITH SAFETY GLAZING.
- 13. APPROVED IMPACT PROTECTIVE SYSTEM <u>IS REQUIRED</u> FOR THIS PRODUCT IN WIND BORNE DEBRIS REGIONS.

SHEET NO.

2

3 - 5

6

NOTES

ELEVATION

COMPONENTS

INSTALLATION DETAILS

14. FOR ANCHORING THROUGH FRAME INTO WOOD FRAMING OR 2X BUCK USE #10 WOOD SCREWS WITH SUFFICIENT LENGTH TO ACHIEVE A 1 1/4" MINIMUM EMBEDMENT INTO SUBSTRATE. LOCATE ANCHORS AS SHOWN IN ELEVATIONS AND INSTALLATION DETAILS.

- 15. FOR ANCHORING THROUGH FRAME INTO MASONRY/CONCRETE USE 1/4" ELCO CRETE-FLEX WITH SUFFICIENT LENGTH TO ACHIEVE A 1 1/4" MINIMUM EMBEDMENT INTO SUBSTRATE WITH 2" MINIMUM EDGE DISTANCE. LOCATE ANCHORS AS SHOWN IN ELEVATIONS AND INSTALLATION DETAILS.
- 16. FOR ANCHORING THROUGH FRAME INTO METAL STRUCTURE USE #10 SMS OR SELF DRILLING SCREWS WITH SUFFICIENT LENGTH TO ACHIEVE 3 THREADS MINIMUM BEYOND STRUCTURE INTERIOR WALL. LOCATE ANCHORS AS SHOWN IN ELEVATIONS AND INSTALLATION DETAILS.
- 17. ALL FASTENERS TO BE CORROSION RESISTANT.
- 18. INSTALLATION ANCHORS SHALL BE INSTALLED IN ACCORDANCE WITH ANCHOR MANUFACTURER'S INSTALLATION INSTRUCTIONS AND ANCHORS SHALL NOT BE USED IN SUBSTRATES WITH STRENGTHS LESS THAN THE MINIMUM STRENGTH SPECIFIED BELOW:
  - A. WOOD: MINIMUM SPECIFIC GRAVITY OF G=0.42
  - B. CONCRETE: MINIMUM COMPRESSIVE STRENGTH OF 2,000 PSI.
  - C. MASONRY: HOLLOW/FILLED BLOCK PER ASTM C90 WITH Fm=2,000PSI MINIMUM.
  - D. METAL STRUCTURE: STEEL 18GA (.048") FY=33KSI/FU=52KSI OR ALUMINUM 6063-T5 FU=30KSI .125" THICK MINIMUM
- 19. APPROVED CONFIGURATIONS: OXX, XXO, XX, OX, XO.

SIGNED: 02/09/2021

NAN YA PLASTICS CORPORATION USA
8989 NORTH LOOP EAST, SUITE 800
HOUSTON, TX 77029

SERIES LPS GLIDING PATIO DOOR GLAZED
FIBERGLASS SGD W/SILL RISER & BUBBLE COVER
NOTES

DRAWN:
A.R.

DWG NO.
A.R.

DWG NO.
A.R.


SCALE NTS

DATE 07/27/17

SHEET 1 OF 6

L. ROBERTO LOMAS P.E.
1432 WOODFORD RD LEWISVILLE, NC 27023

434-688-0609 rllomas@lrlomaspe.com

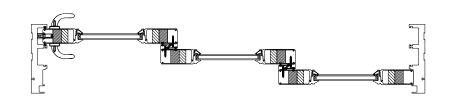


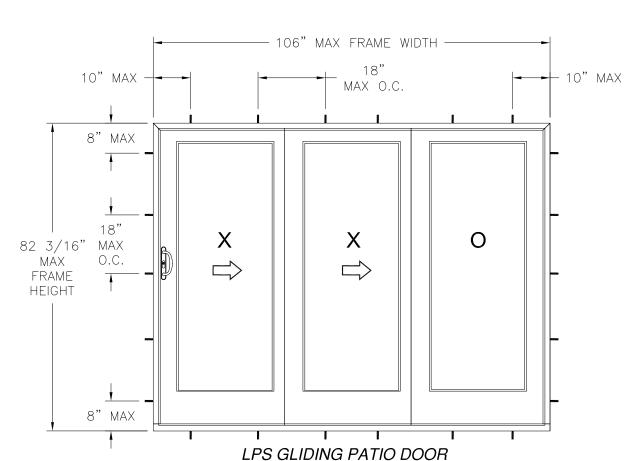
Luis R. Lomas P.E. TX No.: 101889



TABLE OF CONTENTS

DESCRIPTION





	REVISIONS			
REV	DESCRIPTION	DATE	APPROVED	
Α	REVISED PER NEW CODE	02/09/2021	R.L.	

### NOTES:

- 1. MAXIMUM PANEL SIZE: 35 3/4" x 79 1/4"
- 2. MAXIMUM D.L.O.: 26 1/4" x 66"

### WITH STANDARD SILL

# DESIGN PRESSURE RATING IMPACT RATING ±50.0PSF NONE

# WITH SILL RISER

DESIGN PRESSURE RATING	IMPACT RATING
±50.0PSF	NONE

# WITH SILL RISER AND BUBBLE COVER

DESIGN PRESSURE RATING	IMPACT RATING
±50.0PSF	NONE

### HARDWARE SCHEDULE

- A. (1) SINGLE LOCK (STAINLESS STEEL, DIE STEEL) AT 37 1/2" FROM FRAME SILL
- (1) LOCK KEEPER (STAINLESS STEEL) AT EACH LOCKING POINT LOCATION
- C. (1) HANDLE SET (DIE CASTING) AT ACTIVE PANEL
- D. (4) ADJUSTABLE ROLLER AT EACH END OF BOTTOM RAIL

NAN YA PLASTICS CORPORATION USA

8989 NORTH LOOP EAST, SUITE 800 HOUSTON, TX 77029

SERIES LPS GLIDING PATIO DOOR GLAZED FIBERGLASS SGD W/SILL RISER & BUBBLE COVER ELEVATION AND GLASS DETAILS

DRAWN: DWG NO. REV
A.R. 08-03123 A

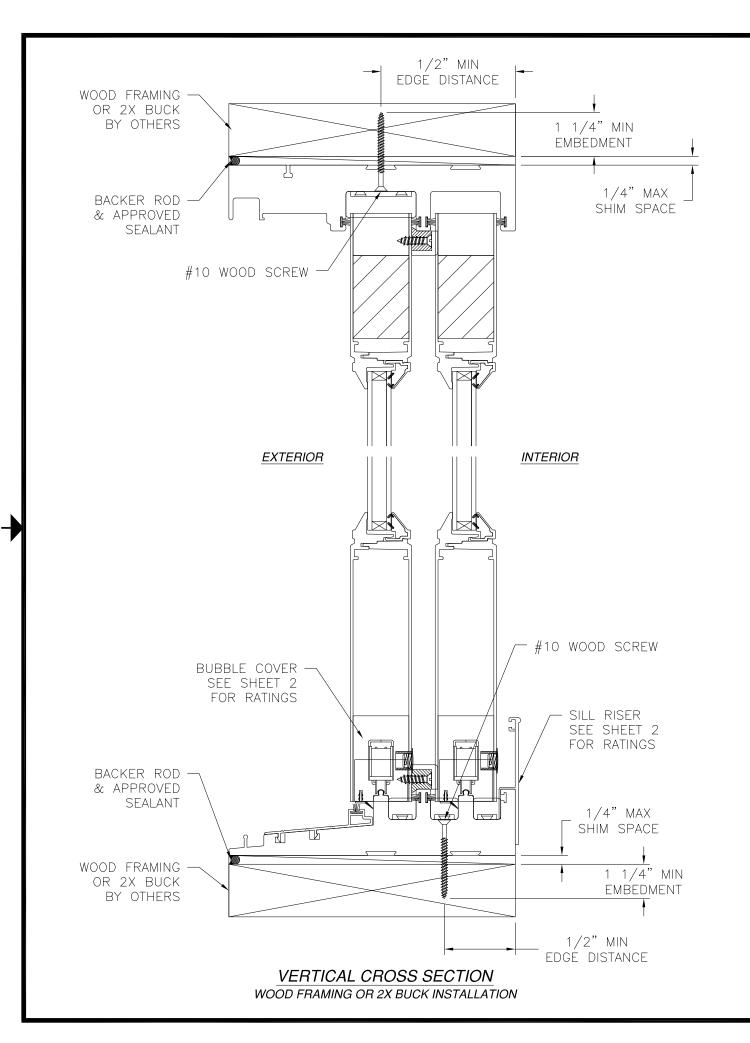
SCALE NTS DATE 07/27/17 SHEET 2 OF 6

L. ROBERTO LOMAS P.E. 1432 WOODFORD RD LEWISVILLE, NC 27023 434-688-0609 rllomas@lrlomaspe.com



SIGNED: 02/09/2021

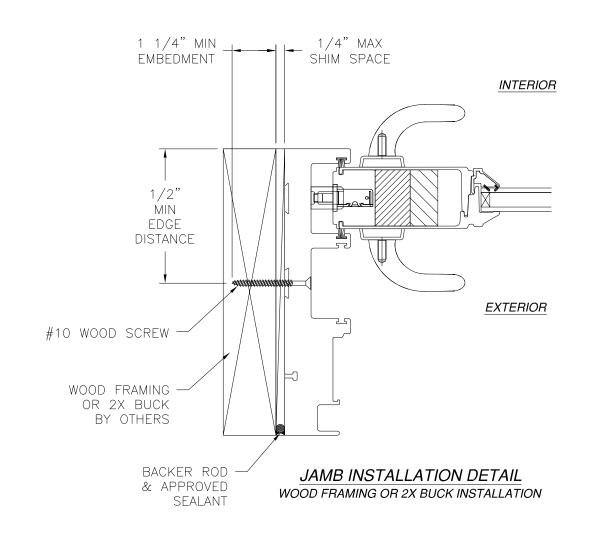
Luis R. Lomas P.E. TX No.: 101889



REVISIONS

REV DESCRIPTION DATE APPROVED

A REVISED PER NEW CODE 02/09/2021 R.L.

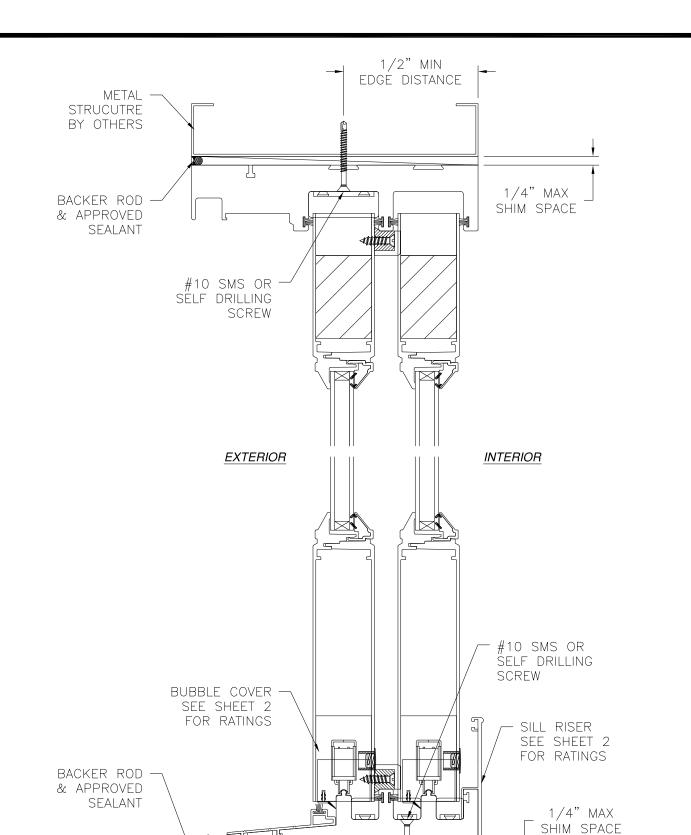


### NOTES:

- 1. INTERIOR AND EXTERIOR FINISHES, BY OTHERS, NOT SHOWN FOR CLARITY.
- 2. PERIMETER AND JOINT SEALANT BY OTHERS TO BE DESIGNED IN ACCORDANCE WITH ASTM E2112

SIGNED: 02/09/2021





VERTICAL CROSS SECTION

METAL STRUCTURE INSTALLATION

1/2" MIN EDGE DISTANCE

TÎ

METAL -

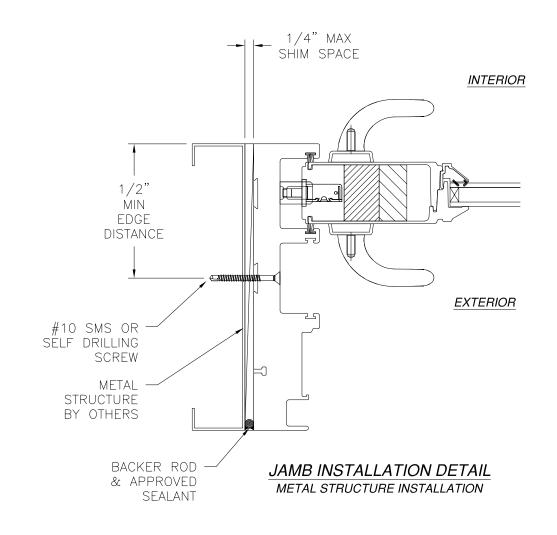
STRUCTURE

BY OTHERS

REVISIONS

REV DESCRIPTION DATE APPROVED

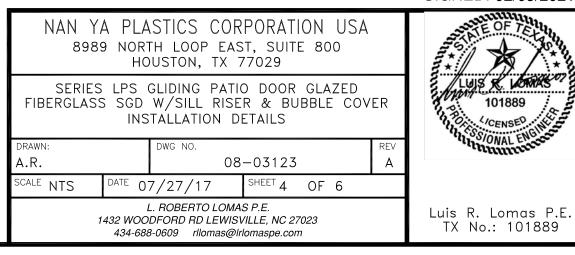
A REVISED PER NEW CODE 02/09/2021 R.L.

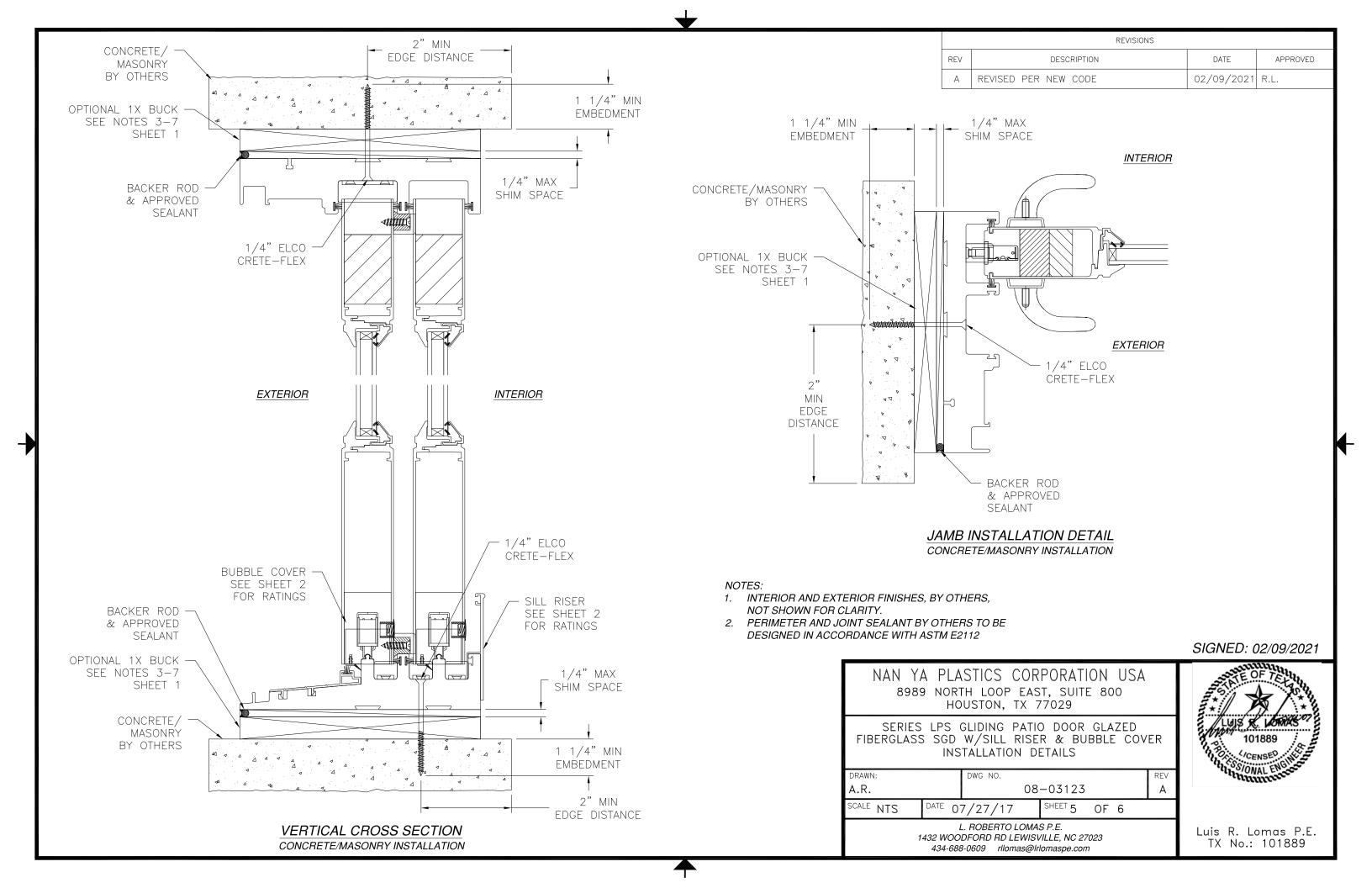


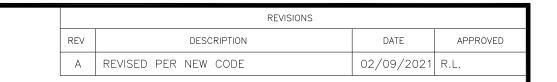
## NOTES:

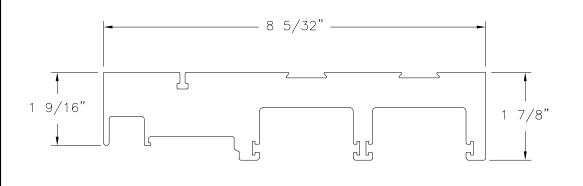
- 1. INTERIOR AND EXTERIOR FINISHES, BY OTHERS, NOT SHOWN FOR CLARITY.
- 2. PERIMETER AND JOINT SEALANT BY OTHERS TO BE DESIGNED IN ACCORDANCE WITH ASTM E2112

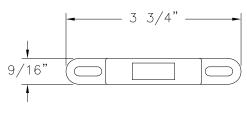
SIGNED: 02/09/2021





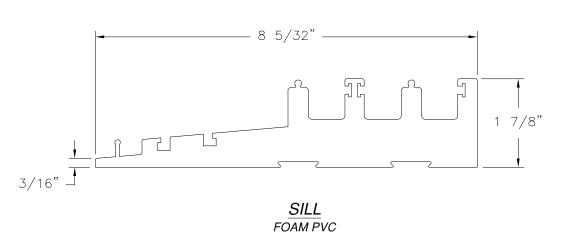


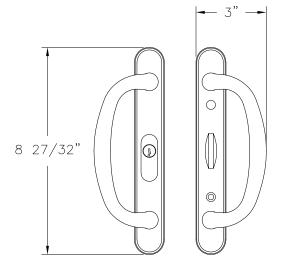




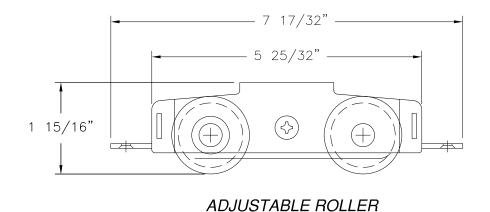
LOCK KEEPER STAINLESS STEEL

FRAME HEAD & JAMB FOAM PVC CO-EX

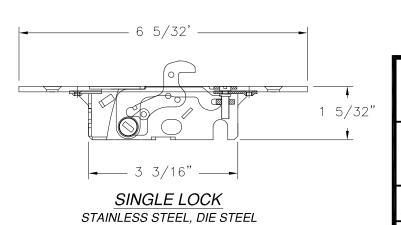




HANDLE SET
DIE CASTING



STAINLESS STEEL



NAN YA PLASTICS CORPORATION USA 8989 NORTH LOOP EAST, SUITE 800 HOUSTON, TX 77029

SERIES LPS GLIDING PATIO DOOR GLAZED FIBERGLASS SGD W/SILL RISER & BUBBLE COVER COMPONENTS

DRAWN: DWG NO. REV
A.R. 08-03123 A

SCALE NTS DATE 07/27/17 SHEET 6 OF 6

L. ROBERTO LOMAS P.E. 1432 WOODFORD RD LEWISVILLE, NC 27023 434-688-0609 rllomas@lrlomaspe.com



Luis R. Lomas P.E. TX No.: 101889