	REVISIONS			
REV	DESCRIPTION	DATE	APPROVED	
Α	REVISED PER NEW CODE	02/08/2021	R.L.	

NOTES:

- 1. THE PRODUCT SHOWN HEREIN IS DESIGNED AND MANUFACTURED TO COMPLY WITH REQUIREMENTS OF THE 2018 IBC AND 2018 IRC.
- 2. WOOD FRAMING AND MASONRY OPENING TO BE DESIGNED AND ANCHORED TO PROPERLY TRANSFER ALL LOADS TO STRUCTURE. FRAMING AND MASONRY OPENING IS THE RESPONSIBILITY OF THE ARCHITECT OR ENGINEER OF RECORD.
- 3. 1X BUCK OVER MASONRY/CONCRETE IS OPTIONAL.
- 4. WHERE SHIM OR BUCK THICKNESS IS LESS THAN 1-1/2" UNITS MUST BE ANCHORED THROUGH THE FRAME IN ACCORDANCE WITH MANUFACTURER'S PUBLISHED INSTALLATION INSTRUCTIONS. ANCHORS SHALL BE SECURELY FASTENED DIRECTLY INTO MASONRY, CONCRETE OR OTHER STRUCTURAL SUBSTRATE MATERIAL.
- 5. WHERE WOOD BUCK THICKNESS IS 1-1/2" OR GREATER, BUCK SHALL BE SECURELY FASTENED TO MASONRY, CONCRETE OR OTHER STRUCTURAL SUBSTRATE. UNITS MAY BE ANCHORED THROUGH FRAME TO SECURED WOOD BUCK IN ACCORDANCE WITH MANUFACTURER'S PUBLISHED INSTALLATION INSTRUCTIONS.
- 6. WHERE 1X BUCK IS NOT USED DISSIMILAR MATERIALS MUST BE SEPARATED WITH APPROVED COATING OR MEMBRANE. SELECTION OF COATING OR MEMBRANE IS THE RESPONSIBILITY OF THE ARCHITECT OR ENGINEER OF RECORD.
- 7. BUCKS SHALL BE EXTEND BEYOND UNIT FRAME INTERIOR FACE SO THAT FULL FRAME SUPPORT IS PROVIDED.
- 8. SHIM AS REQUIRED AT EACH INSTALLATION ANCHOR WITH LOAD BEARING SHIM. SHIM WHERE SPACE OF 1/16" OR GREATER OCCURS. MAXIMUM ALLOWABLE SHIM STACK TO BE 1/4".
- 9. SHIMS SHALL BE LOCATED, APPLIED AND MADE FROM MATERIALS AND THICKNESS CAPABLE OF SUSTAINING APPLICABLE LOADS.
- 10. WIND LOAD DURATION FACTOR Cd=1.6 WAS USED FOR WOOD ANCHOR CALCULATIONS.
- 11. UNITS MUST BE GLAZED PER ASTM E1300, SEE SHEET 11 FOR GLASS DETAILS.
- 12. APPROVED IMPACT PROTECTIVE SYSTEM <u>IS NOT REQUIRED</u> FOR THIS PRODUCT IN WIND BORNE DEBRIS REGIONS.
- 13. FOR ANCHORING INTO WOOD FRAMING OR 2X BUCK USE #10 WOOD SCREWS WITH SUFFICIENT LENGTH TO ACHIEVE A 1 1/4" MINIMUM EMBEDMENT INTO SUBSTRATE. LOCATE ANCHORS AS SHOWN IN ELEVATIONS AND INSTALLATION DETAILS.
- 14. FOR ANCHORING INTO MASONRY/CONCRETE USE 3/16" TAPCONS WITH SUFFICIENT LENGTH TO ACHIEVE A 1 1/4" MINIMUM EMBEDMENT INTO SUBSTRATE WITH 2" MINIMUM EDGE DISTANCE. LOCATE ANCHORS AS SHOWN IN ELEVATIONS AND INSTALLATION DETAILS.
- 15. FOR ANCHORING INTO METAL STRUCTURE USE #10 SMS OR SELF DRILLING SCREWS WITH SUFFICIENT LENGTH TO ACHIEVE 3 THREADS MINIMUM BEYOND STRUCTURE INTERIOR WALL. LOCATE ANCHORS AS SHOWN IN ELEVATIONS AND INSTALLATION DETAILS.

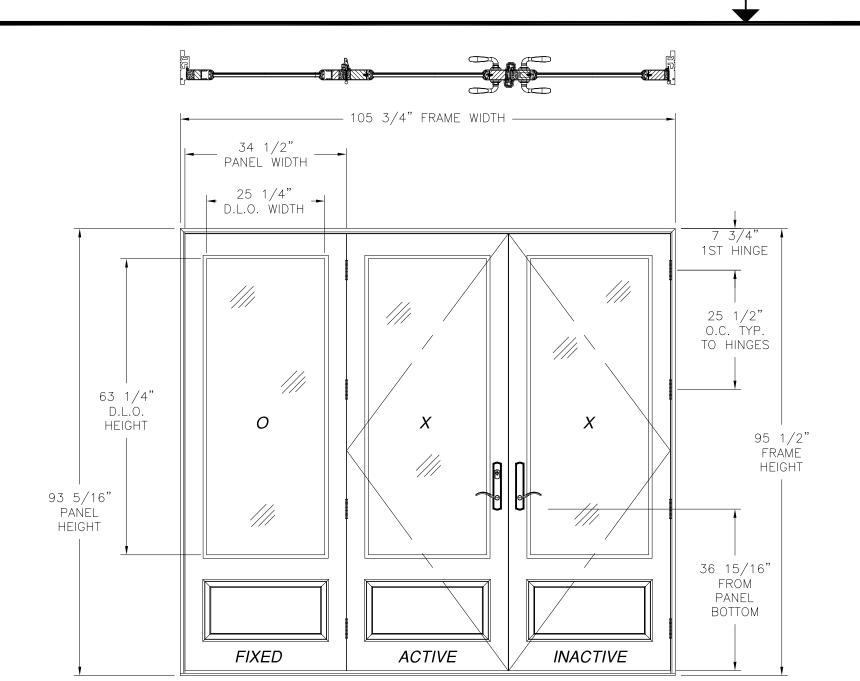
- 16. ALL FASTENERS TO BE CORROSION RESISTANT.
- 17. INSTALLATION ANCHORS SHALL BE INSTALLED IN ACCORDANCE WITH ANCHOR MANUFACTURER'S INSTALLATION INSTRUCTIONS AND ANCHORS SHALL NOT BE USED IN SUBSTRATES WITH STRENGTHS LESS THAN THE MINIMUM STRENGTH SPECIFIED BELOW:
 - A. WOOD MINIMUM SPECIFIC GRAVITY OF G=0.42
 - B. CONCRETE MINIMUM COMPRESSIVE STRENGTH OF 3,192 PSI.
 - C. MASONRY STRENGTH CONFORMANCE TO ASTM C-90, GRADE N, TYPE 1 (OR GREATER).
 - D. METAL STRUCTURE STEEL 18GA (.048") FY=33KSI/FU=52KSI OR ALUMINUM 6063-T5 FU=30KSI .125" THICK MINIMUM.
- 18. FRAME JAMB AND HEAD MATERIAL: CO-EXTRUDED PVC FOAM 1 1/2" THICK.
- 19. FRAME SILL MATERIAL: CO-EXTRUDED PVC FOAM 1 1/2" THICK WITH ALUMINUM CLADDING .063" THICK.
- 20. DOOR PANEL AND SIDELITE MATERIAL: .075" THICK FIBERGLASS SKIN WITH PVC FOAM TOP AND BOTTOM RAILS, AND PVC FOAM VERTICAL STILES WITH PINE REINFORCEMENTS AND POLYURFTHANE FOAM CORF.
- 21. APPROVED CONFIGURATIONS: X, OX, XO, XX, OXO, XXO AND OXX. SEE SHEET 2 AND 3.

NAN YA PLASTICS CORP. USA

SIGNED: 04/08/2021

8989 NORTH LOOP EAST HOUSTON, TX 77029 TABLE OF CONTENTS SERIES 8'0 3/4 LITE SIDE HINGED FIBERGLASS SHEET NO. DESCRIPTION PATIO DOOR W/ & W/O SIDELITES NOTES NOTES 2 OXX ELEVATION DRAWN: DWG NO. 08-03258 3 ADDITIONAL CONFIGURATIONS A.R. SCALE NTS DATE 05/23/18 OF 13 4 ANCHORING LAYOUTS L. ROBERTO LOMAS P.E. 5 - 11 INSTALLATION DETAILS 1432 WOODFORD RD LEWISVILLE, NC 27023 434-688-0609 rllomas@lrlomaspe.com 12 - 13 | COMPONENTS

Luis R. Lomas P.E. TX No.: 101889



SERIES 8'0 3/4 LITE SIDE HINGED FIBERGLASS PATIO DOOR W/ SIDELITE EXTERIOR VIEW

DESIGN PRESSURE RATING	IMPACT RATING
±50.0PSF	LARGE AND SMALL MISSILE IMPACT

HARDWARE SCHEDULE A. (4) 4" X 4" STAINLESS STEEL BUTT HINGES AT EACH HINGE STILE OF EACH PANEL B. (1) ROYAL SERIES HANDLE SET AT LOCK STILE C. (1) MULTI-POINT (3 POINTS) WITH KEEPERS LOCKING SYSTEM AT LOCK STILE D. (2) STAINLESS STEEL TOP/BOTTOM BAR KEEPER AT FRAME HEAD/SILL E. (1) STEEL FLAT BAR REINFORCEMENT AT LOCK AND HINGE STILE F. (1) PIECE OF WOOD REINFORCEMENT AT BOTTOM RAIL G. (1) PIECE OF WOOD REINFORCEMENT AT TOP RAIL AND BELOW BOTTOM OF GLASS

 REVISIONS

 REV
 DESCRIPTION
 DATE
 APPROVED

 A
 REVISED PER NEW CODE
 02/08/2021 R.L.

SIGNED: 04/08/2021


NAN YA PLASTICS CORP. USA 8989 NORTH LOOP EAST HOUSTON, TX 77029

SERIES 8'0 3/4 LITE SIDE HINGED FIBERGLASS
PATIO DOOR W/ & W/O SIDELITES
OXX ELEVATION

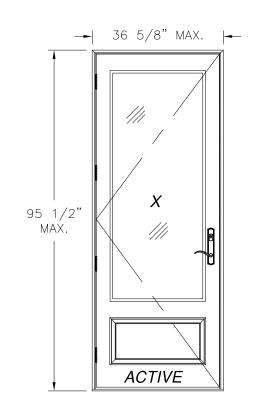
DRAWN: DWG NO. REV
A.R. 08-03258 A

SCALE NTS DATE 05/23/18 SHEET 2 OF 13

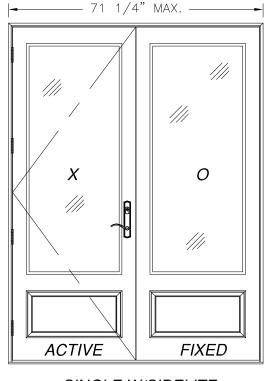
L. ROBERTO LOMAS P.E. 1432 WOODFORD RD LEWISVILLE, NC 27023 434-688-0609 rllomas@lrlomaspe.com

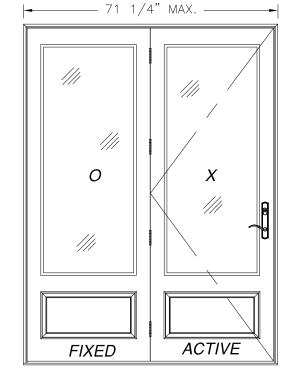


Luis R. Lomas P.E. TX No.: 101889



SINGLE EXTERIOR VIEW





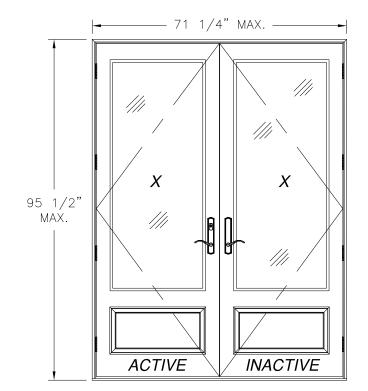
REVISIONS

REV DESCRIPTION DATE APPROVED

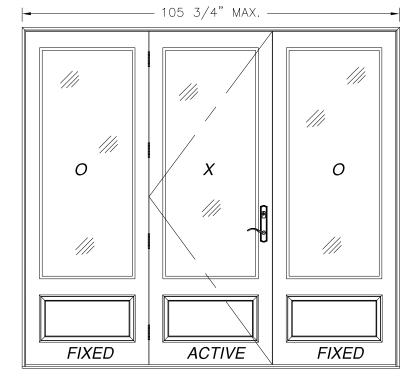
A REVISED PER NEW CODE 02/08/2021 R.L.

SINGLE W/SIDELITE EXTERIOR VIEW

SINGLE W/SIDELITE
EXTERIOR VIEW



<u>DOUBLE</u> EXTERIOR VIEW



SINGLE W/SIDELITES
EXTERIOR VIEW

TE: Approved config

ALL APPROVED CONFIGURATIONS ARE SHOWN AS LEFT HAND ACTIVE, RIGHT HAND ACTIVE IS ALSO APPROVED.

SIGNED: 04/08/2021



DRAWN: DWG NO. 08-03258 REV A

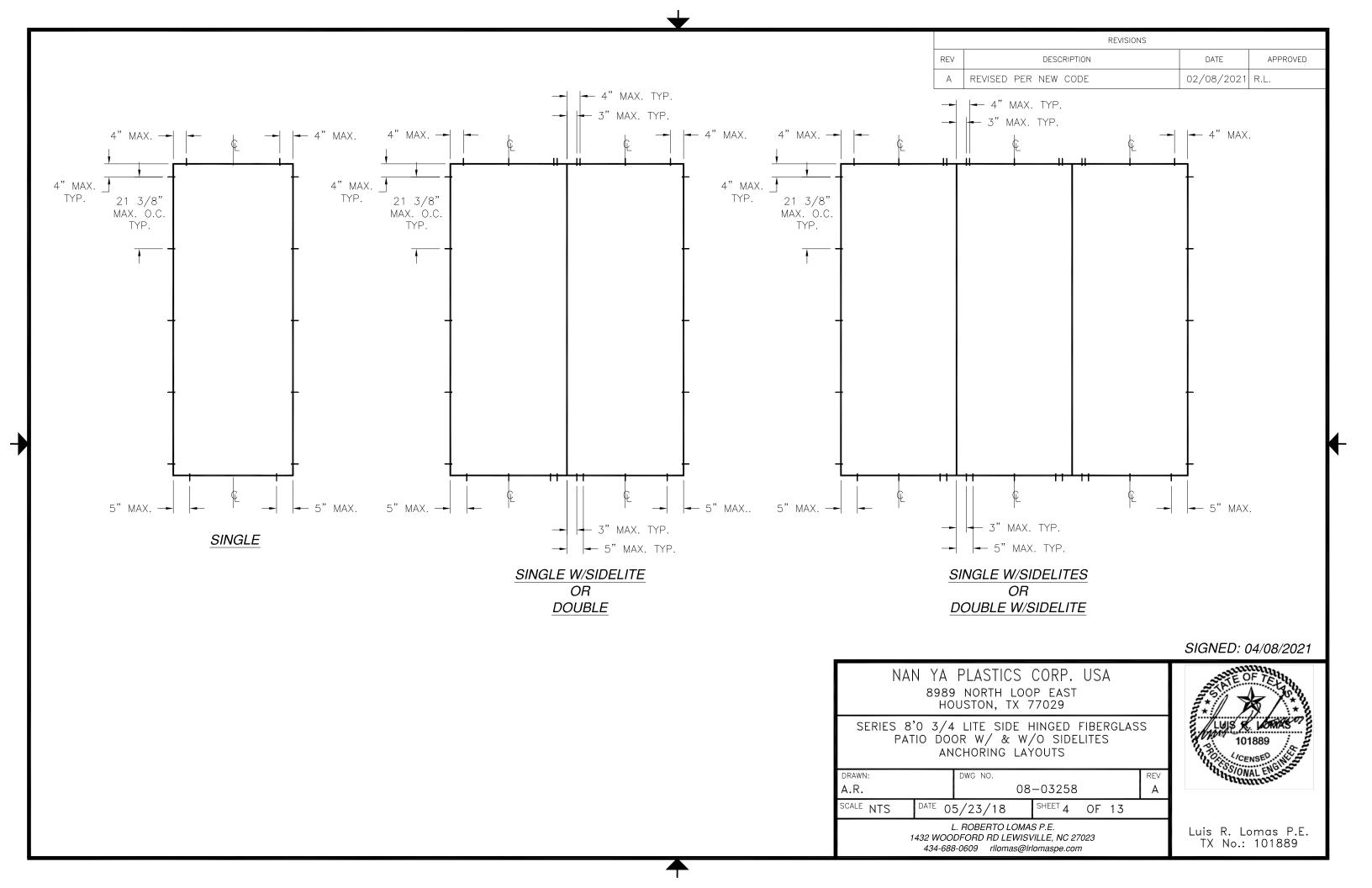
SCALE NTS DATE 05/23/18 SHEET 3 OF 13

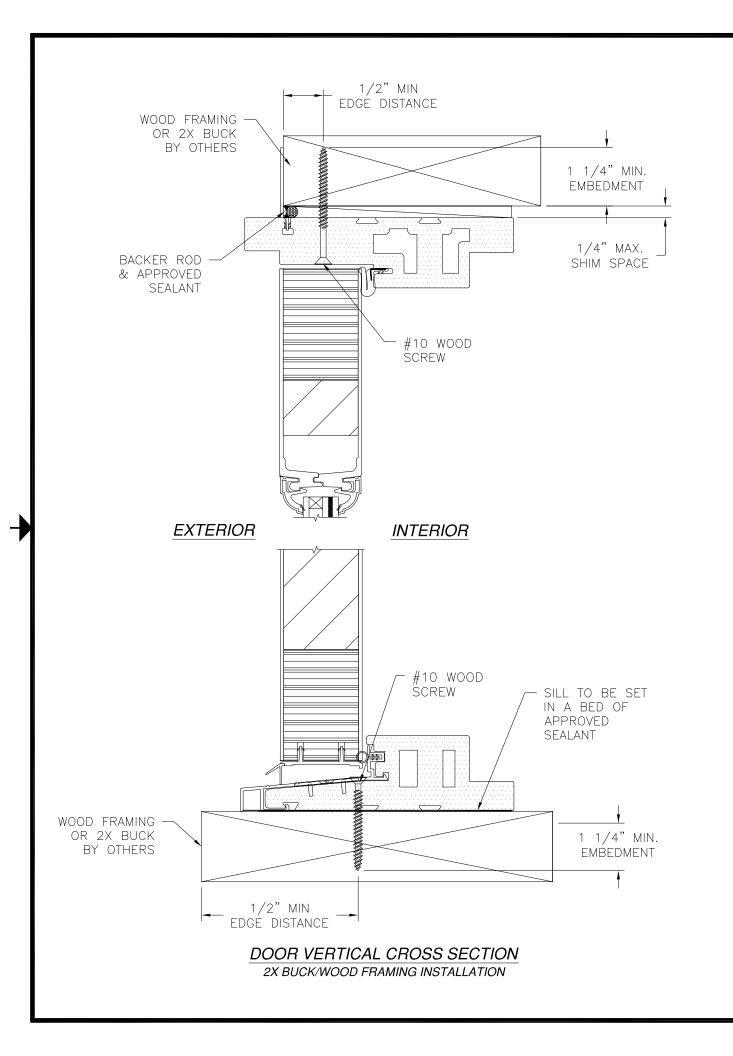
L. ROBERTO LOMAS P.E. 1432 WOODFORD RD LEWISVILLE, NC 27023 434-688-0609 rllomas@lrlomaspe.com



Luis R. Lomas P.E. TX No.: 101889



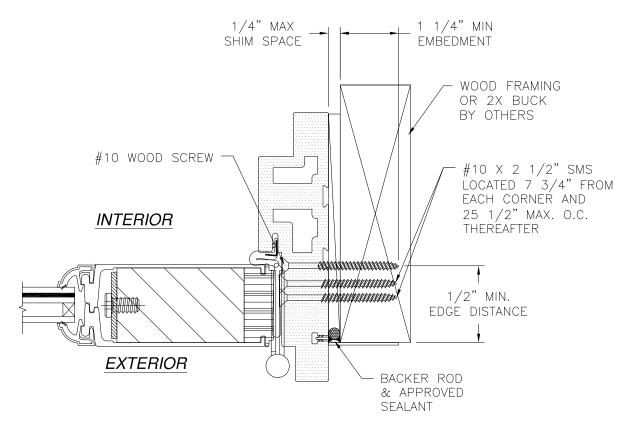




REVISIONS

REV DESCRIPTION DATE APPROVED

A REVISED PER NEW CODE 02/08/2021 R.L.



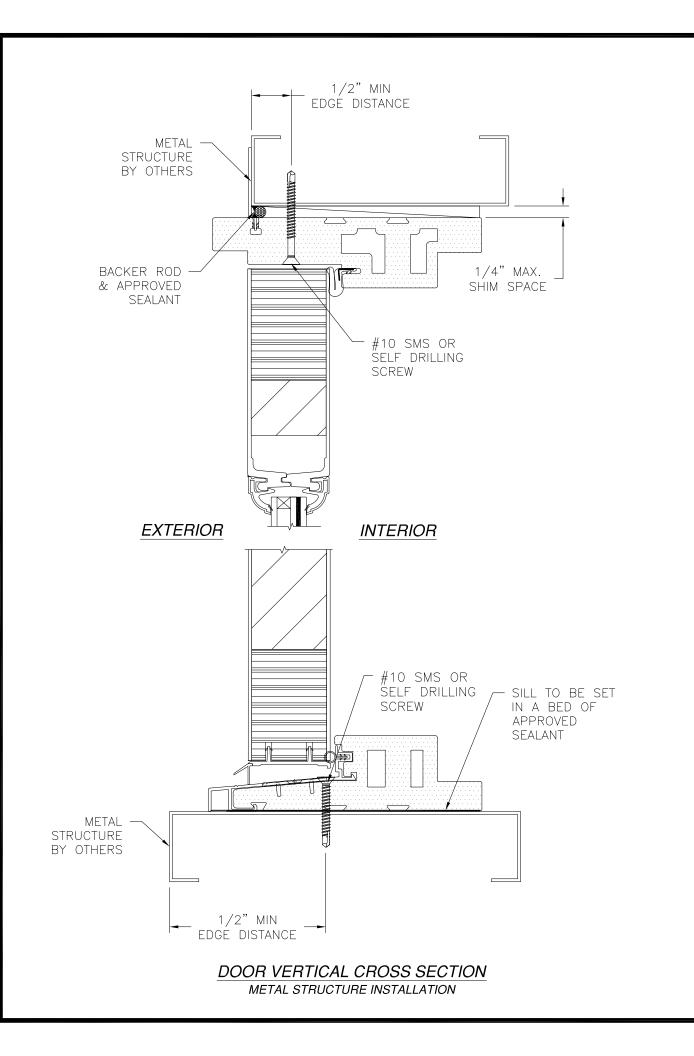
DOOR HORIZONTAL CROSS SECTION 2X BUCK/WOOD FRAMING INSTALLATION


NOTES:

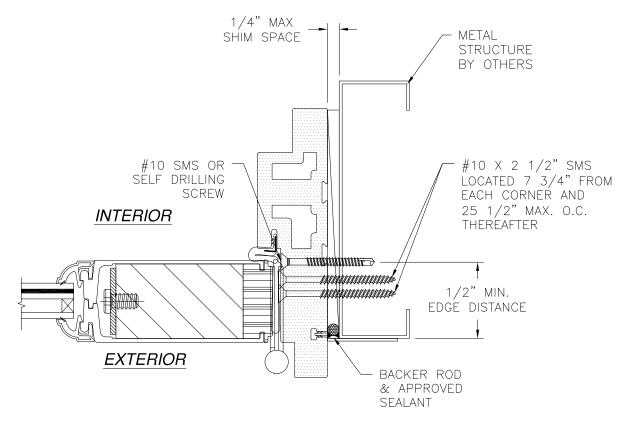
- 1. INTERIOR AND EXTERIOR FINISHES, BY OTHERS, NOT SHOWN FOR CLARITY.
 2. PERIMETER AND JOINT SEALANT BY OTHERS TO
- 2. PERIMETER AND JOINT SEALANT BY OTHERS TO BE DESIGNED IN ACCORDANCE WITH ASTM E2112

SIGNED: 04/08/2021









DOOR HORIZONTAL CROSS SECTION METAL STRUCTURE INSTALLATION

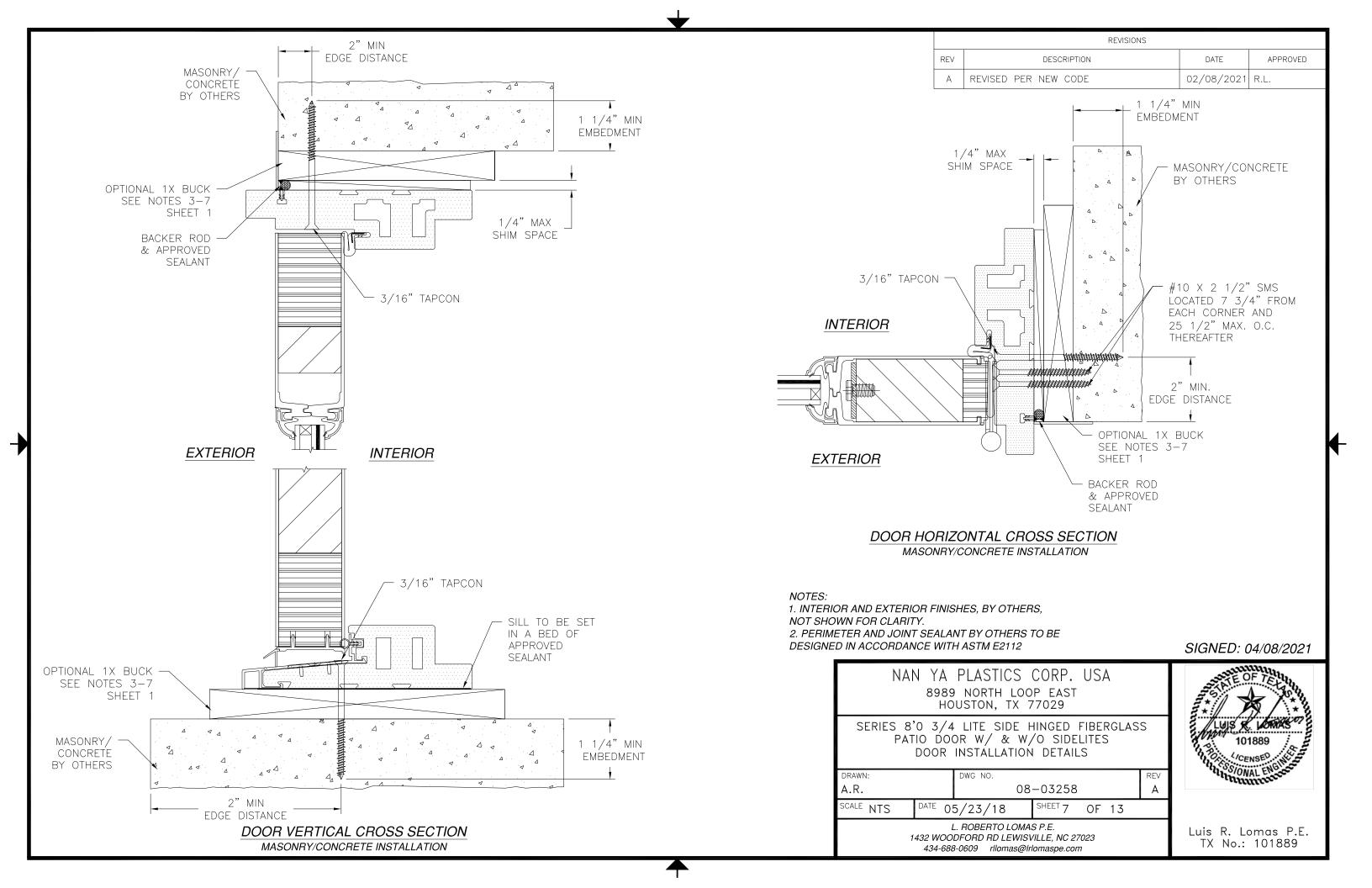
NOTES:

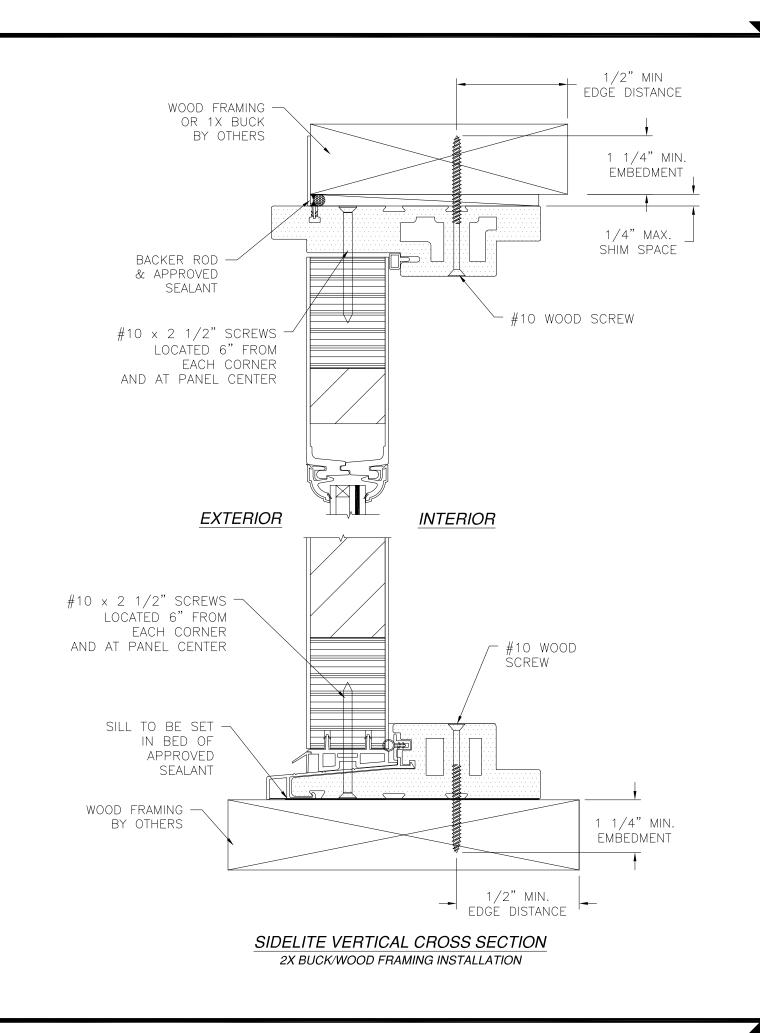
 INTERIOR AND EXTERIOR FINISHES, BY OTHERS, NOT SHOWN FOR CLARITY.
 PERIMETER AND JOINT SEALANT BY OTHERS TO BE

DESIGNED IN ACCORDANCE WITH ASTM E2112

SIGNED: 04/08/2021



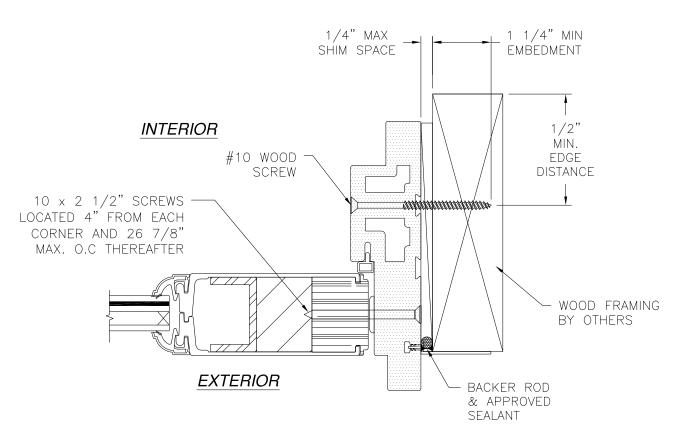




REVISIONS

REV DESCRIPTION DATE APPROVED

A REVISED PER NEW CODE 02/08/2021 R.L.

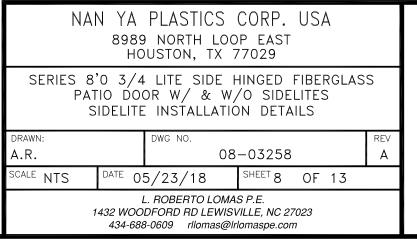


SIDELITE HORIZONTAL CROSS SECTION 2X BUCK/WOOD FRAMING INSTALLATION

NOTES:

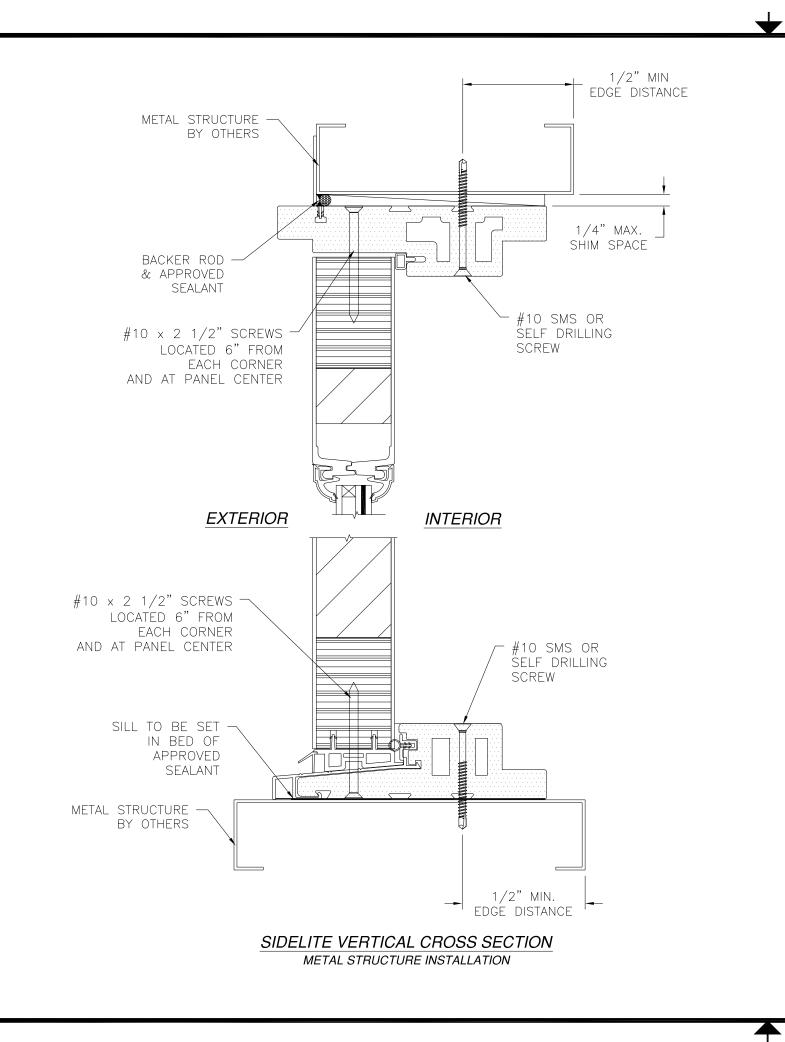
1. INTERIOR AND EXTERIOR FINISHES, BY OTHERS, NOT SHOWN FOR CLARITY. 2. PERIMETER AND JOINT SEALANT BY OTHERS TO BE DESIGNED IN ACCORDANCE WITH ASTM E2112

SIGNED: 04/08/2021





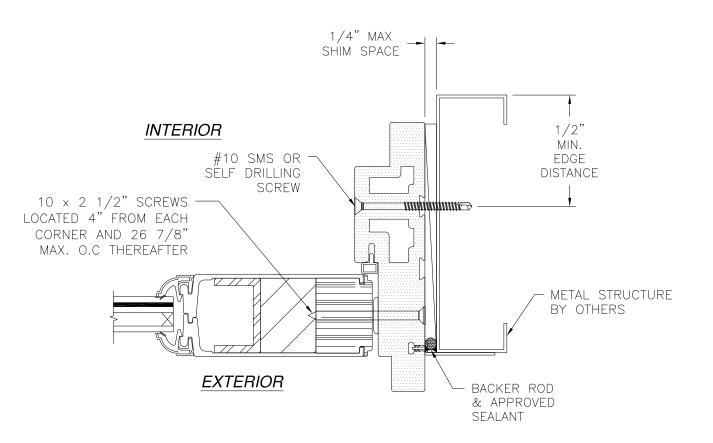
Luis R. Lomas P.E. TX No.: 101889



REVISIONS

REV DESCRIPTION DATE APPROVED

A REVISED PER NEW CODE 02/08/2021 R.L.

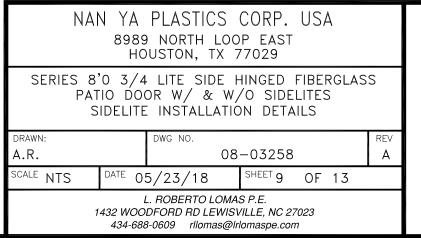


SIDELITE HORIZONTAL CROSS SECTION METAL STRUCTURE INSTALLATION

NOTES:

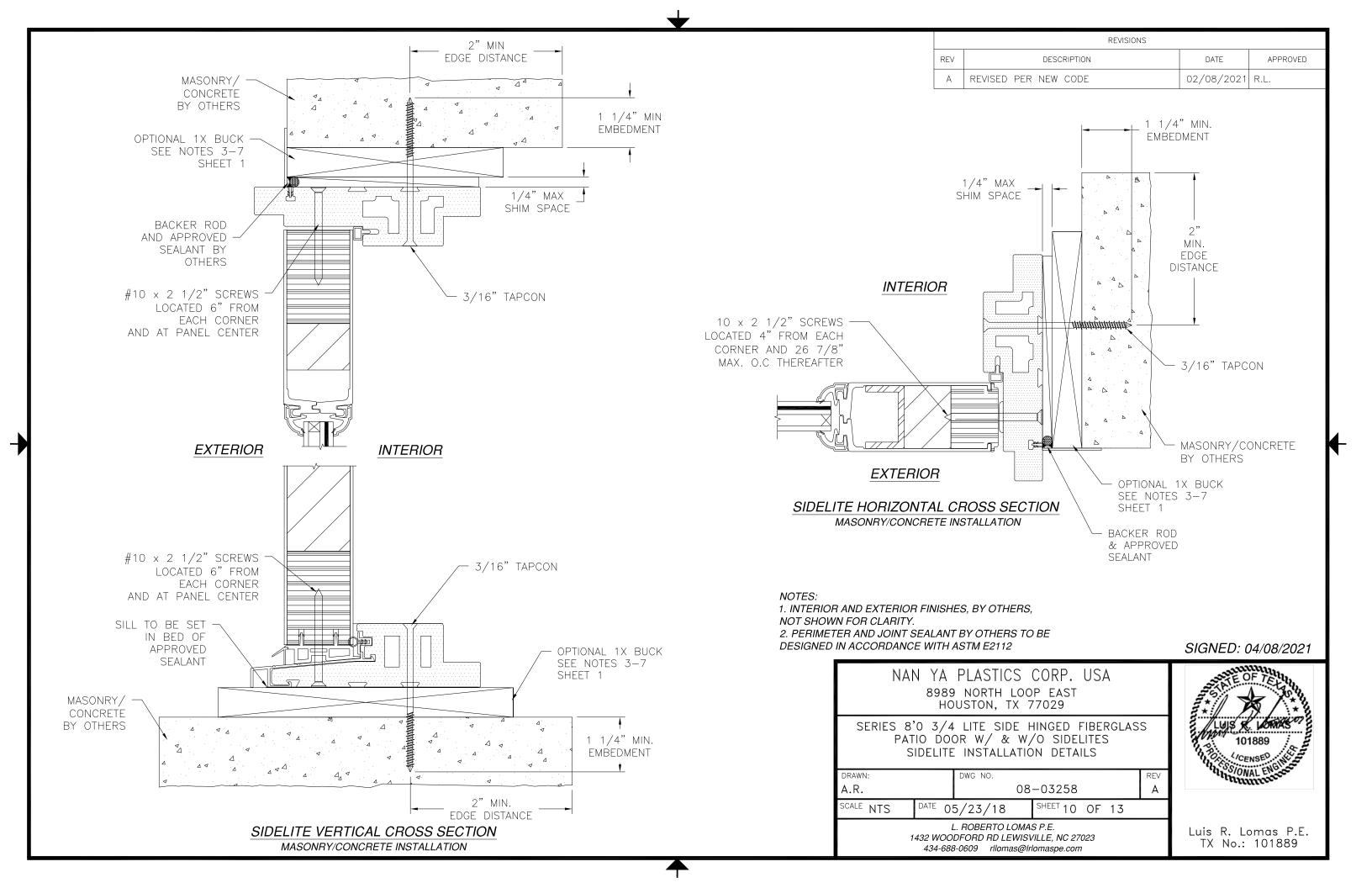
1. INTERIOR AND EXTERIOR FINISHES, BY OTHERS, NOT SHOWN FOR CLARITY. 2. PERIMETER AND JOINT SEALANT BY OTHERS TO BE DESIGNED IN ACCORDANCE WITH ASTM E2112

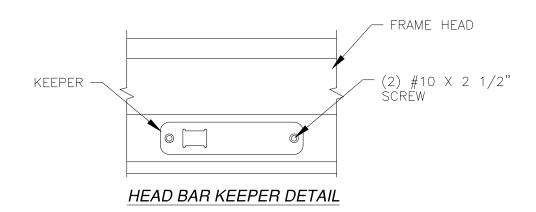
SIGNED: 04/08/2021

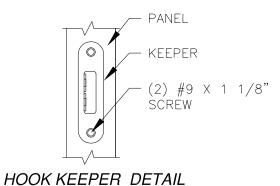




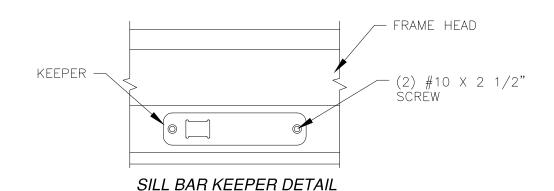
Luis R. Lomas P.E. TX No.: 101889

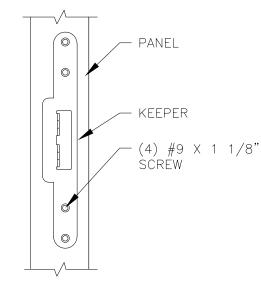


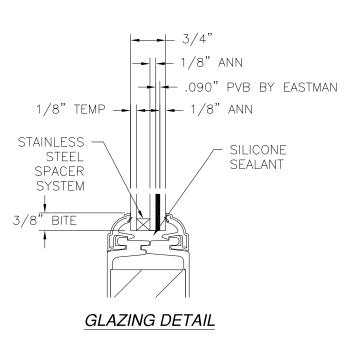












#10 x 2 1/2" SMS #10 x 2" SMS

JAMB

SLAB MULTI-POINT LOCK KEEPER DETAIL

FRAME

NOTE:
ALL APPROVED CONFI
ACTIVE, RIGHT HAND

BAR PLATE

NAN YA

898

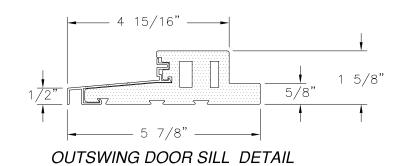
(2) #9 x 1 1/8"

NOTE:
ALL APPROVED CONFIGURATIONS ARE SHOWN AS LEFT HAND
ACTIVE, RIGHT HAND ACTIVE IS ALSO APPROVED.

NAN YA PLASTICS CORP. USA

SIGNED: 04/08/2021

HINGE INSTALLATION DETAIL





NAN YA PLASTICS CORP. USA

8989 NORTH LOOP EAST
HOUSTON, TX 77029

SERIES 8'0 3/4 LITE SIDE HINGED FIBERGLASS
PATIO DOOR W/ & W/O SIDELITES
INSTALLATION AND GLAZING DETAILS

DRAWN:
A.R.

DWG NO.

REV
A.R.

SCALE NTS

DATE 05/23/18

SHEET 11 OF 13

L. ROBERTO LOMAS P.E.

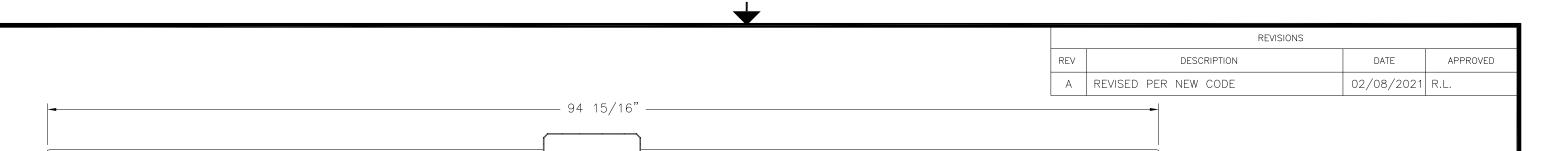
1432 WOODFORD RD LEWISVILLE, NC 27023
434-688-0609 rllomas@irlomaspe.com

LUIS K LOWNES 101889

Luis R. Lomas P.E. TX No.: 101889

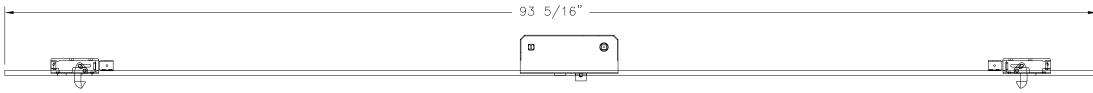


SĆRËW



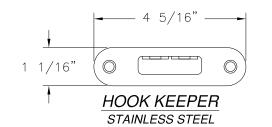
TOP/BOTTOM DRIVE BAR SYSTEM

STAINLESS STEEL BY JAM YUAN ENTERPRISES CO., LTD

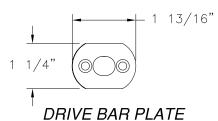


MULTI-POINT LOCKING SYSTEM

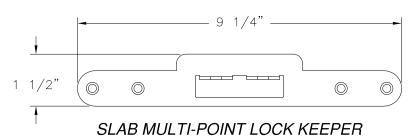
STAINLESS STEEL BY JAM YUAN ENTERPRISES CO., LTD



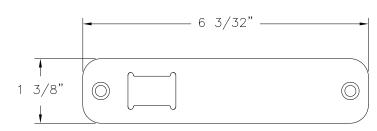
BY JAM YUAN ENTERPRISES CO., LTD



STAINLESS STEEL BY JAM YUAN ENTERPRISES CO., LTD



STAINLESS STEEL BY JAM YUAN ENTERPRISES CO., LTD



TOP/BOTTOM BAR KEEPER STAINLESS STEEL BY JAM YUAN ENTERPRISES CO., LTD

NAN YA PLASTICS CORP. USA 8989 NORTH LOOP EAST HOUSTON, TX 77029

PATIO DOOR W/ & W/O SIDELITES COMPONENTS

DWG NO. DRAWN:

> L. ROBERTO LOMAS P.E. 1432 WOODFORD RD LEWISVILLE, NC 27023 434-688-0609 rllomas@lrlomaspe.com



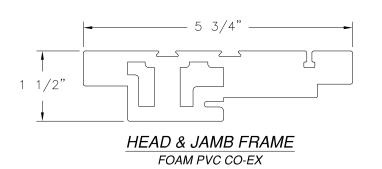
SIGNED: 04/08/2021

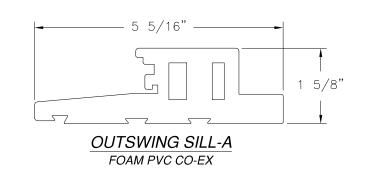
Luis R. Lomas P.E. TX No.: 101889

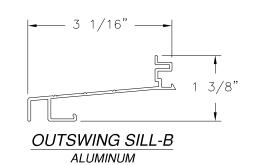
SERIES 8'0 3/4 LITE SIDE HINGED FIBERGLASS

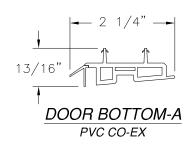
SCALE NTS	DATE O	5/23/18		SHEET 12	OF	13	
A.R.			80	-03258			<u> </u>

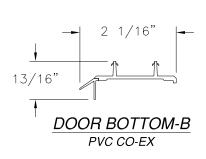
REVISIONS				
REV	DESCRIPTION	DATE	APPROVED	
А	REVISED PER NEW CODE	02/08/2021	R.L.	

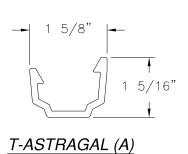




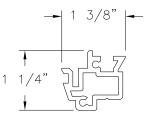








RIGID PVC

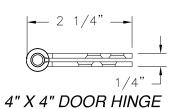


ALUMINUM

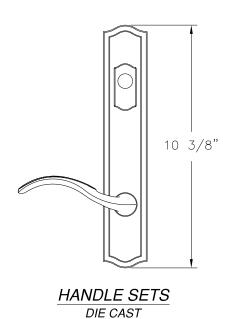
REINFORCEMENT (B) REINFORCEMENT (A) ALUMINUM

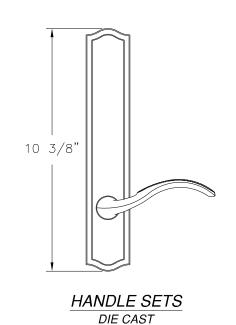
1 5/16" -

2 1/8"



STEEL





NAN YA PLASTICS CORP. USA 8989 NORTH LOOP EAST HOUSTON, TX 77029

SERIES 8'0 3/4 LITE SIDE HINGED FIBERGLASS PATIO DOOR W/ & W/O SIDELITES COMPONENTS

DWG NO. DRAWN: A.R. 08-03258 SCALE NTS DATE 05/23/18 SHEET 13 OF 13

> L. ROBERTO LOMAS P.E. 1432 WOODFORD RD LEWISVILLE, NC 27023 434-688-0609 rllomas@lrlomaspe.com



SIGNED: 04/08/2021

Luis R. Lomas P.E. TX No.: 101889