NOTES:

- 1. THE PRODUCT SHOWN HEREIN IS DESIGNED AND MANUFACTURED TO COMPLY WITH REQUIREMENTS OF THE 2018 IBC AND 2018 IRC.
- 2. WOOD FRAMING AND MASONRY OPENING TO BE DESIGNED AND ANCHORED TO PROPERLY TRANSFER ALL LOADS TO STRUCTURE. FRAMING AND MASONRY OPENING IS THE RESPONSIBILITY OF THE ARCHITECT OR ENGINEER OF RECORD.
- 3. 1X BUCK OVER MASONRY/CONCRETE IS OPTIONAL.
- 4. WHERE SHIM OR BUCK THICKNESS IS LESS THAN 1-1/2" WINDOW UNITS MUST BE ANCHORED THROUGH THE FRAME IN ACCORDANCE WITH MANUFACTURER'S PUBLISHED INSTALLATION INSTRUCTIONS. ANCHORS SHALL BE SECURELY FASTENED DIRECTLY INTO MASONRY, CONCRETE OR OTHER STRUCTURAL SUBSTRATE MATERIAL.
- 5. WHERE WOOD BUCK THICKNESS IS 1-1/2" OR GREATER, BUCK SHALL BE SECURELY FASTENED TO MASONRY, CONCRETE OR OTHER STRUCTURAL SUBSTRATE. WINDOW UNITS MAY BE ANCHORED THROUGH FRAME TO SECURED WOOD BUCK IN ACCORDANCE WITH MANUFACTURER'S PUBLISHED INSTALLATION INSTRUCTIONS.
- 6. WHERE 1X BUCK IS NOT USED DISSIMILAR MATERIALS MUST BE SEPARATED WITH APPROVED COATING OR MEMBRANE. SELECTION OF COATING OR MEMBRANE IS THE RESPONSIBILITY OF THE ARCHITECT OR ENGINEER OF RECORD.
- 7. BUCKS SHALL EXTEND BEYOND WINDOW INTERIOR FACE SO THAT FULL FRAME SUPPORT IS PROVIDED.
- 8. SHIM AS REQUIRED AT EACH ANCHOR LOCATION WITH LOAD BEARING SHIM. SHIM WHERE SPACE OF 1/16" OR GREATER OCCURS. MAXIMUM ALLOWABLE SHIM STACK TO BE 1/4".
- 9. SHIMS SHALL BE LOCATED, APPLIED AND MADE FROM MATERIALS AND THICKNESS CAPABLE OF SUSTAINING APPLICABLE LOADS.
- 10. WIND LOAD DURATION FACTOR Cd=1.6 WAS USED FOR WOOD ANCHOR CALCULATIONS.
- 11. FRAME MATERIAL: CO-EXTRUDED PVC FOAM.
- 12. UNITS MUST BE GLAZED PER ASTM E1300, SEE SHEET 2 FOR GLASS DETAILS.
- 13. APPROVED IMPACT PROTECTIVE SYSTEM IS NOT REQUIRED FOR THIS PRODUCT IN WIND BORNE DEBRIS REGIONS.
- 14. FOR ANCHORING INTO WOOD FRAMING OR 2X BUCK USE #10 WOOD SCREWS WITH SUFFICIENT LENGTH TO ACHIEVE A 1 1/4" MINIMUM EMBEDMENT INTO SUBSTRATE. LOCATE ANCHORS AS SHOWN IN ELEVATIONS AND INSTALLATION DETAILS.

- 15. FOR ANCHORING INTO MASONRY/CONCRETE USE 3/16" TAPCONS WITH SUFFICIENT LENGTH TO ACHIEVE A 1 3/4" MINIMUM EMBEDMENT INTO SUBSTRATE WITH 2" MINIMUM EDGE DISTANCE. LOCATE ANCHORS AS SHOWN IN ELEVATIONS AND INSTALLATION DETAILS.
- 16. FOR ANCHORING INTO METAL STRUCTURE USE #10 SMS OR SELF DRILLING SCREWS WITH SUFFICIENT LENGTH TO ACHIEVE 3 THREADS MINIMUM BEYOND STRUCTURE INTERIOR WALL. LOCATE ANCHORS AS SHOWN IN ELEVATIONS AND INSTALLATION DETAILS.
- 17. ALL FASTENERS TO BE CORROSION RESISTANT.
- 18. INSTALLATION ANCHORS SHALL BE INSTALLED IN ACCORDANCE WITH ANCHOR MANUFACTURER'S INSTALLATION INSTRUCTIONS AND ANCHORS SHALL NOT BE USED IN SUBSTRATES WITH STRENGTHS LESS THAN THE MINIMUM STRENGTH SPECIFIED BELOW: A. WOOD - MINIMUM SPECIFIC GRAVITY OF G=0.42 B. CONCRETE - MINIMUM COMPRESSIVE STRENGTH OF 3,192 PSI. C. MASONRY - STRENGTH CONFORMANCE TO ASTM C-90, GRADE N, TYPE 1 (OR GREATER). D. METAL STRUCTURE: STEEL 18GA, 33KSI OR ALUMINUM 6063-T5 1/8" THICK MINIMUM
- 19. APPROVED CONFIGURATIONS: X, X/O, O/X, OX, XO, OX/O, XO/O, XX, XX/O, O/XX, OXX, XXO, OXX/O AND O/XXO, SEE SHEET 3.
- 20. SIDELITES ARE ASSEMBLED TO FRAME WITH #10 X 3" WOOD SCREWS LOCATED 4" FROM EACH END AND 19 1/8" MAX O.C. THEREAFTER AT JAMBS AND 4" FROM EACH END AND ONE AT MIDSPAN AT HEAD AND SILL.

	TABLE OF CONTENTS	NAN YA PLASTICS CORP. USA 8989 north loop east houston, tx 77029			
SHEET NO.	DESCRIPTION	SLPS PATIO DOOR LITE 6'11" OUT-SWING LARGE MISSILE IMPACT NOTES		١G	
1	NOTES				
2	ELEVATION AND GLAZING DETAIL	DRAWN:	DWG NO.		REV
3	APPROVED CONFIGURATIONS	A.R.	(08-03342	А
4 - 5	ANCHORING LAYOUTS	SCALE NTS DATE	- 10/29/18	SHEET 1 OF 1	4
6 -12	INSTALLATION DETAILS	L. ROBERTO LOMAS P.E. 1432 WOODFORD RD LEWISVILLE, NC 27023 434-688-0609 rllomas@lrlomaspe.com			
13 - 14	COMPONENTS				

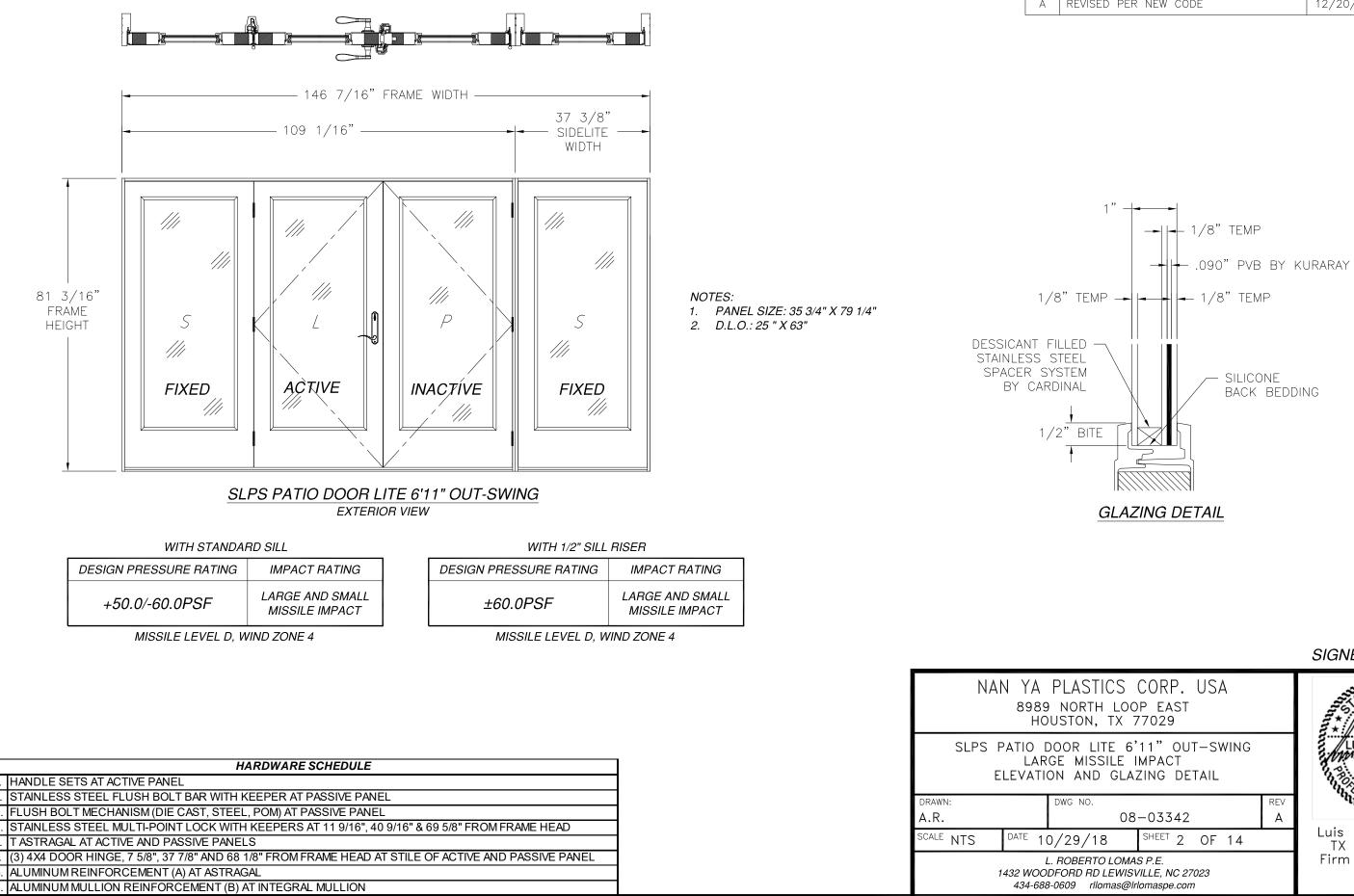
		/
REVISIONS		
DESCRIPTION	DATE	APPROVED
D PER NEW CODE	12/20/2021	R.L.

SIGNED: 12/20/2021



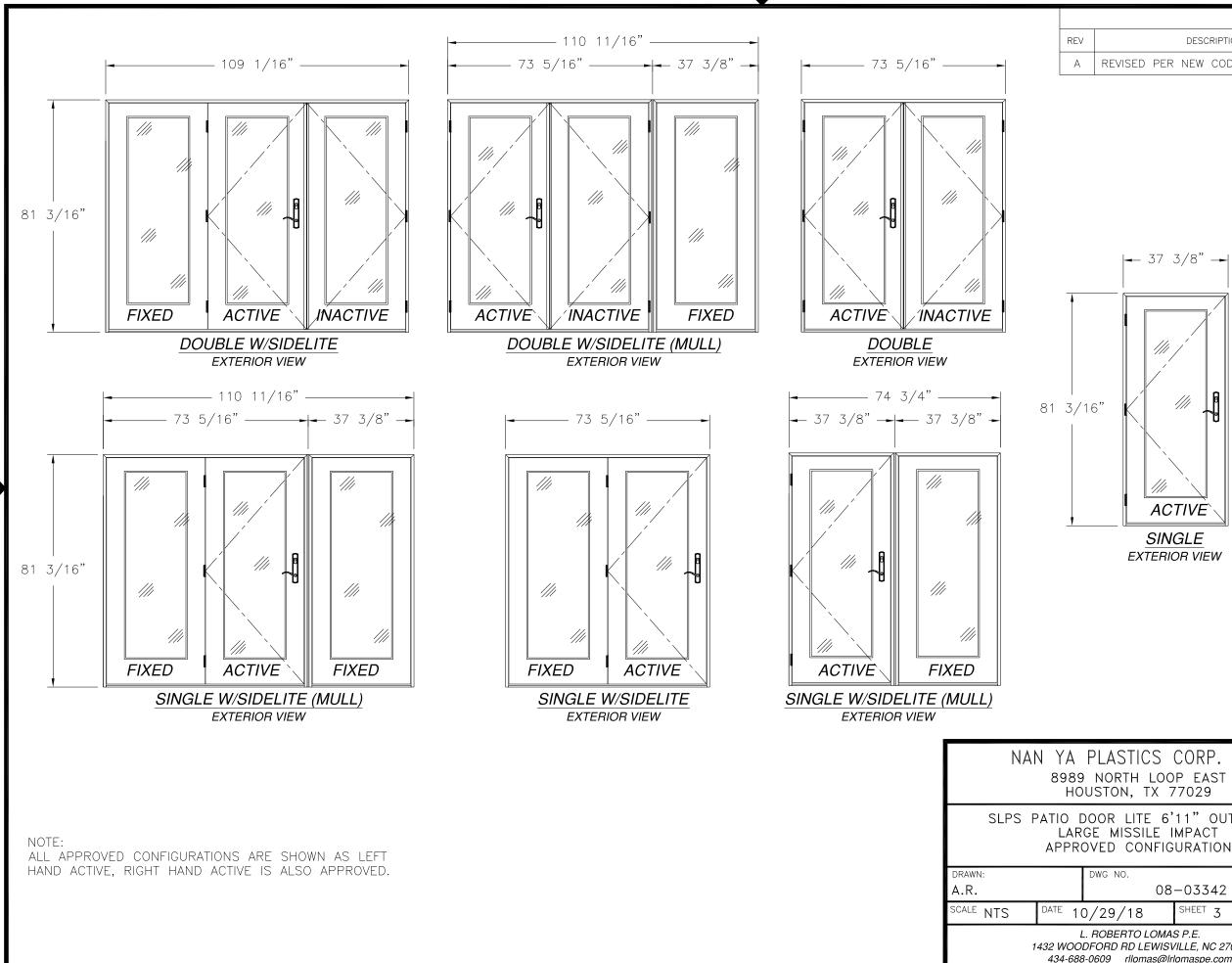
TX No.: 101889 Firm No: F-23130





REVISIONS		
DESCRIPTION	DATE	APPROVED
D PER NEW CODE	12/20/2021	R.L.

		SIGNED: 12/20/2021
CS CORP. USA loop east tx 77029	OF TELES	
E 6'11" OUT-SWING ILE IMPACT GLAZING DETAIL		
08-03342	rev A	" AND STONAL EN STO
SHEET 2 OF 14		Luis R. Lomas P.E. TX No.: 101889
LOMAS P.E. .EWISVILLE, NC 27023 mas@Irlomaspe.com		Firm No: F-23130



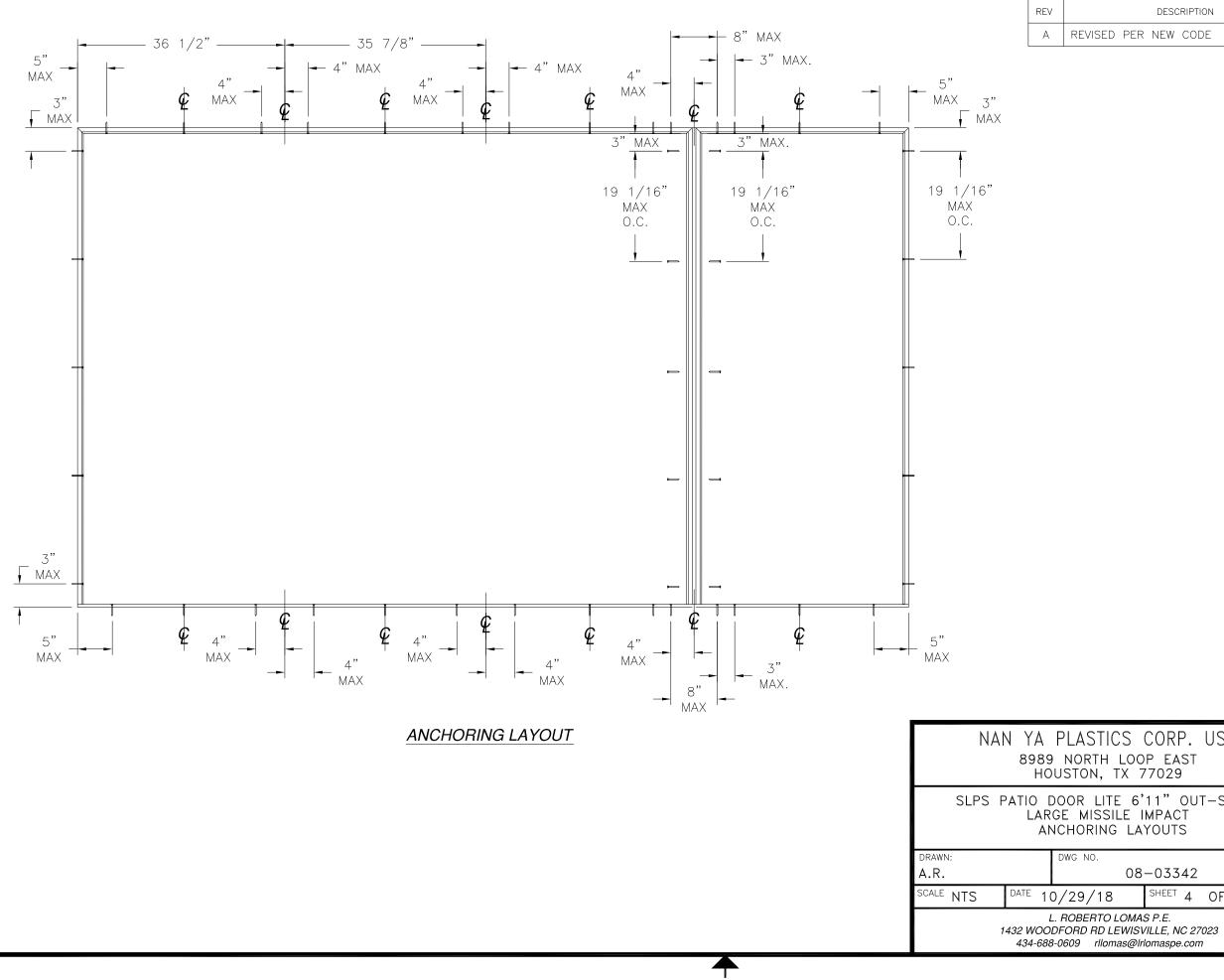
-

REVISIONS		
DESCRIPTION	DATE	APPROVED
) PER NEW CODE	12/20/2021	R.L.
	, ,	

TERIOR VI	EW
-----------	----

		SIGNED: 12/20/2021
CS CORP. USA loop east tx 77029		OF TELSON
TE 6'11" OUT-SWING ILE IMPACT ONFIGURATIONS		LUIS & LOWAS 101889
08-03342 A		AND STONAL ENGLAND
B SHEET 3 OF 14		Luis R. Lomas P.E. TX No.: 101889
LOMAS P.E. LEWISVILLE, NC 27023 mas@lrlomaspe.com		Firm No: F-23130

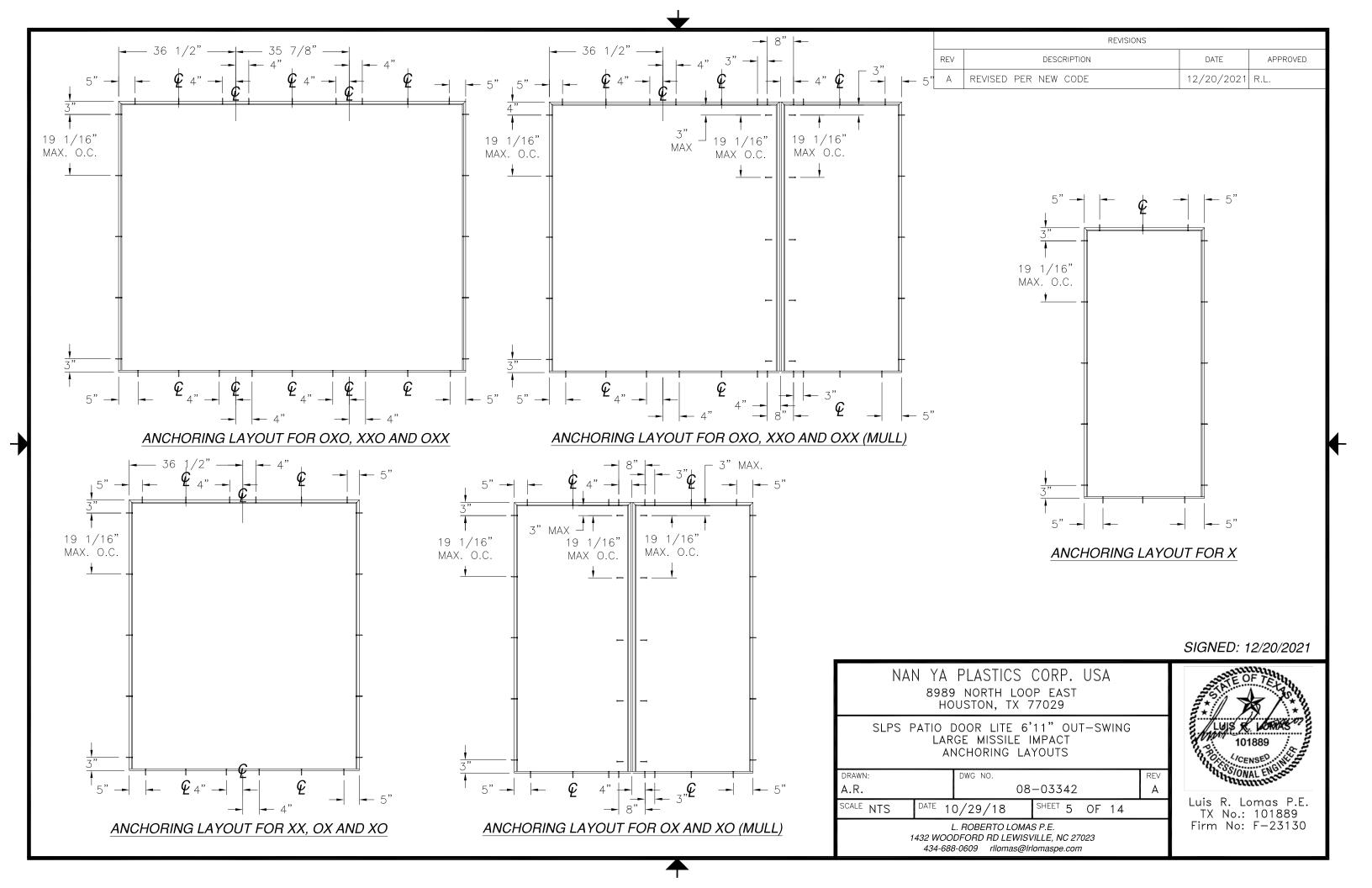
SIGNED: 12/20/2021

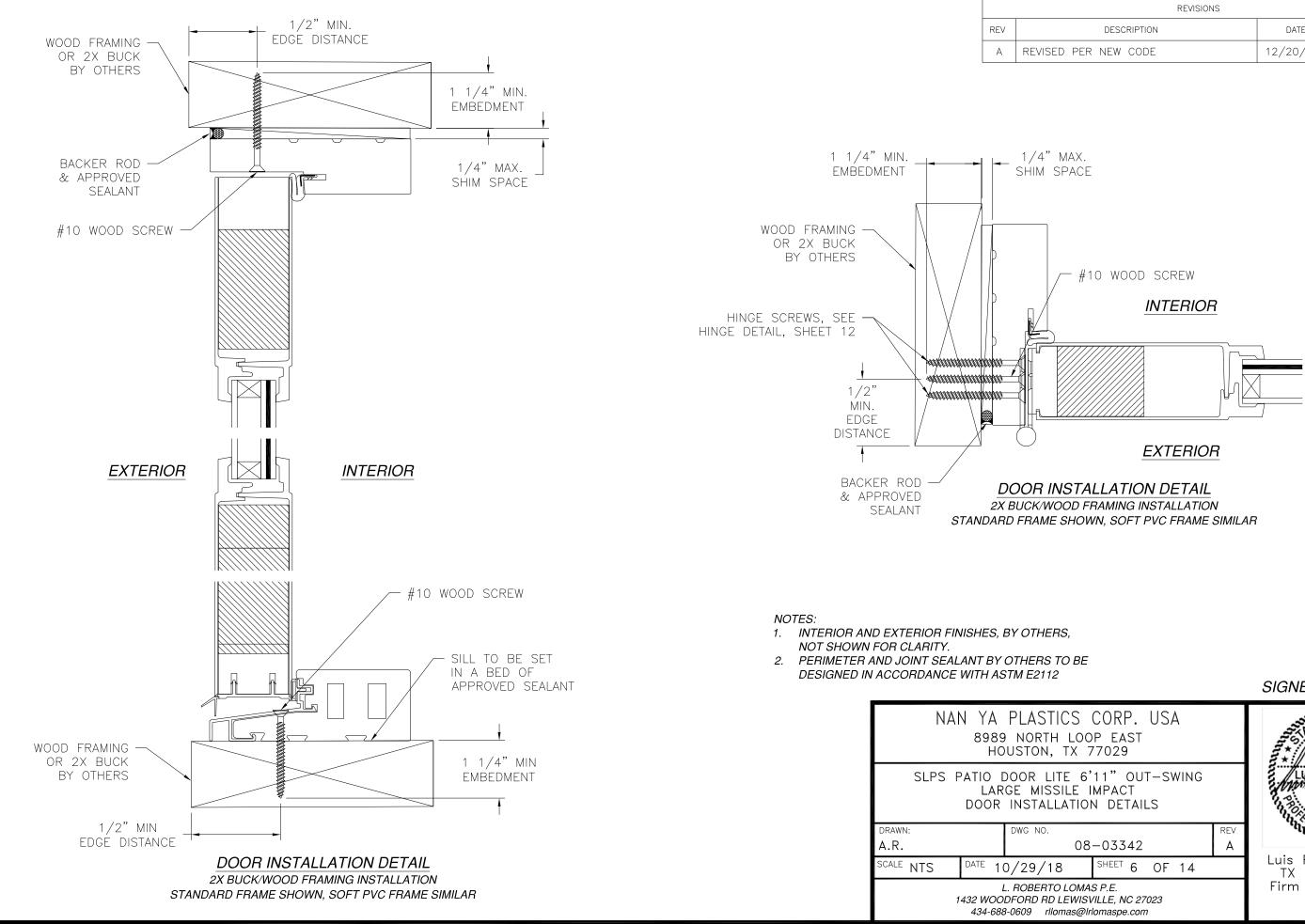


-)

	REVISIO	NS			1
	DESCRIPTION		DATE	APPROVED	
D PER	NEW CODE		12/20/2021	R.L.	
			SIGNED: 1	2/20/2021	
20			-1111	mu.	1
LOC TX 7 TE 6 ³ SILE	CORP. USA P EAST 77029 11" OUT-SWING MPACT YOUTS		0.0		
08	-03342	rev A	-(1,2,3/0N	ALENDOC	
3	SHEET 4 OF 14		Luis R. Lo 		

Luis R. Lomas P.E. TX No.: 101889 Firm No: F-23130

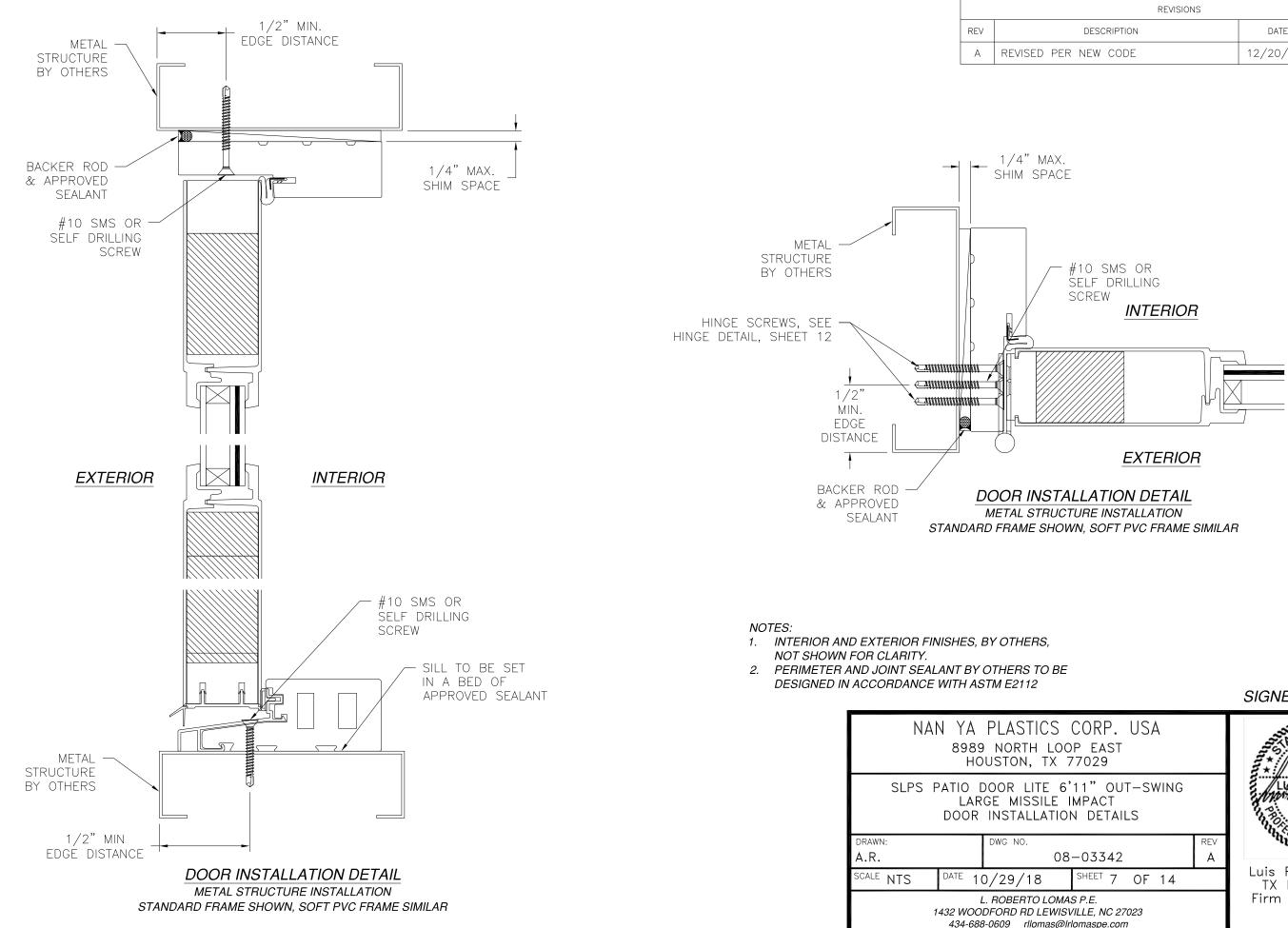




REVISIONS		
DESCRIPTION	DATE	APPROVED
D PER NEW CODE	12/20/2021	R.L.

		SIGNED: 12/20/2021
CS CORP. USA loop east tx 77029	OF TELEVISION	
E 6'11" OUT-SWING ILE IMPACT ATION DETAILS		LUIS K LOWINS 101889
08-03342 A		CONNAL ENCOURSE
SHEET 6 OF 14		Luis R. Lomas P.E. TX No.: 101889
LOMAS P.E. .EWISVILLE, NC 27023 nas@Irlomaspe.com		Firm No: F-23130

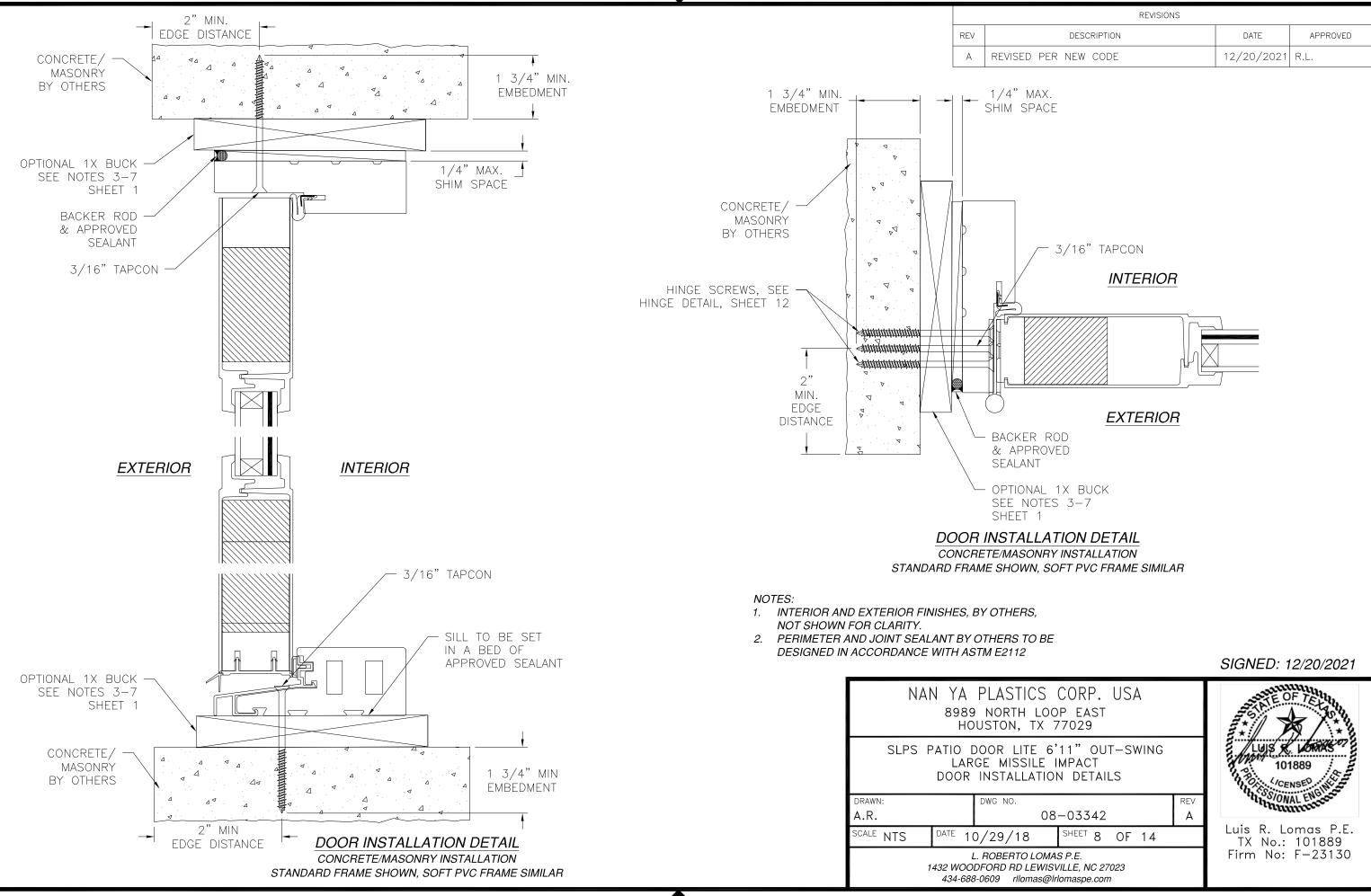
SIGNED: 12/20/2021



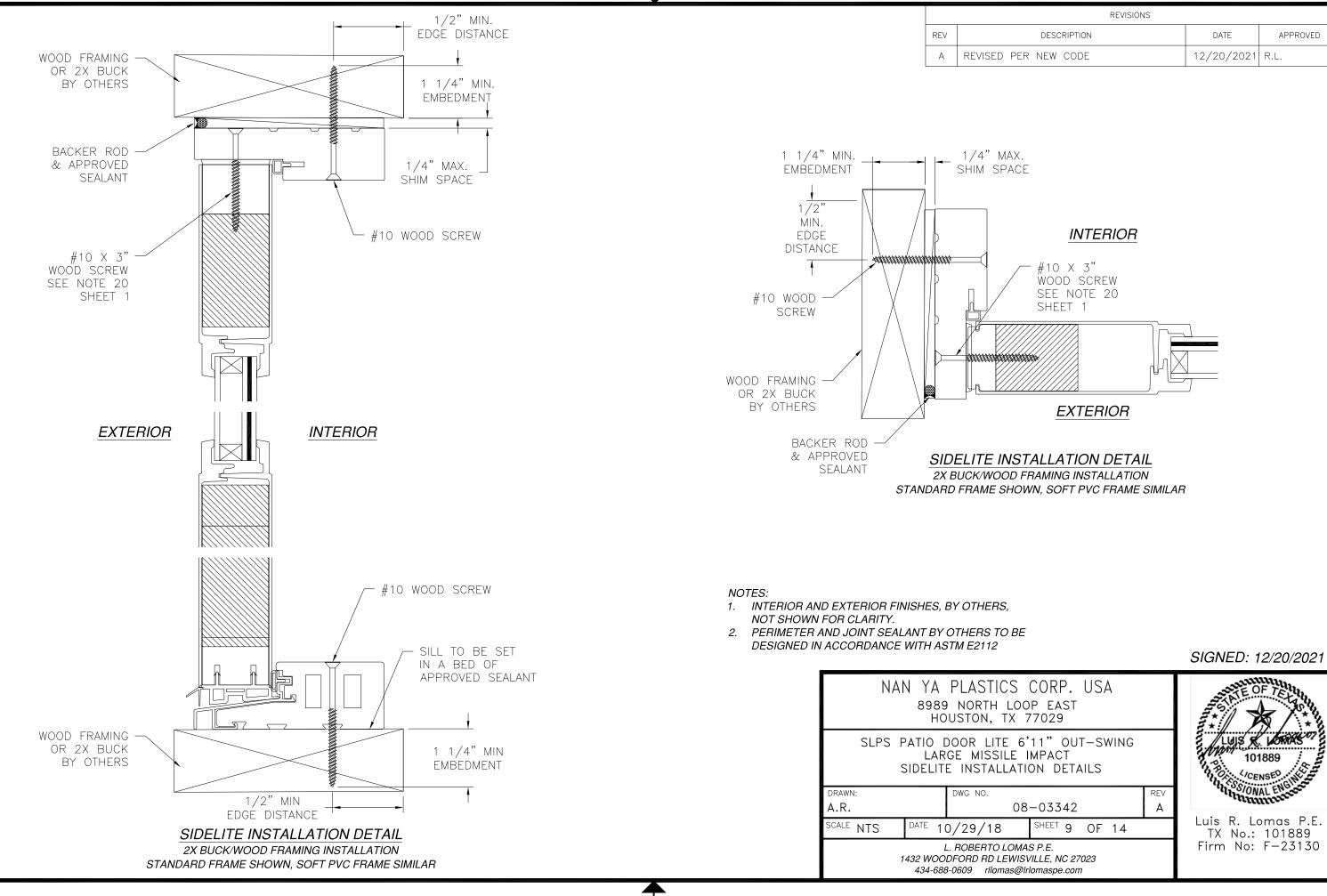
REVISIONS		
DESCRIPTION	DATE	APPROVED
D PER NEW CODE	12/20/2021	R.L.

		SIGNED: 12/20/2021
CS CORP. USA loop east tx 77029	OF TELSON	
E 6'11" OUT-SWING ILE IMPACT ATION DETAILS	LUIS C. LOWAS	
08–03342 A		ANNING CONAL ENGLAND
SHEET 7 OF 14	1	Luis R. Lomas P.E. TX No.: 101889
LOMAS P.E. .EWISVILLE, NC 27023 nas@Irlomaspe.com		Firm No: F-23130

SIGNED: 12/20/2021

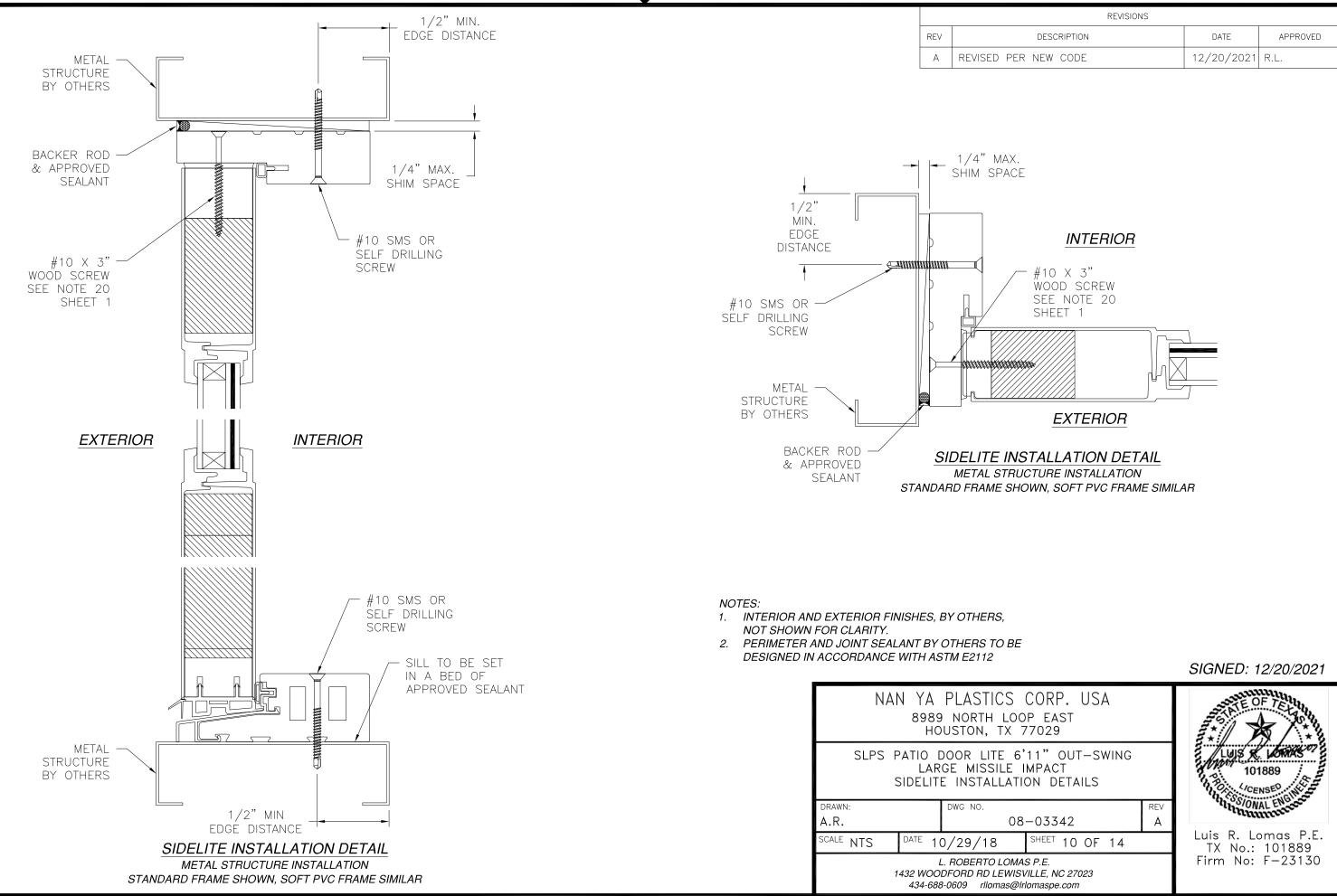


REVISIONS		
DESCRIPTION	DATE	APPROVED
D PER NEW CODE	12/20/2021	R.L.

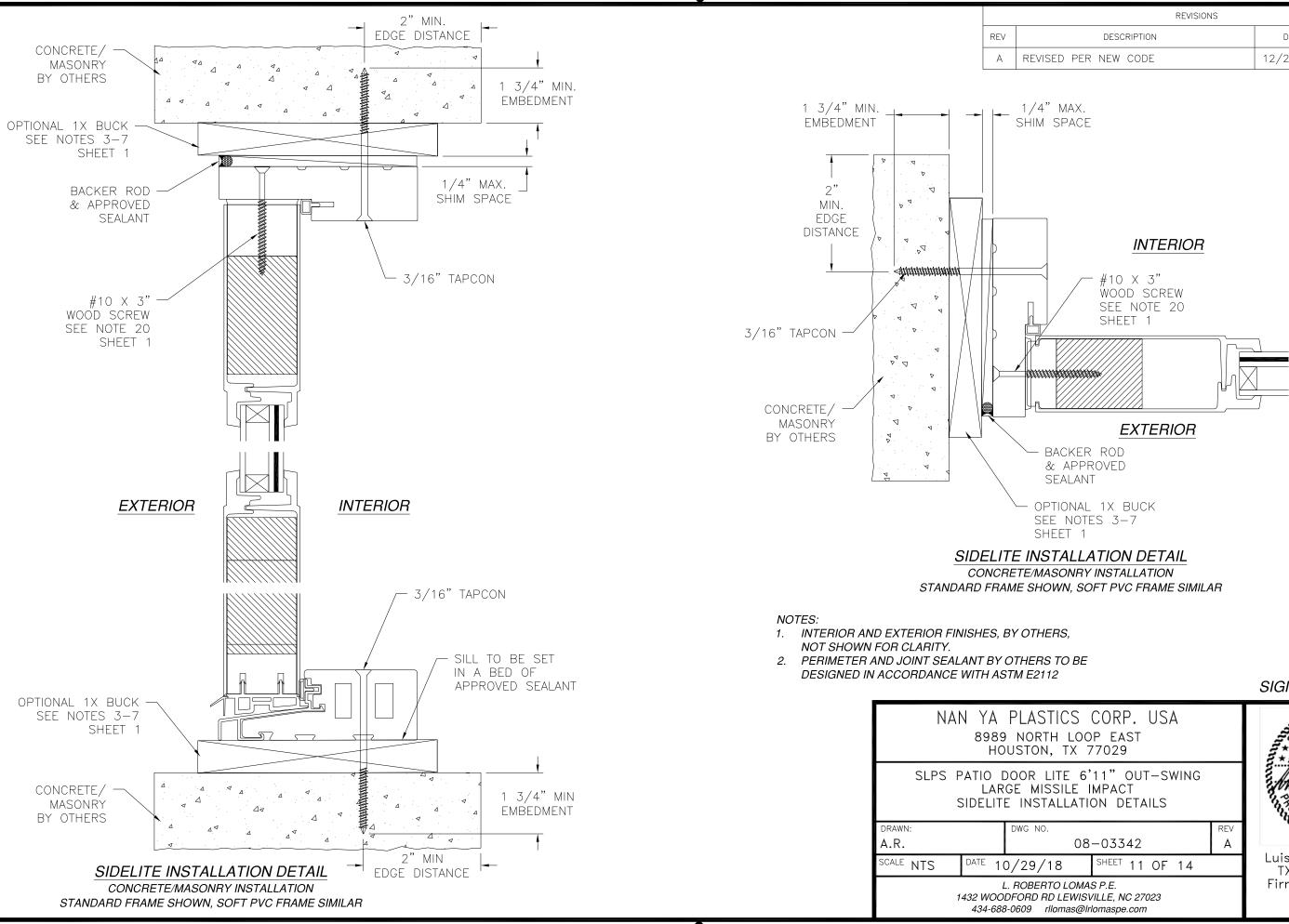


REVISIONS		
DESCRIPTION	DATE	APPROVED
D PER NEW CODE	12/20/2021	R.L.

		SIGNED: 12/20/2021
CS CORP. USA loop east tx 77029		OF THE OF THE STATE
E 6'11" OUT-SWING ILE IMPACT LATION DETAILS		LUIS C. LOWAS
08-03342	REV A	With the second
SHEET 9 OF 14	•	Luis R. Lomas P.E. TX No.: 101889
LOMAS P.E. EWISVILLE, NC 27023 nas@Irlomaspe.com		Firm No: F-23130

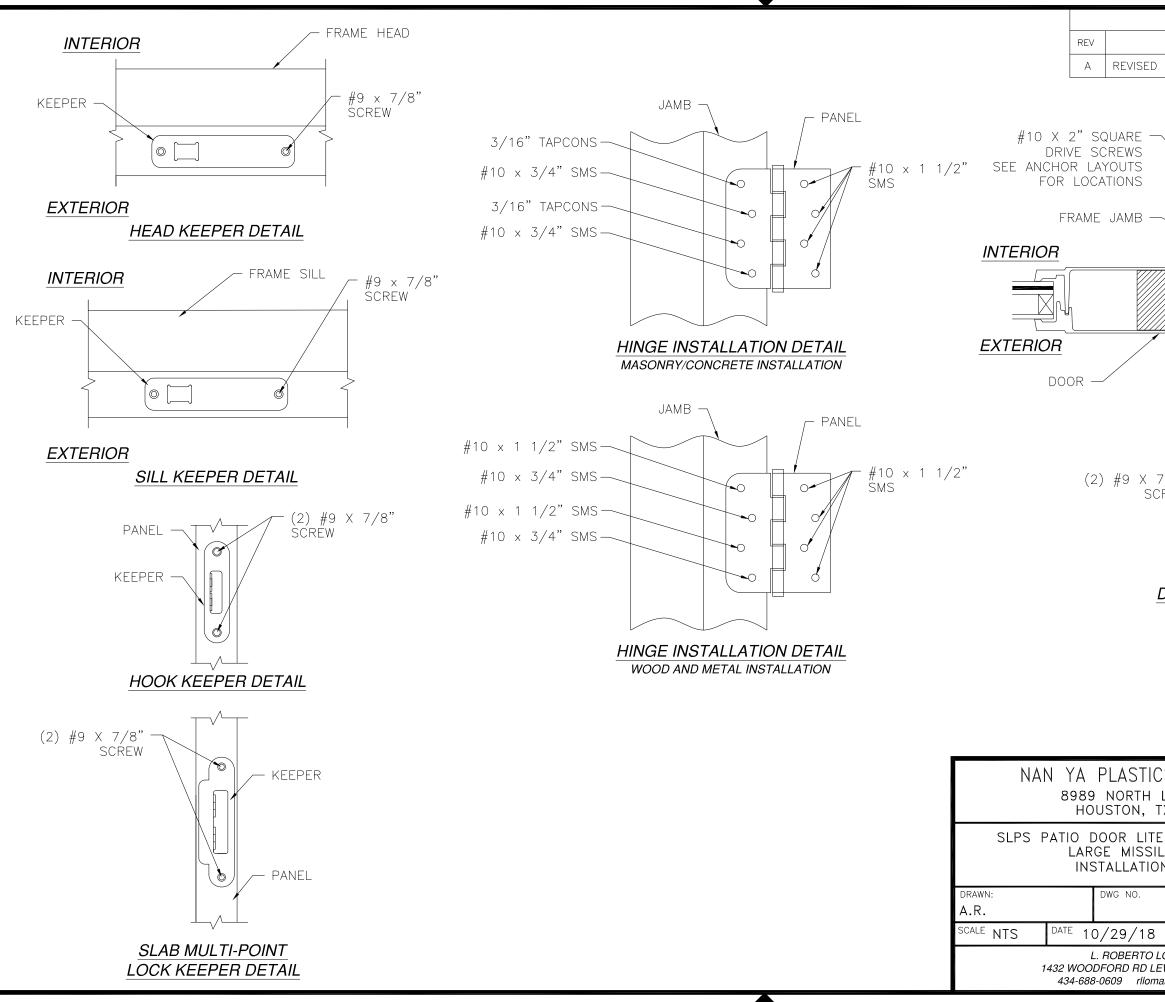


REVISIONS		
DESCRIPTION	DATE	APPROVED
D PER NEW CODE	12/20/2021	R.L.



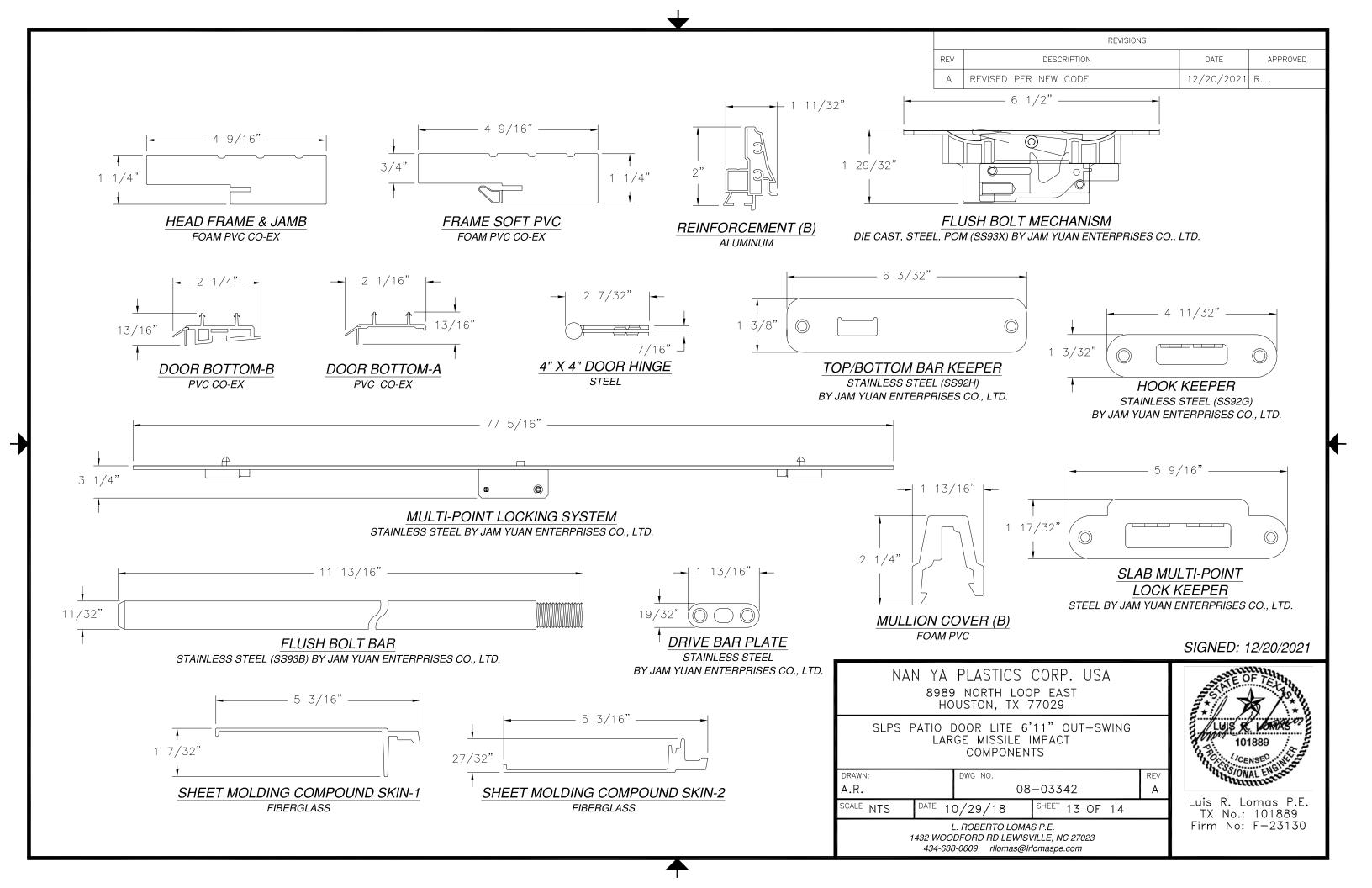
REVISIONS		
DESCRIPTION	DATE	APPROVED
D PER NEW CODE	12/20/2021	R.L.

	SIGNED: 12/20/2021
CS CORP. USA loop east tx 77029	THE OF TELES
E 6'11" OUT-SWING LE IMPACT LATION DETAILS	LUIS & LOWAS 101889
08-03342	V CINNIL ENGRA
SHEET 11 OF 14	Luis R. Lomas P.E. TX No.: 101889
LOMAS P.E. EWISVILLE, NC 27023 nas@Irlomaspe.com	Firm No: F-23130

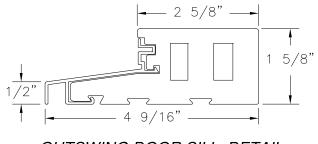


-)

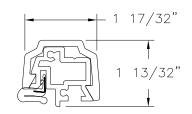
REVISIONS	r	
DESCRIPTION	DATE	APPROVED
PER NEW CODE	12/20/2021	R.L.
MULLION DETAIL DOOR ANCHORS SCREWS	- #10 X 2" SC DRIVE SCREW SEE ANCHOR FOR LOCATION	S LAYOUTS
DOOR ANCHORS SCREWS NOT SHOWN FOR CLARITY		
7/8" CREW	RAME R PLATE <u>IL</u>	
7/8" CREW	R PLATE	2/20/2021
7/8" CREW DRIVE BAR PLATE DETA BAR DRIVE BAR PLATE DETA CS CORP. USA LOOP EAST TX 77029 E 6'11" OUT-SWING LE IMPACT	SIGNED: 1	2/20/2021
7/8" CREW DRIVE BAR PLATE DETA BAR DRIVE BAR PLATE DETA CS CORP. USA LOOP EAST TX 77029 E 6'11" OUT-SWING LE IMPACT NN DETAILS	SIGNED: 1	
7/8" CREW DRIVE BAR PLATE DETA BAR DRIVE BAR PLATE DETA BAR DRIVE BAR PLATE DETA BAR BAR BAR BAR BAR BAR BAR BA	SIGNED: 1	KONNES OF
7/8" DRIVE BAR PLATE DETA DRIVE BAR PLATE DETA DRIVE BAR PLATE DETA DRIVE BAR PLATE DETA BAR DRIVE BAR PLATE DETA BAR BAR BAR BAR BAR BAR BAR BA	SIGNED: 1	Notice P.E. 101889



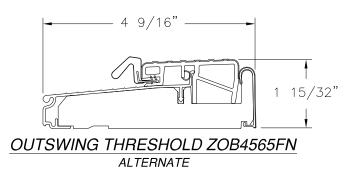
REV A REVISED



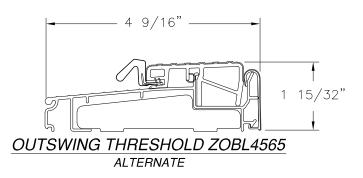
OUTSWING DOOR SILL DETAIL



T-ASTRAGAL RIGID PVC



-



 \frown

NA	N YA	PLASTIC
) NORTH)USTON, ⁻
SLPS		DOOR LITE GE MISSI COMPO
DRAWN:		DWG NO.
A.R.		
^{SCALE} NTS	DATE 1	0/29/18
	1432 WOO	L. ROBERTO I DFORD RD LI 8-0609 rllom

			REVISIC	NS		
		DESC	CRIPTION		DATE	APPROVED
D	PER	NEW	CODE		12/20/2021	R.L.
					SIGNED: 1	2/20/2021
(<u>)</u> S (COR	P. USA		211111	Munu.
					ATE .	1
T	LOOI IX 7	7029	9		<i>≣</i> *∥ >	× / * *
TE	E 6'	11"	OUT-SWING		LUIS K	LOWAS "?
511 71	LE IN Nent	MPAC 'S	CT		0.0.	1889
		5			Con LICE	NSED

08-03342

SHEET 14 OF 14

REV

А

LOMAS P.E. .EWISVILLE, NC 27023 nas@lrlomaspe.com

