	REVISIONS								
REV	DESCRIPTION	DATE	APPROVED						
А	REVISED PER NEW CODE	10/25/2021	R.L.						

## NOTES

- 1. THE PRODUCT SHOWN HEREIN IS DESIGNED AND MANUFACTURED TO COMPLY WITH REQUIREMENTS OF THE 2018 IBC AND 2018 IRC.
- 2. WOOD FRAMING AND MASONRY OPENING TO BE DESIGNED AND ANCHORED TO PROPERLY TRANSFER ALL LOADS TO STRUCTURE. FRAMING AND MASONRY OPENING IS THE RESPONSIBILITY OF THE ARCHITECT OR ENGINEER OF RECORD.
- 3. 1X BUCK OVER MASONRY/CONCRETE IS OPTIONAL.
- 4. WHERE SHIM OR BUCK THICKNESS IS LESS THAN 1-1/2" UNITS MUST BE ANCHORED THROUGH THE FRAME IN ACCORDANCE WITH MANUFACTURER'S PUBLISHED INSTALLATION INSTRUCTIONS. ANCHORS SHALL BE SECURELY FASTENED DIRECTLY INTO MASONRY, CONCRETE OR OTHER STRUCTURAL SUBSTRATE MATERIAL.
- 5. WHERE WOOD BUCK THICKNESS IS 1-1/2" OR GREATER, BUCK SHALL BE SECURELY FASTENED TO MASONRY, CONCRETE OR OTHER STRUCTURAL SUBSTRATE. UNITS MAY BE ANCHORED THROUGH FRAME TO SECURED WOOD BUCK IN ACCORDANCE WITH MANUFACTURER'S PUBLISHED INSTALLATION INSTRUCTIONS.
- 6. WHERE 1X BUCK IS NOT USED DISSIMILAR MATERIALS MUST BE SEPARATED WITH APPROVED COATING OR MEMBRANE. SELECTION OF COATING OR MEMBRANE IS THE RESPONSIBILITY OF THE ARCHITECT OR ENGINEER OF RECORD.
- 7. BUCKS SHALL EXTEND BEYOND UNIT FRAME INTERIOR FACE SO THAT FULL FRAME SUPPORT IS PROVIDED.
- 8. SHIM AS REQUIRED AT EACH ANCHOR LOCATION WITH LOAD BEARING SHIM. SHIM WHERE SPACE OF 1/16" OR GREATER OCCURS. MAXIMUM ALLOWABLE SHIM STACK TO BE 1/4".
- 9. SHIMS SHALL BE LOCATED, APPLIED AND MADE FROM MATERIALS AND THICKNESS CAPABLE OF SUSTAINING APPLICABLE LOADS.
- 10. WIND LOAD DURATION FACTOR Cd=1.6 WAS USED FOR WOOD ANCHOR CALCULATIONS.
- 11. FRAME MATERIAL: EXTRUDED RIGID PVC.
- 12. UNITS MUST BE GLAZED PER ASTM E1300.
- 13. APPROVED IMPACT PROTECTIVE SYSTEM <u>IS REQUIRED</u> FOR THIS PRODUCT IN WIND BORNE DEBRIS REGIONS.
- 14. FOR ANCHORING THROUGH FRAME INTO WOOD FRAMING OR 2X BUCK USE #8 WOOD SCREWS WITH SUFFICIENT LENGTH TO ACHIEVE A 1 1/4" MINIMUM EMBEDMENT INTO SUBSTRATE. LOCATE ANCHORS AS SHOWN IN ELEVATIONS AND INSTALLATION DETAILS.

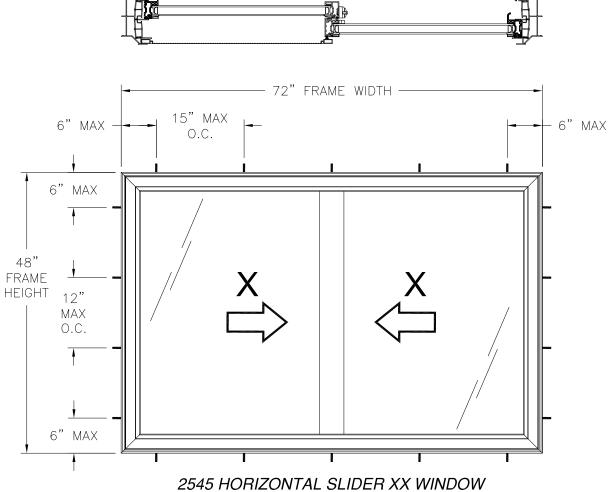
- 15. FOR ANCHORING THROUGH FRAME INTO MASONRY/CONCRETE USE 3/16" TAPCONS WITH SUFFICIENT LENGTH TO ACHIEVE A 1 1/4" MINIMUM EMBEDMENT INTO SUBSTRATE WITH 2" MINIMUM EDGE DISTANCE. LOCATE ANCHORS AS SHOWN IN ELEVATIONS AND INSTALLATION DETAILS.
- 16. FOR ANCHORING THROUGH FRAME INTO METAL STRUCTURE USE #8 SMS OR SELF DRILLING SCREWS WITH SUFFICIENT LENGTH TO ACHIEVE 3 THREADS MINIMUM BEYOND STRUCTURE INTERIOR WALL. LOCATE ANCHORS AS SHOWN IN ELEVATIONS AND INSTALLATION DETAILS.
- 17. ALL FASTENERS TO BE CORROSION RESISTANT.
- 18. INSTALLATION ANCHORS SHALL BE INSTALLED IN ACCORDANCE WITH ANCHOR MANUFACTURER'S INSTALLATION INSTRUCTIONS AND ANCHORS SHALL NOT BE USED IN SUBSTRATES WITH STRENGTHS LESS THAN THE MINIMUM STRENGTH SPECIFIED BELOW:
  - A. WOOD: MINIMUM SPECIFIC GRAVITY OF G=0.42
  - B. CONCRETE: MINIMUM COMPRESSIVE STRENGTH OF 2,000 PSI.
  - C. MASONRY: HOLLOW/FILLED BLOCK PER ASTM C90 WITH Fm=2,000PSI MINIMUM.
  - D. METAL STRUCTURE: STEEL 18GA (.048") FY=33KSI/FU=52KSI OR ALUMINUM 6063-T5 FU=30KSI 1/8" THICK MINIMUM

SIGNED: 10/25/2021

Luis R. Lomas P.E. TX No.: 101889

		WINDOW MART 5760 albert pike royal, ar 71968					
	TABLE OF CONTENTS	SERIES 2545 VINYL HORIZONTAL SLIDER WINDOW 72" X 48" NON-IMPACT NOTES					
SHEET NO.	DESCRIPTION	DRAWN: DWG NO.				REV	
1	NOTES	A.R.			8-03467	Α	
2	ELEVATION	SCALE NTS	DATE 07/10/19 SHEET 1 OF 5		SHEET 1 OF 5		
3 – 4	INSTALLATION DETAILS	L. ROBERTO LOMAS P.E. 1432 WOODFORD RD LEWISVILLE, NC 27023 434-688-0609 rllomas@lrlomaspe.com					
5	COMPONENTS						

REVISIONS DESCRIPTION APPROVED REV REVISED PER NEW CODE 10/25/2021 R.L.



EXTERIOR VIEW FRAME INSTALLATION

DESIGN PRESSURE RATING	IMPACT RATING
±25.0PSF	NONE

72" X 48" UNIT SHOWN. OTHER SIZES APPROVED AS LONG AS FRAME AREA DOES NOT EXCEED 24.0 FT<sup>2</sup>

## NOTES:

- 1. SASH SIZE: 34 3/4" X 44 1/8"
- 2. D.L.O. SIZE: 32 5/16" X 41 5/8"

				HA	R	DWA	RE	SCH	IEL	DULE
	$\cap \cap V$	$\Lambda T I$	OCK	CTII		ONE	10	1 /2"	INI	EDO

A 2 (4) METAL CAM LOCK AT LOCK STILE, ONE 10 1/2" IN FROM EACH END

B. 2 (4) METAL KEEPER AT EXTERIOR MEETING STILE, ONE 10 1/2" IN FROM EACH END (4) PLASTIC ROLLER ASSEMBLY WITH BRASS ROLLER AT BOTTOM RAILS, ONE AT EACH END

## WINDOW MART 5760 ALBERT PIKE ROYAL, AR 71968

SERIES 2545 VINYL HORIZONTAL SLIDER WINDOW 72" X 48" NON-IMPACT ELEVATION

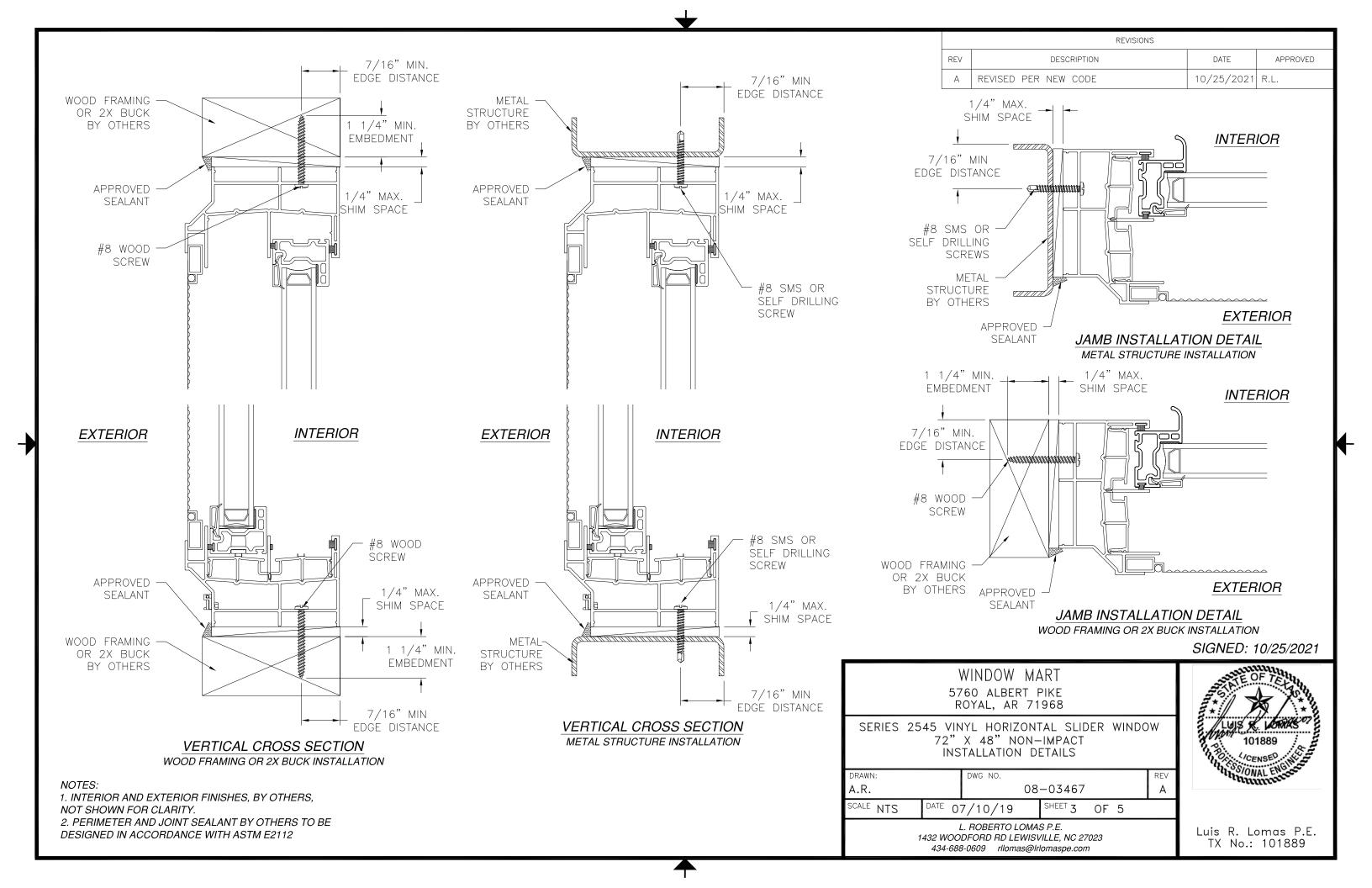
DRAWN: DWG NO. A.R. 08-03467 Α SCALE NTS SHEET 2 OF 5 DATE 07/10/19

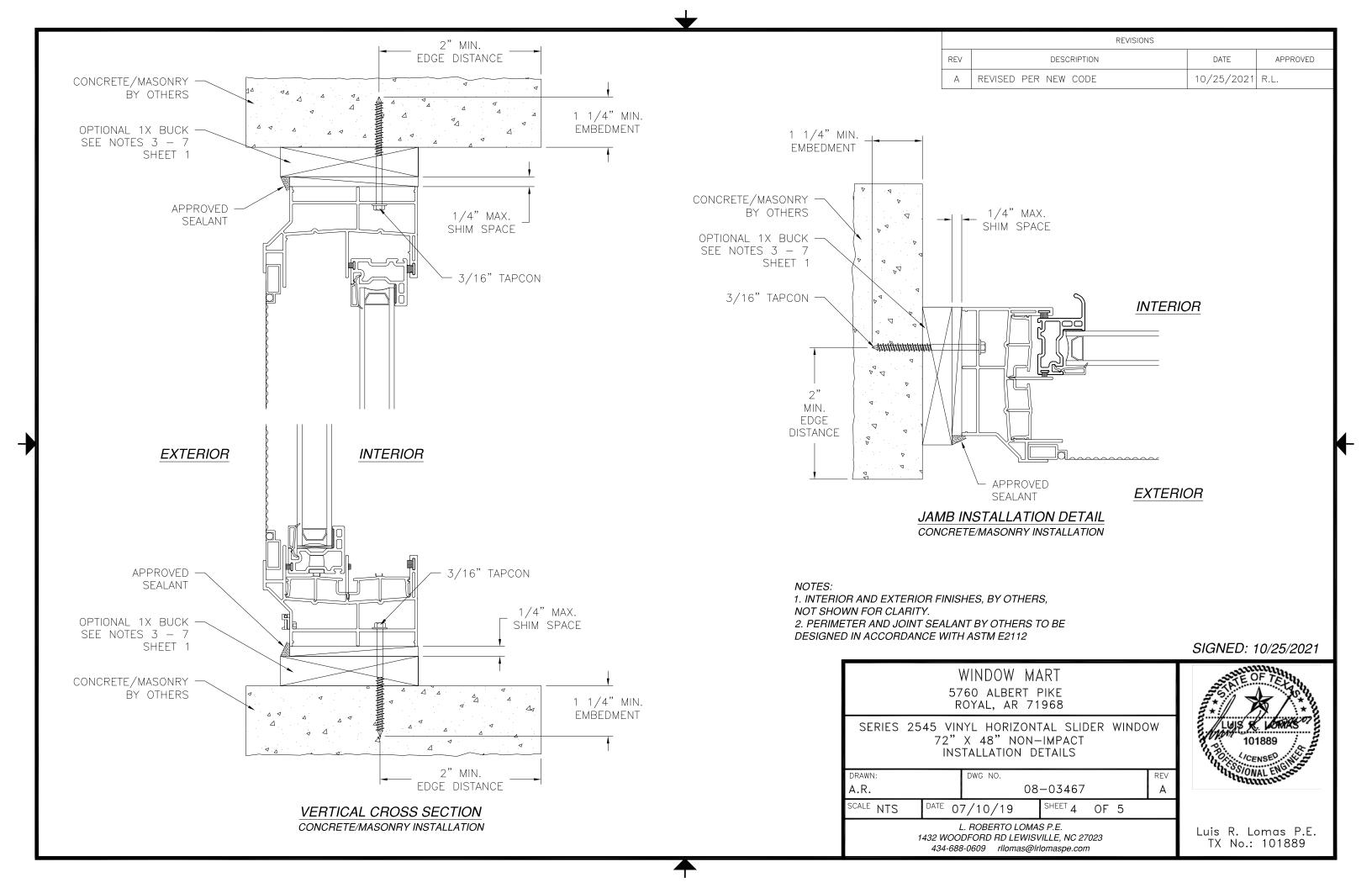
> L. ROBERTO LOMAS P.E. 1432 WOODFORD RD LEWISVILLE, NC 27023 434-688-0609 rllomas@lrlomaspe.com

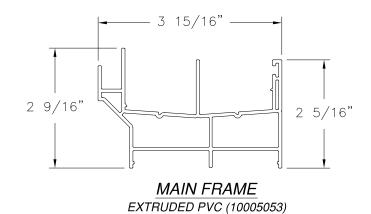


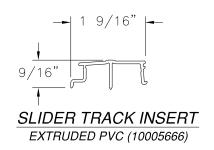
SIGNED: 10/25/2021

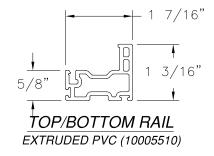
Luis R. Lomas P.E. TX No.: 101889

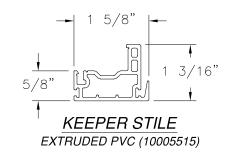


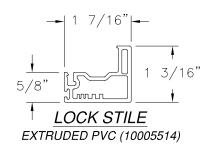


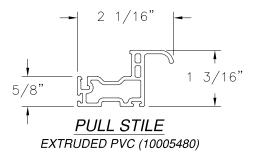


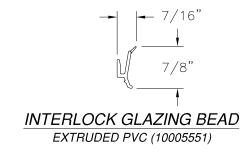














REVISIONS							
REV	DESCRIPTION	DATE	APPROVED				
Α	REVISED PER NEW CODE	10/25/2021	R.L.				

SIGNED: 10/25/2021

	WINDOW MART 5760 ALBERT PIKE ROYAL, AR 71968						
SERIES 25	SERIES 2545 VINYL HORIZONTAL SLIDER WINDOW 72" X 48" NON-IMPACT COMPONENTS						
DRAWN:		DWG NO.			REV		
A.R.		08	03467		А		
SCALE NTS	DATE 0	7/10/19	SHEET 5	OF 5	5		
	L. ROBERTO LOMAS P.E. 1432 WOODFORD RD LEWISVILLE, NC 27023 434-688-0609 rllomas@lrlomaspe.com						



Luis R. Lomas P.E. TX No.: 101889